







EMAAR BEACHFRONT

Ultra-modern living at a leisurely pace

Located in the new vibrant Dubai Harbour, EMAAR

Beachfront is an exclusive coastal community

comprising 27 exceptional towers. Unlike

anywhere else in Dubai, residents will have 750

metres of pristine white-sand beach on either

side of their home.





THE LOCATION

An island with a central Dubai address

Nestled between Jumeirah Beach Residence
(JBR) and Palm Jumeirah, Emaar Beachfront is
an island destination with an accessible, wellconnected location.

Dubai Marina, the Palm and JBR will all be accessible within minutes, while the main areas of the city like Downtown Dubai and Dubai International Airport will be only a joyride away.

ADDRESS WILL



BEACH VISTA AT EMAAR BEACHFRONT

The next level of refined beachfront living

The first estate to be launched at EMAAR

Beachfront is Beach Vista — a state-of-the-art

apartment building comprising two stately towers

connected by a podium level with a swimming pool.

SEA POINT LIVING AT ITS FINEST

Beach Vista will offer 1, 2, 3, and 4-bedroom apartments all of which will embody refined, understated luxury. Apartments in Beach Vista will feature views of the crystal-blue waters of the Arabian Gulf.















TAKE A PLUNCE IN THE AQUATIC WONDERLAND

Dip your toes in the sea or relax in the Beach Vista swimming pool with wondrous views. With close proximity to other leisure and sports facilities at EMAAR Beachfront, Beach Vista residents will be truly spoilt for choice.





A WORLD OF ENTERTAINMENT AT YOUR DOORSTEP

Step outside your home and stumble upon a wide array of resort-style amenities, recreational facilities, stylish restaurants, and trendy cafes.

BEACH VISTA

TOWERI

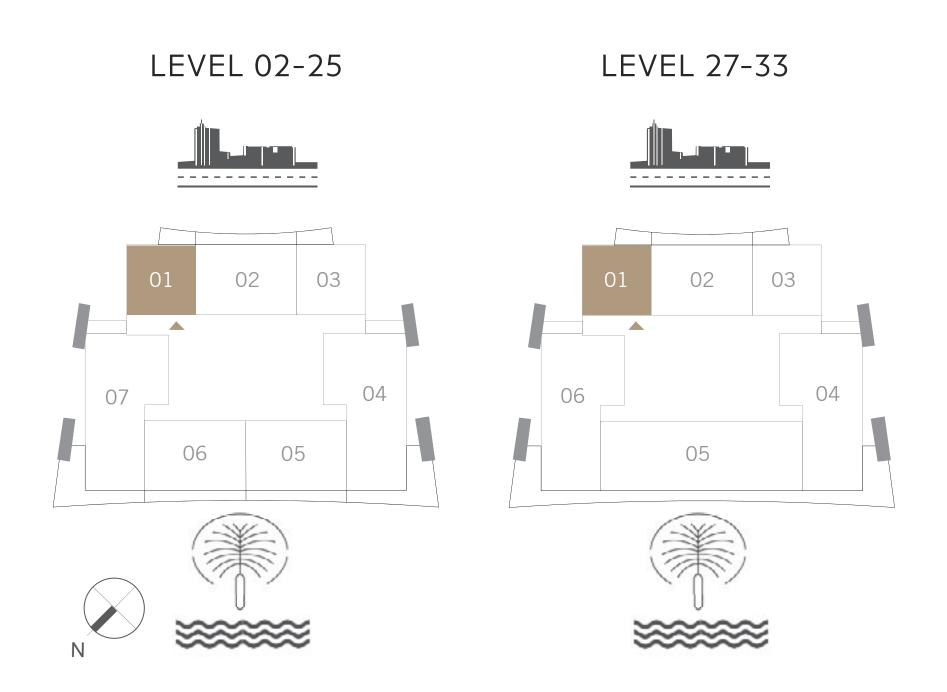
FLOOR PLAN



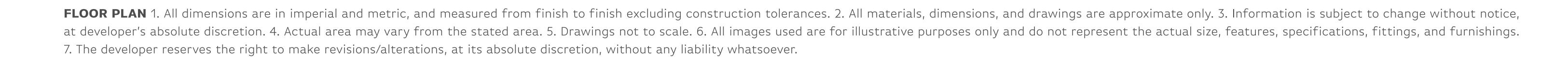
IBEDROOM

UNIT 01 | LEVEL 02-25 & 27-33

SUITE AREA	666.18 SQ.FT.	61.89 SQ.M.
BALCONY AREA	79.01 SQ.FT.	7.34 SQ.M.
TOTAL AREA	745.19 SQ.FT.	69.23 SQ.M.







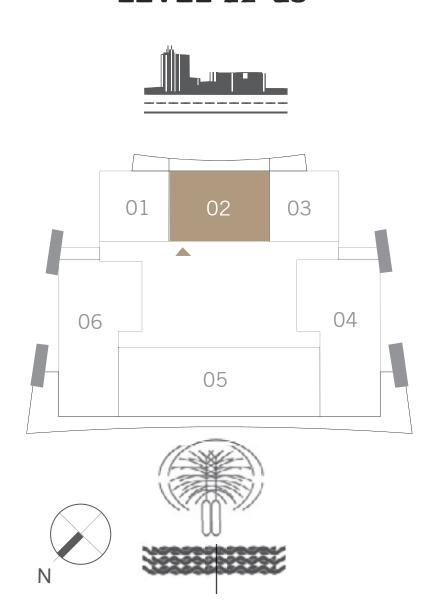




2 BEDROOM

UNIT 02 | LEVEL 02-25 & 27-33

SUITE AREA	1015.79 SQ.FT.	94.37 SQ.M.
BALCONY AREA	171.15 SQ.FT.	15.90 SQ.M.
TOTAL AREA	1186.94 SQ.FT.	110.27 SQ.M.









IBEDROOM

UNIT 03 | LEVEL 02-25 & 27-33

SUITE AREA	666.18 SQ.FT.	61.89 SQ.M.
BALCONY AREA	79.01 SQ.FT.	7.34 SQ.M.
TOTAL AREA	745.19 SQ.FT.	69.23 SQ.M.





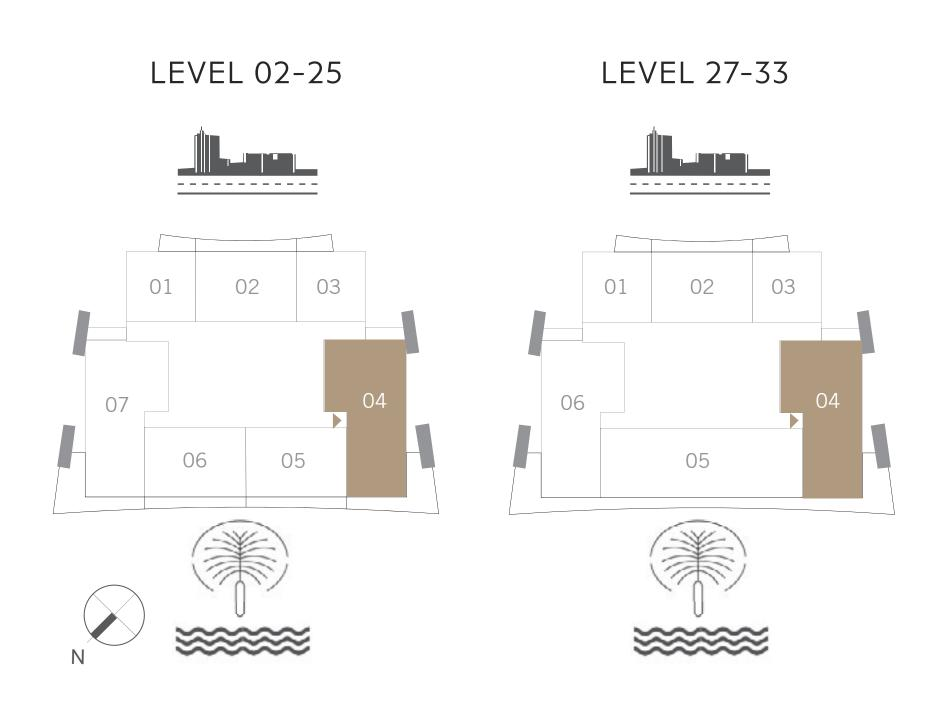




3 BEDROOM

UNIT 04 | LEVEL 02-25 & 27-33

SUITE AREA	1636.87 SQ.FT.	152.07 SQ.M.
BALCONY AREA	451.55 SQ.FT.	41.95 SQ.M.
TOTAL AREA	2088.42 SQ.FT.	194.02 SQ.M.





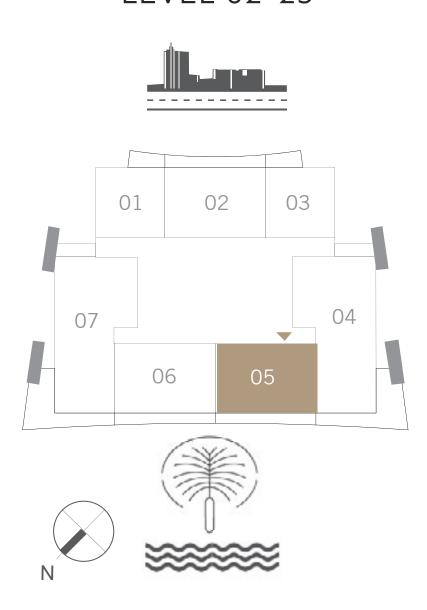




2 BEDROOM

UNIT 05 | LEVEL 02-25

 SUITE AREA	1015.68 SQ.FT.	94.36 SQ.M.
BALCONY AREA	162.97 SQ.FT.	15.14 SQ.M.
TOTAL AREA	1178.65 SQ.FT.	109.50 SQ.M.





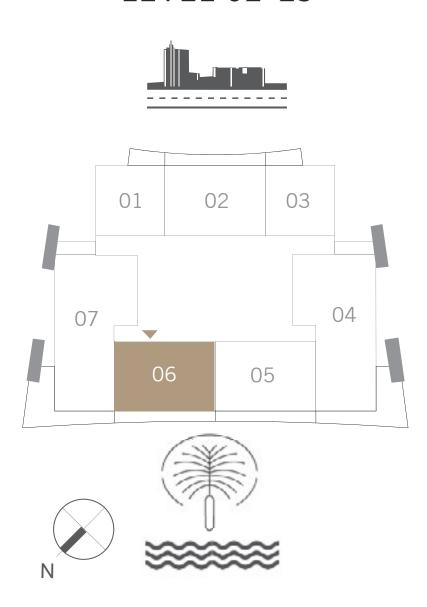


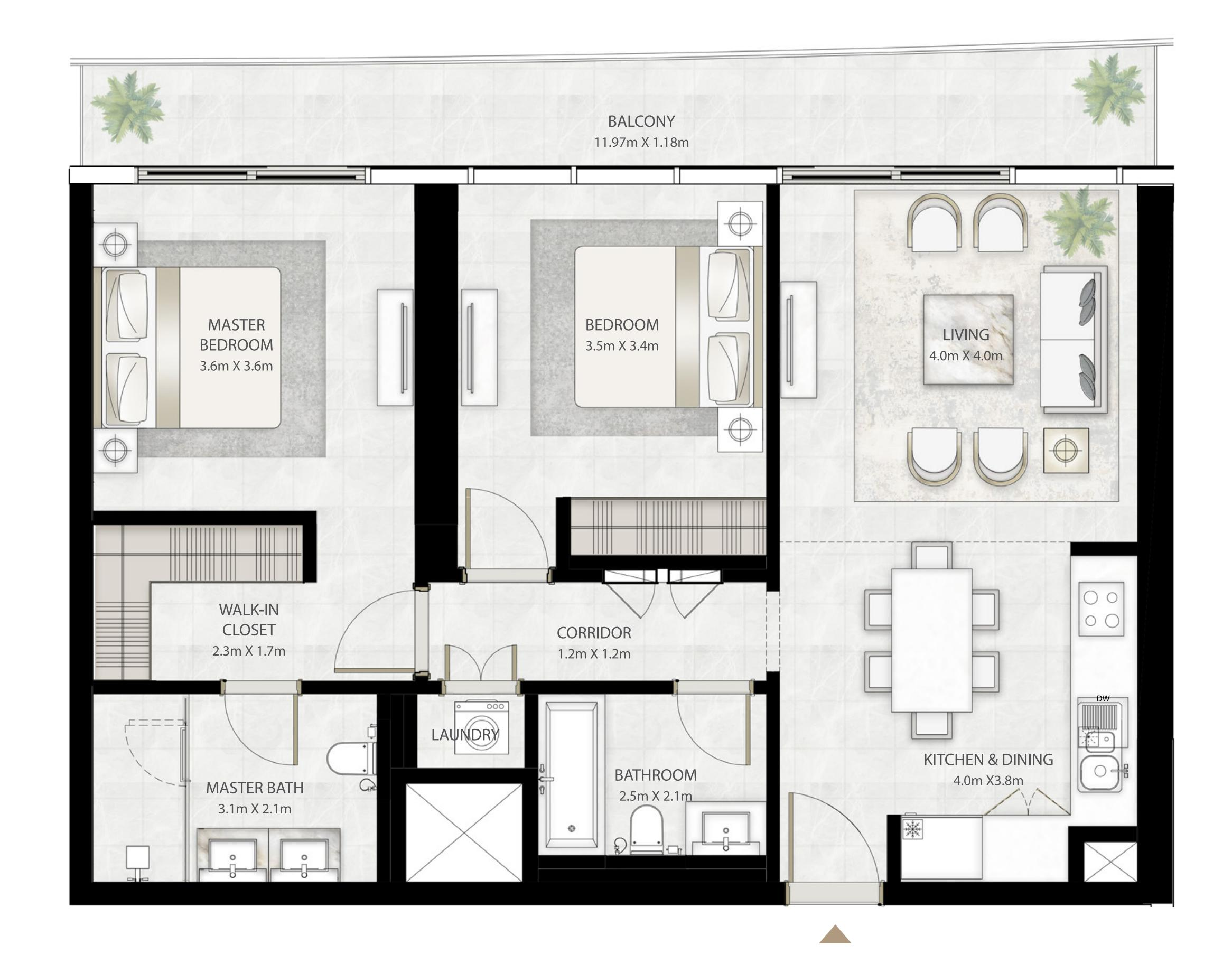


2 BEDROOM

UNIT 06 | LEVEL 02-25

SUITE AREA	1015.68 SQ.FT.	94.36 SQ.M.
BALCONY AREA	162.97 SQ.FT.	15.14 SQ.M.
TOTAL AREA	1178.65 SQ.FT.	109.50 SQ.M.





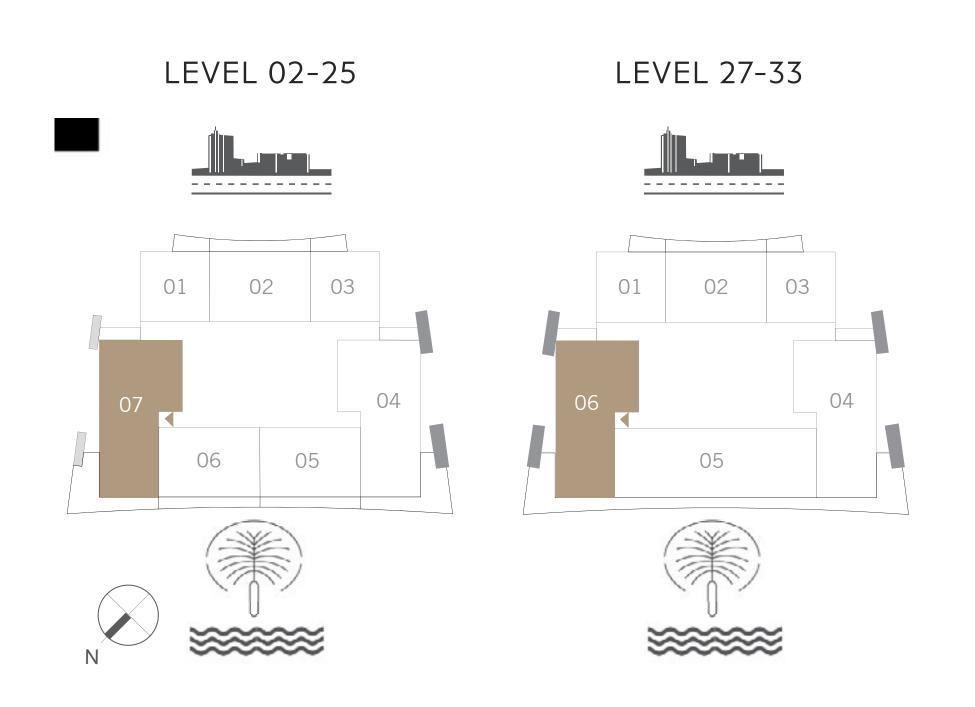




3 BEDROOM

UNIT 07 | LEVEL 02-25 & UNIT 06 | LEVEL 27-33

SUITE AREA	1629.66 SQ.FT.	151.40 SQ.M.
BALCONY AREA	451.55 SQ.FT.	41.95 SQ.M.
TOTAL AREA	2081.21 SQ.FT.	193.35 SQ.M.









4 BEDROOM

UNIT 05 | LEVEL 27-33

 SUITE AREA	1929.97 SQ.FT.	179.30 SQ.M.
BALCONY AREA	438.20 SQ.FT.	40.71 SQ.M.
TOTAL AREA	2368.17 SQ.FT.	220.01 SQ.M.

