

TOWER1

BEACH ISLE

TOWER 1

1 BEDROOM TYPE 1

MEZZANINE LEVEL UNIT M01

SUITE AREA

694.06 SQ.FT.

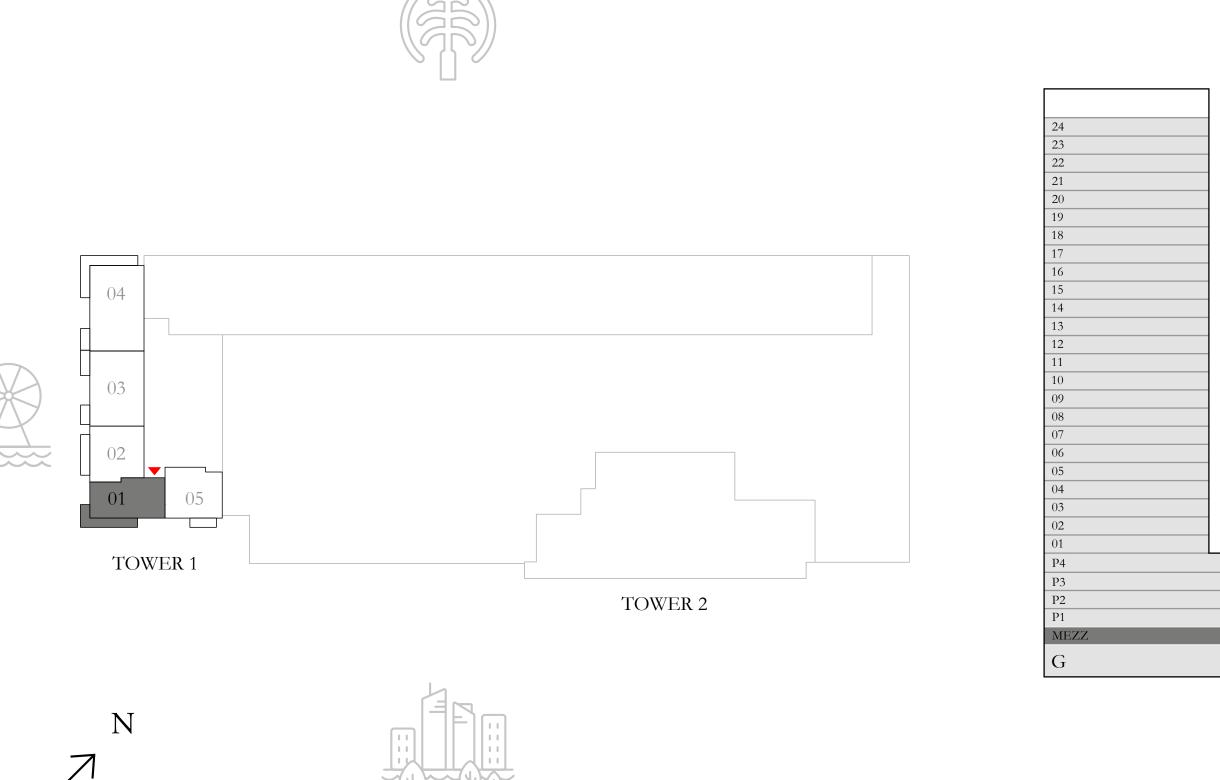
BALCONY AREA

171.36 SQ.FT.

TOTAL AREA

865.42 SQ.FT.

KEY PLAN



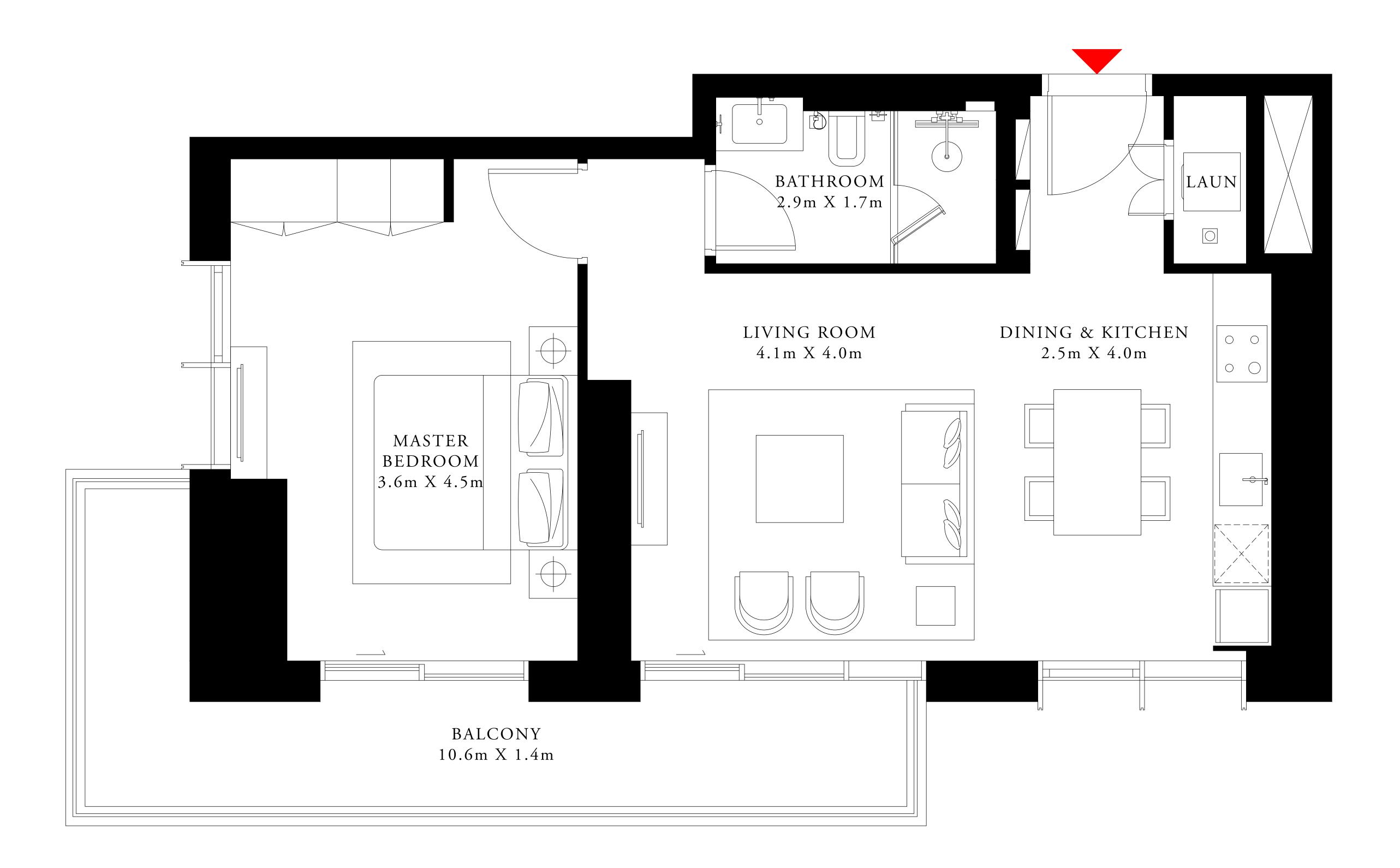
FLOOR PLAN 1. All dimensions are in imperial and metric, and measured from finish to finish excluding construction tolerances. 2. All materials, dimensions, and drawings are approximate only. 3. Information is subject to change without notice, at developer's absolute discretion. 4. Actual area may vary from the stated area. 5. Drawings not to scale. 6. All images used are for illustrative purposes only and do not represent the actual size, features, specifications, fittings, and furnishings. 7. The developer reserves the right to make revisions / alterations, at it's absolute discretion, without any liability whatsoever.

64.48 SQ.M.

15.92 SQ.M.

80.40 SQ.M.

TOWER 1	TOWER 2





BEACH ISLE

TOWER 1

1 BEDROOM TYPE 2

MEZZANINE LEVEL UNIT M02

SUITE AREA

710.74 SQ.FT.

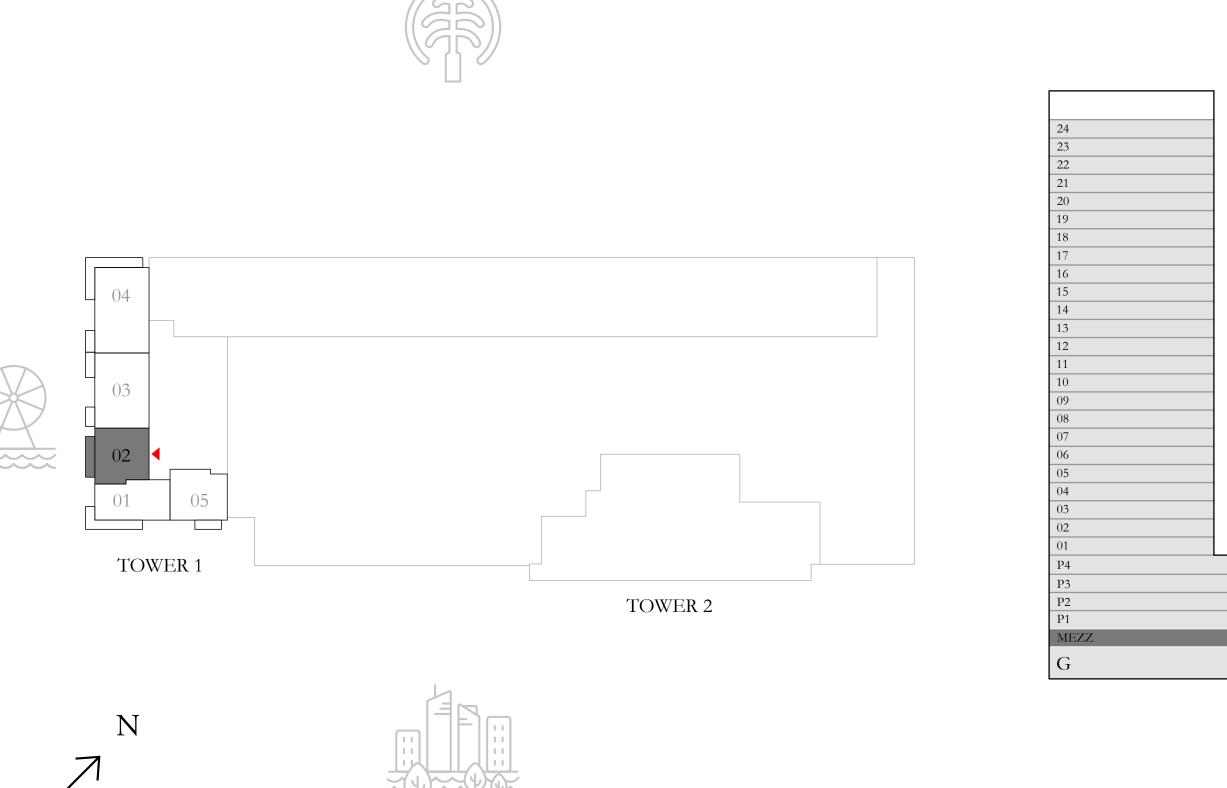
BALCONY AREA

TOTAL AREA

808.37 SQ.FT.

97.63 SQ.FT.

KEY PLAN



7. The developer reserves the right to make revisions / alterations, at it's absolute discretion, without any liability whatsoever.

66.03 SQ.M.

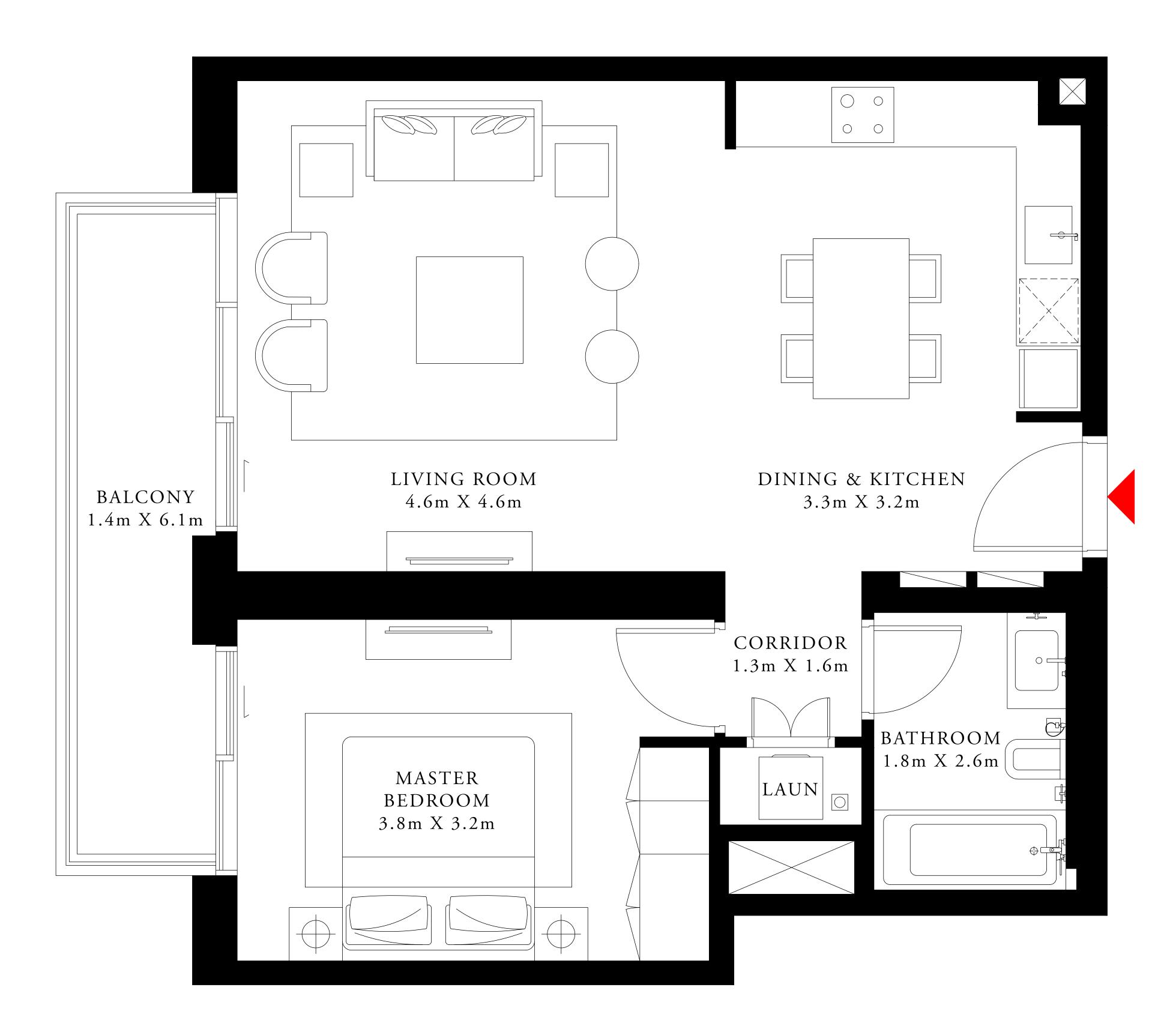
9.07 SQ.M.

75.10 SQ.M.

KEY SECTION

TOWER 1	TOWER 2

FLOOR PLAN 1. All dimensions are in imperial and metric, and measured from finish to finish excluding construction tolerances. 2. All materials, dimensions, and drawings are approximate only. 3. Information is subject to change without notice, at developer's absolute discretion. 4. Actual area may vary from the stated area. 5. Drawings not to scale. 6. All images used are for illustrative purposes only and do not represent the actual size, features, specifications, fittings, and furnishings.





BEACH ISLE

TOWER 1

2 BEDROOM TYPE 1

UNIT M03 MEZZANINE LEVEL

SUITE AREA

997.06 SQ.FT.

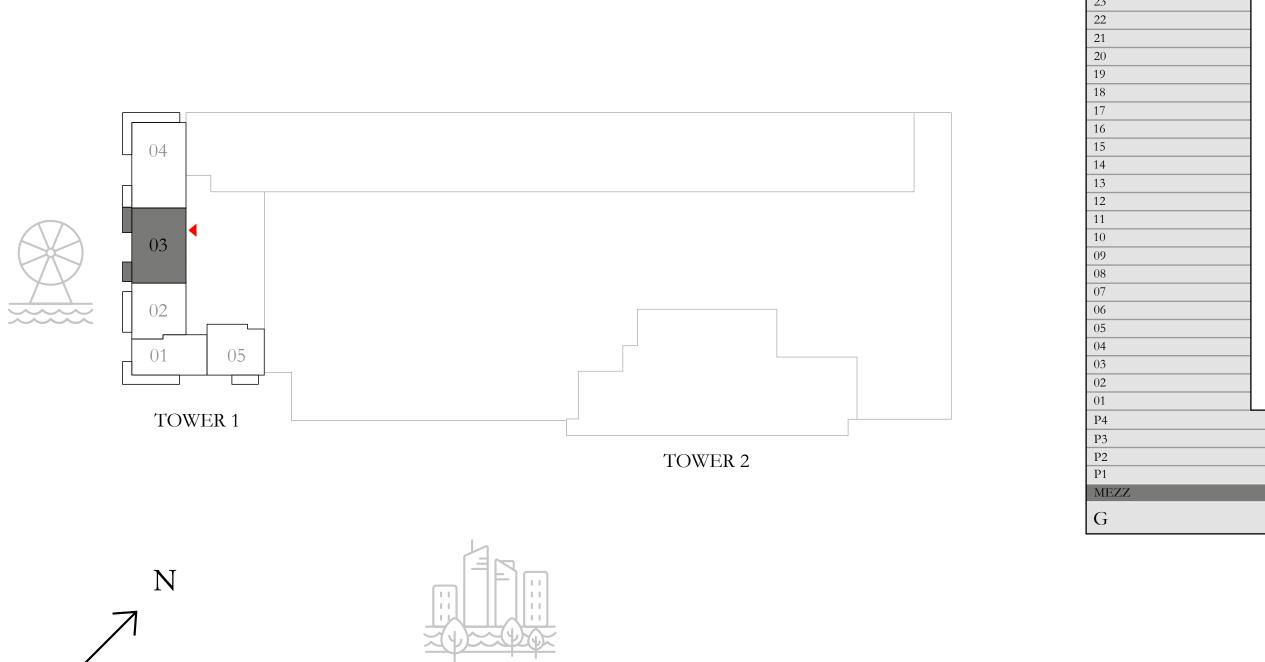
106.99 SQ.FT.

BALCONY AREA

TOTAL AREA

1104.05 SQ.FT.

KEY PLAN



7. The developer reserves the right to make revisions / alterations, at it's absolute discretion, without any liability whatsoever.

92.63 SQ.M.

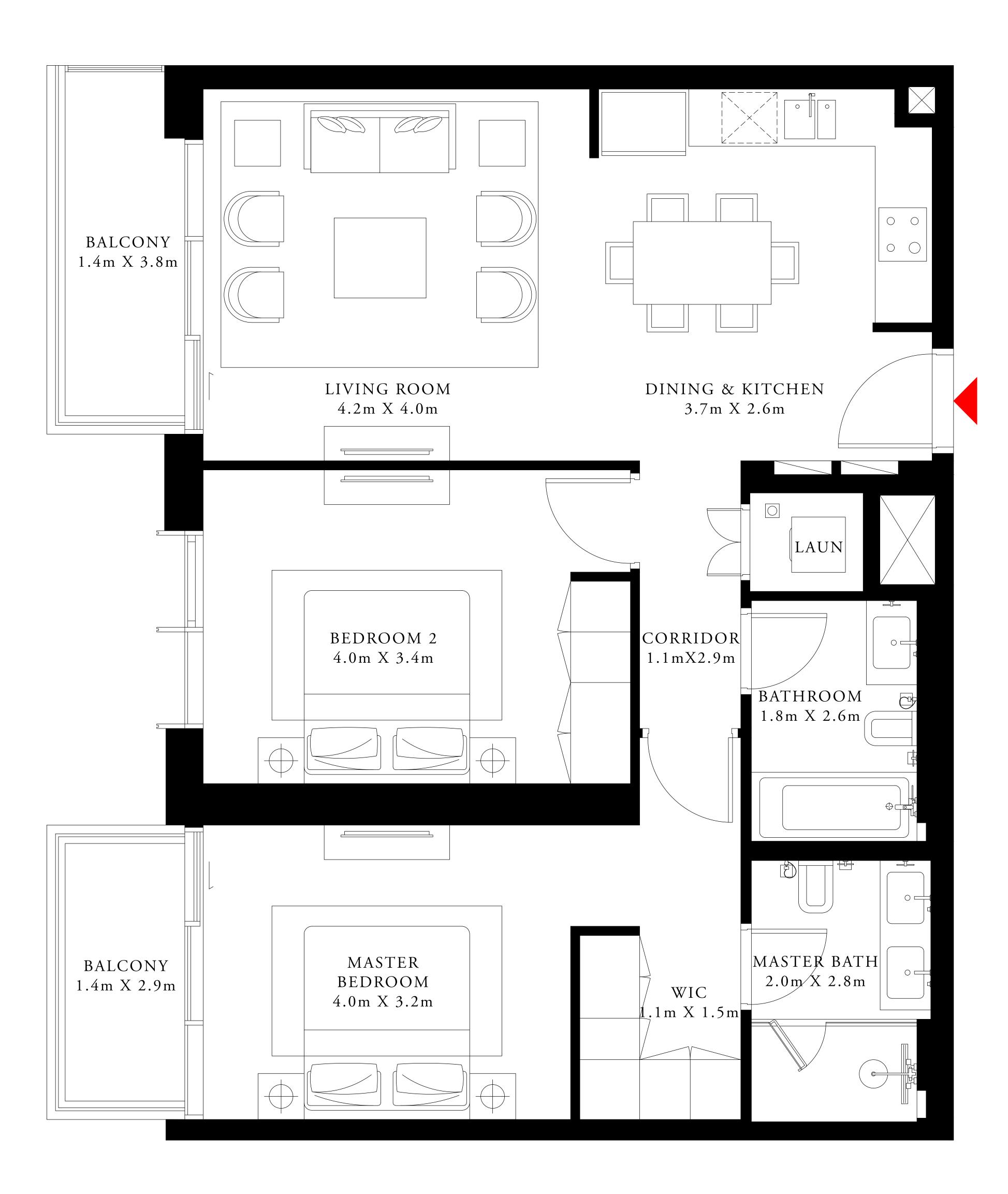
9.94 SQ.M.

102.57 SQ.M.

KEY SECTION

TOWER 1	TOWER 2

FLOOR PLAN 1. All dimensions are in imperial and metric, and measured from finish to finish excluding construction tolerances. 2. All materials, dimensions, and drawings are approximate only. 3. Information is subject to change without notice, at developer's absolute discretion. 4. Actual area may vary from the stated area. 5. Drawings not to scale. 6. All images used are for illustrative purposes only and do not represent the actual size, features, specifications, fittings, and furnishings.





BEACH ISLE

TOWER 1

2 BEDROOM TYPE 2

MEZZANINE LEVEL UNIT M04

SUITE AREA

1115.89 SQ.FT.

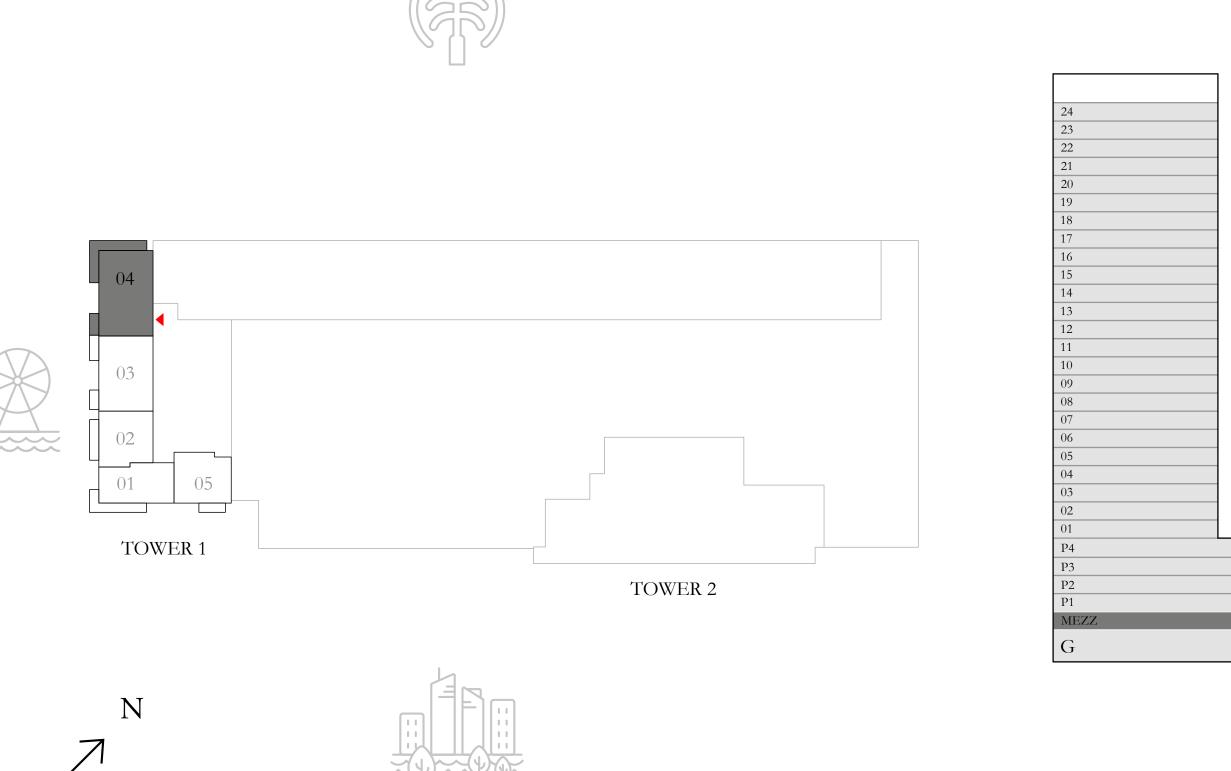
BALCONY AREA

275.66 SQ.FT.

TOTAL AREA

1391.55 SQ.FT.

KEY PLAN



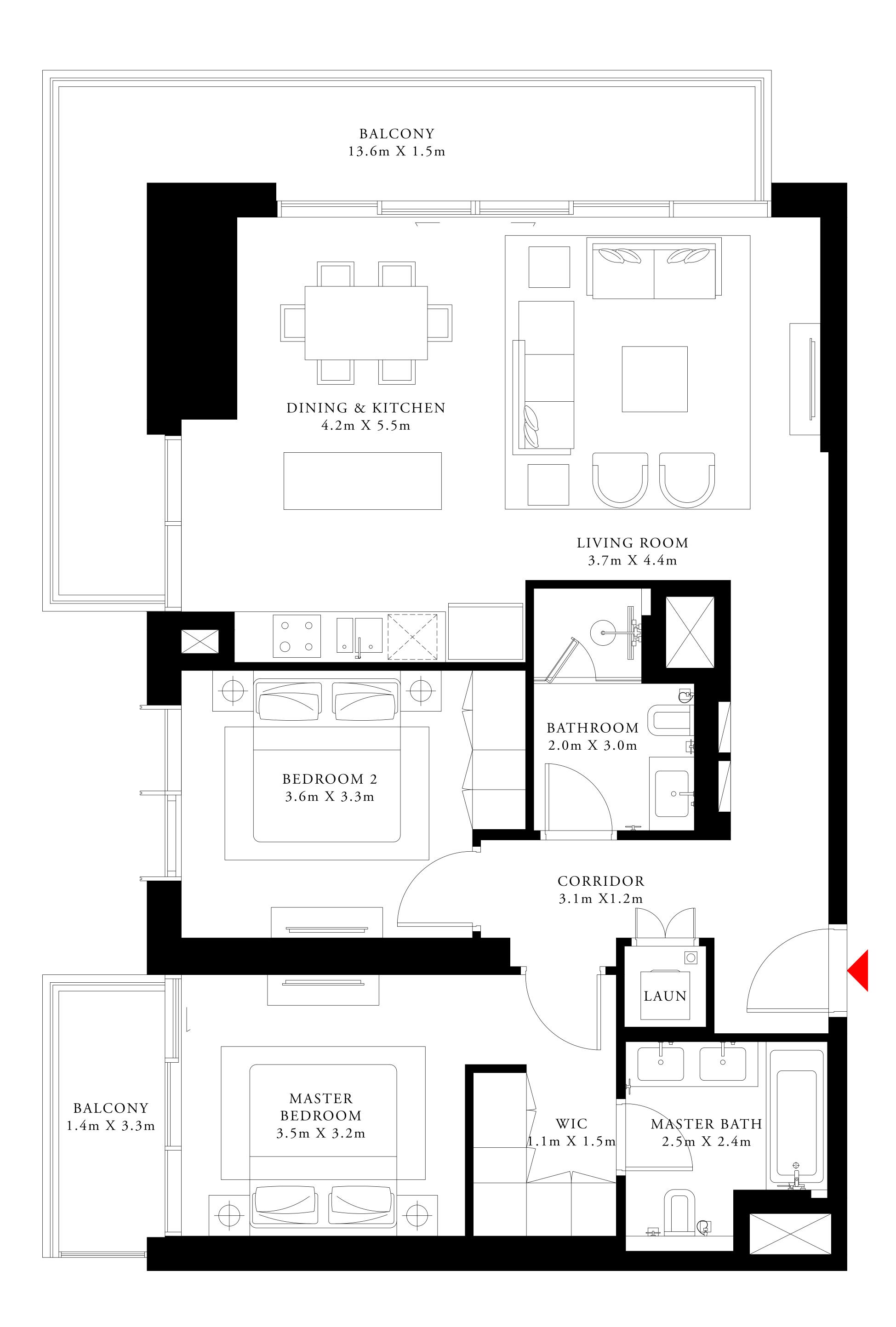
FLOOR PLAN 1. All dimensions are in imperial and metric, and measured from finish to finish excluding construction tolerances. 2. All materials, dimensions, and drawings are approximate only. 3. Information is subject to change without notice, at developer's absolute discretion. 4. Actual area may vary from the stated area. 5. Drawings not to scale. 6. All images used are for illustrative purposes only and do not represent the actual size, features, specifications, fittings, and furnishings. 7. The developer reserves the right to make revisions / alterations, at it's absolute discretion, without any liability whatsoever.

103.67 SQ.M.

25.61 SQ.M.

129.28 SQ.M.

TOWER 1	TOWER 2





BEACH ISLE

TOWER 1

1 BEDROOM TYPE 3

MEZZANINE LEVEL UNIT M05

SUITE AREA

695.78 SQ.FT.

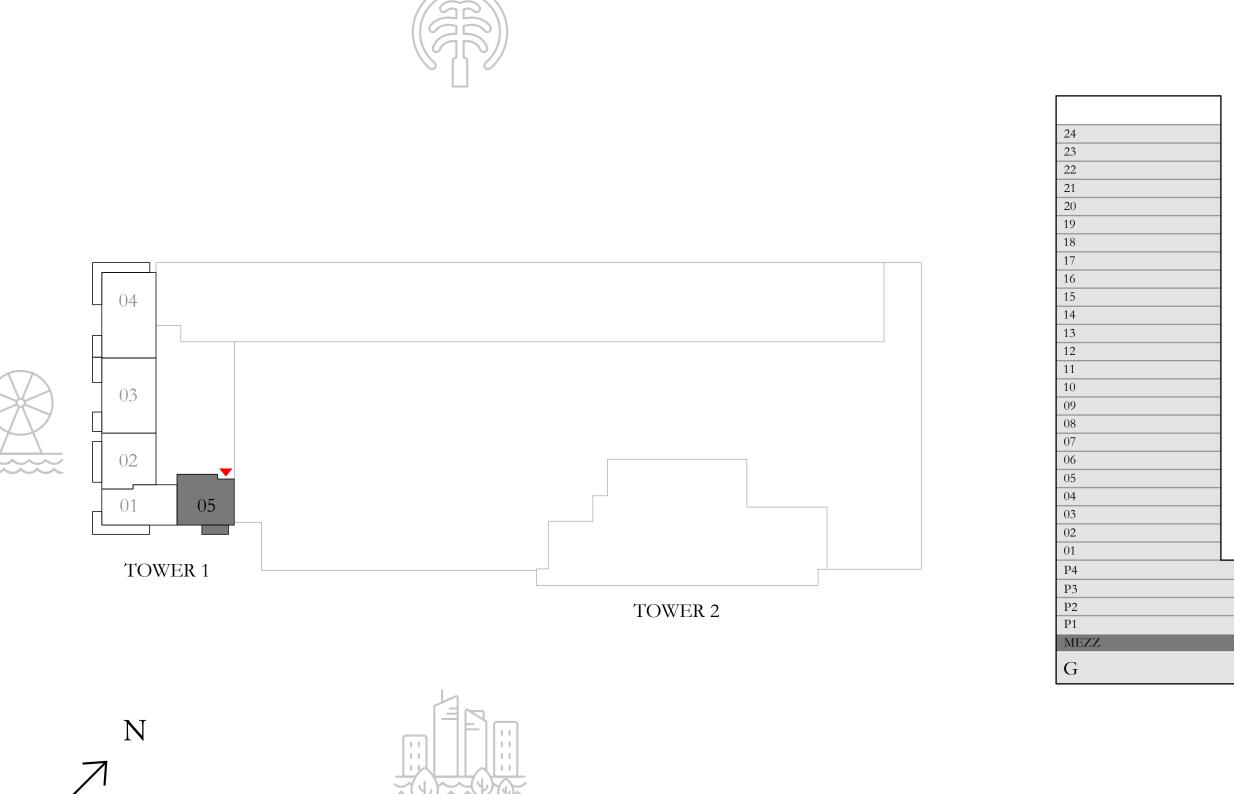
62.11 SQ.FT.

757.89 SQ.FT.

BALCONY AREA

TOTAL AREA

KEY PLAN



FLOOR PLAN 1. All dimensions are in imperial and metric, and measured from finish to finish excluding construction tolerances. 2. All materials, dimensions, and drawings are approximate only. 3. Information is subject to change without notice, at developer's absolute discretion. 4. Actual area may vary from the stated area. 5. Drawings not to scale. 6. All images used are for illustrative purposes only and do not represent the actual size, features, specifications, fittings, and furnishings. 7. The developer reserves the right to make revisions / alterations, at it's absolute discretion, without any liability whatsoever.

64.64 SQ.M.

5.77 SQ.M.

70.41 SQ.M.

TOWER 1	TOWER 2

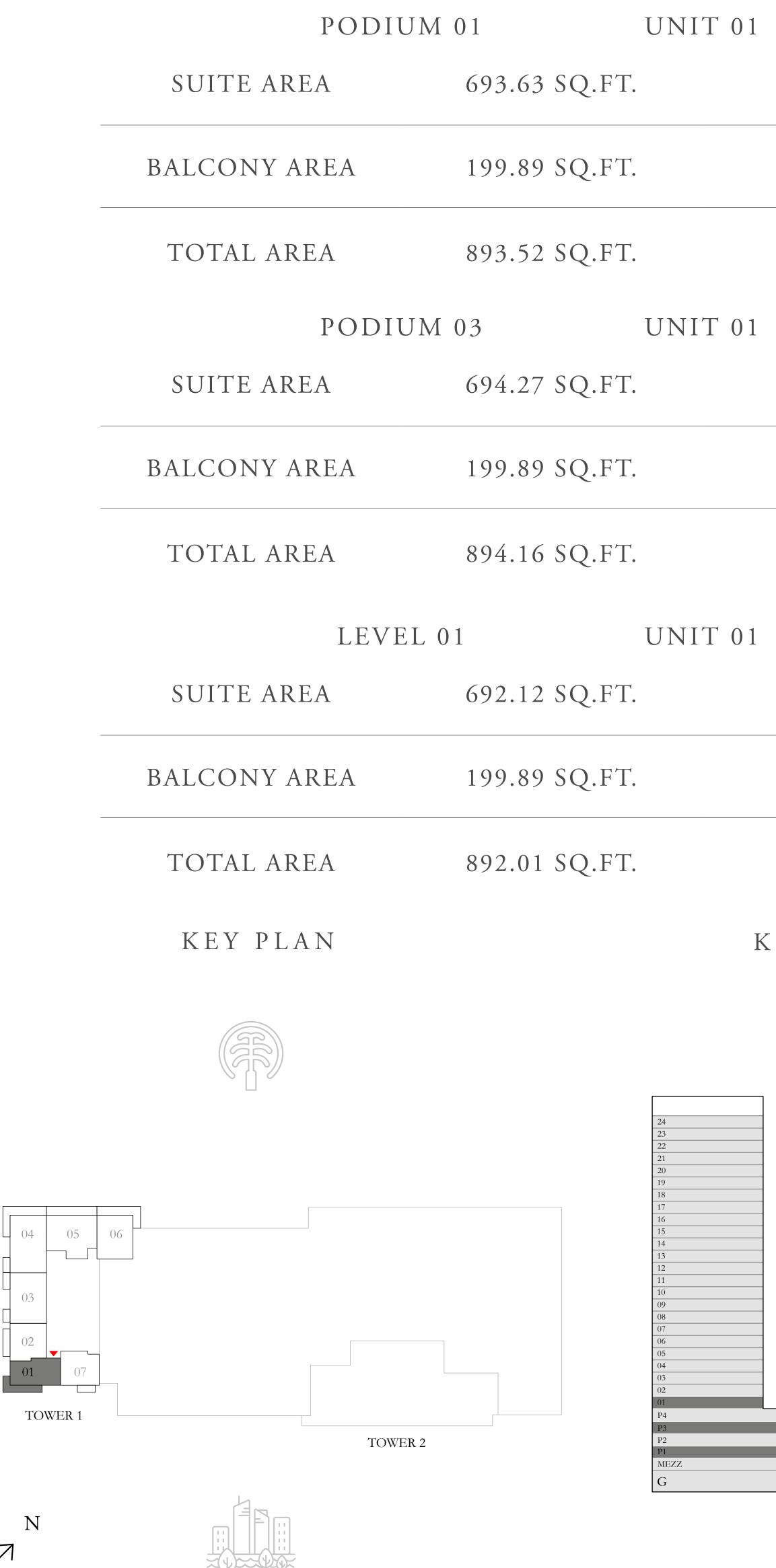




BEACH ISLE

TOWER 1

1 BEDROOM 1A



FLOOR PLAN 1. All dimensions are in imperial and metric, and measured from finish to finish excluding construction tolerances. 2. All materials, dimensions, and drawings are approximate only. 3. Information is subject to change without notice, at developer's absolute discretion. 4. Actual area may vary from the stated area. 5. Drawings not to scale. 6. All images used are for illustrative purposes only and do not represent the actual size, features, specifications, fittings, and furnishings. 7. The developer reserves the right to make revisions / alterations, at it's absolute discretion, without any liability whatsoever.

18.57 SQ.M.

83.01 SQ.M.

64.50 SQ.M.

18.57 SQ.M.

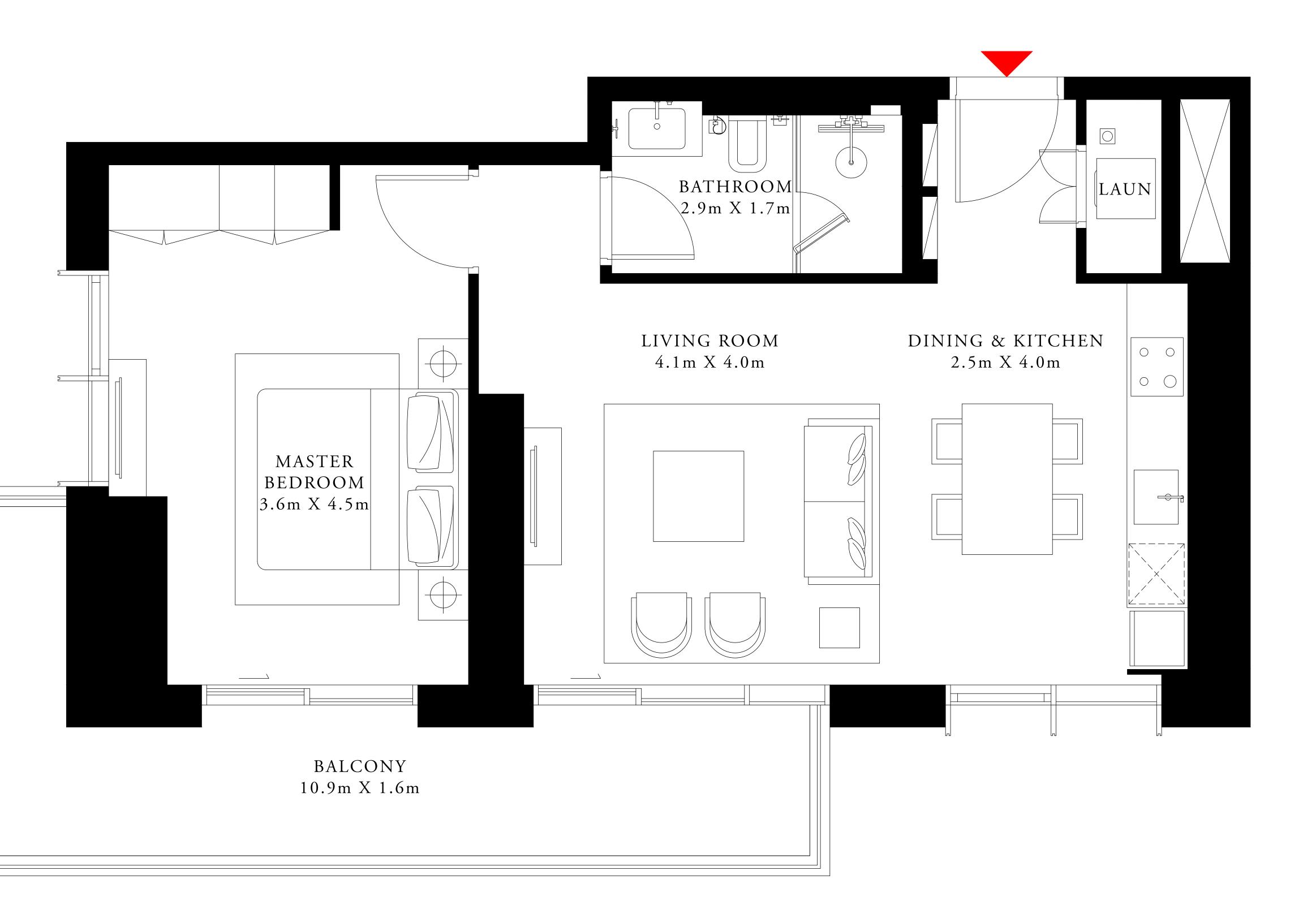
83.07 SQ.M.

64.30 SQ.M.

18.57 SQ.M.

82.87 SQ.M.

TOWER 1	TOWER 2





BEACH ISLE

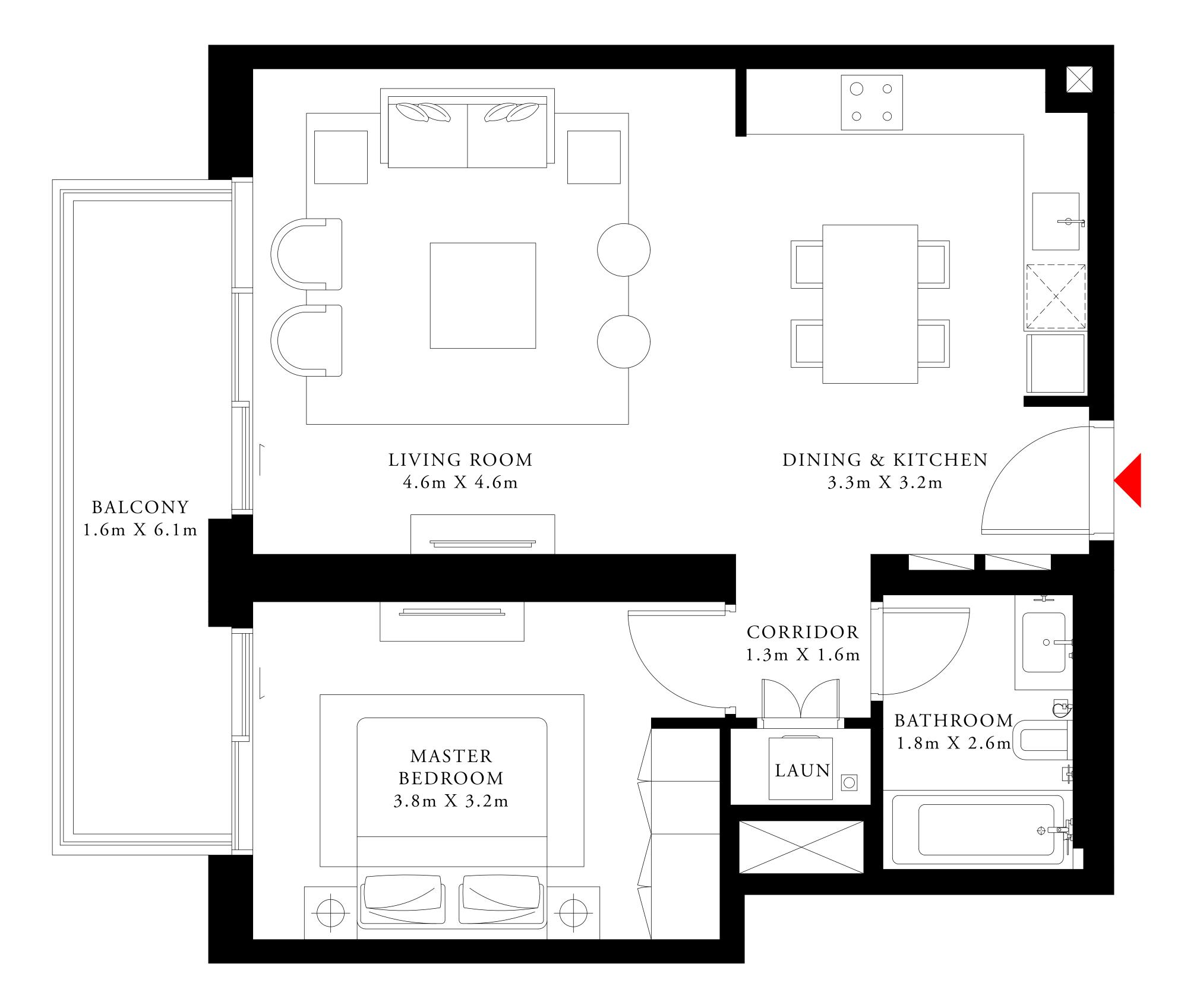
TOWER 1

1 BEDROOM 2A

	PO	DDIUM ()1		UNIT 02		
	SUITE AREA		711.06	SQ.FT.		66.06 SQ	.M.
	BALCONY AREA	ł	112.27	SQ.FT.		10.43 SQ.	М.
	TOTAL AREA		823.33	SQ.FT.		76.49 SQ.	М.
	PO	ODIUM ()3		UNIT 02		
	SUITE AREA		710.53	SQ.FT.		66.01 SQ	.M.
	BALCONY AREA	A	112.27	SQ.FT.		10.43 SQ.	М.
	TOTAL AREA		822.80	SQ.FT.		76.44 SQ.	Μ.
	Ι	LEVEL 01			UNIT 02		
	SUITE AREA		711.93	SQ.FT.		66.14 SQ	.M.
	BALCONY AREA	A	112.27	SQ.FT.		10.43 SQ.	М.
	TOTAL AREA		824.20	SQ.FT.		76.57 SQ.	М.
	KEY PLAN				K	EY SEC	ΓΙΟΝ
					24		
04 05 03 02 01 07 TOWER 1	06				23 22 21 20 19 18 17 16 15 14 13 12 11 10 09 08 07 06 05 04 03 02 01 P4 P3	TOWER 1	
Ν		TOWER 2			P2 P1 MEZZ G		
7	$\frac{ }{ }$						

FLOOR PLAN 1. All dimensions are in imperial and metric, and measured from finish to finish excluding construction tolerances. 2. All materials, dimensions, and drawings are approximate only. 3. Information is subject to change without notice, at developer's absolute discretion. 4. Actual area may vary from the stated area. 5. Drawings not to scale. 6. All images used are for illustrative purposes only and do not represent the actual size, features, specifications, fittings, and furnishings. 7. The developer reserves the right to make revisions / alterations, at it's absolute discretion, without any liability whatsoever.

TOWER 1	TOWER 2





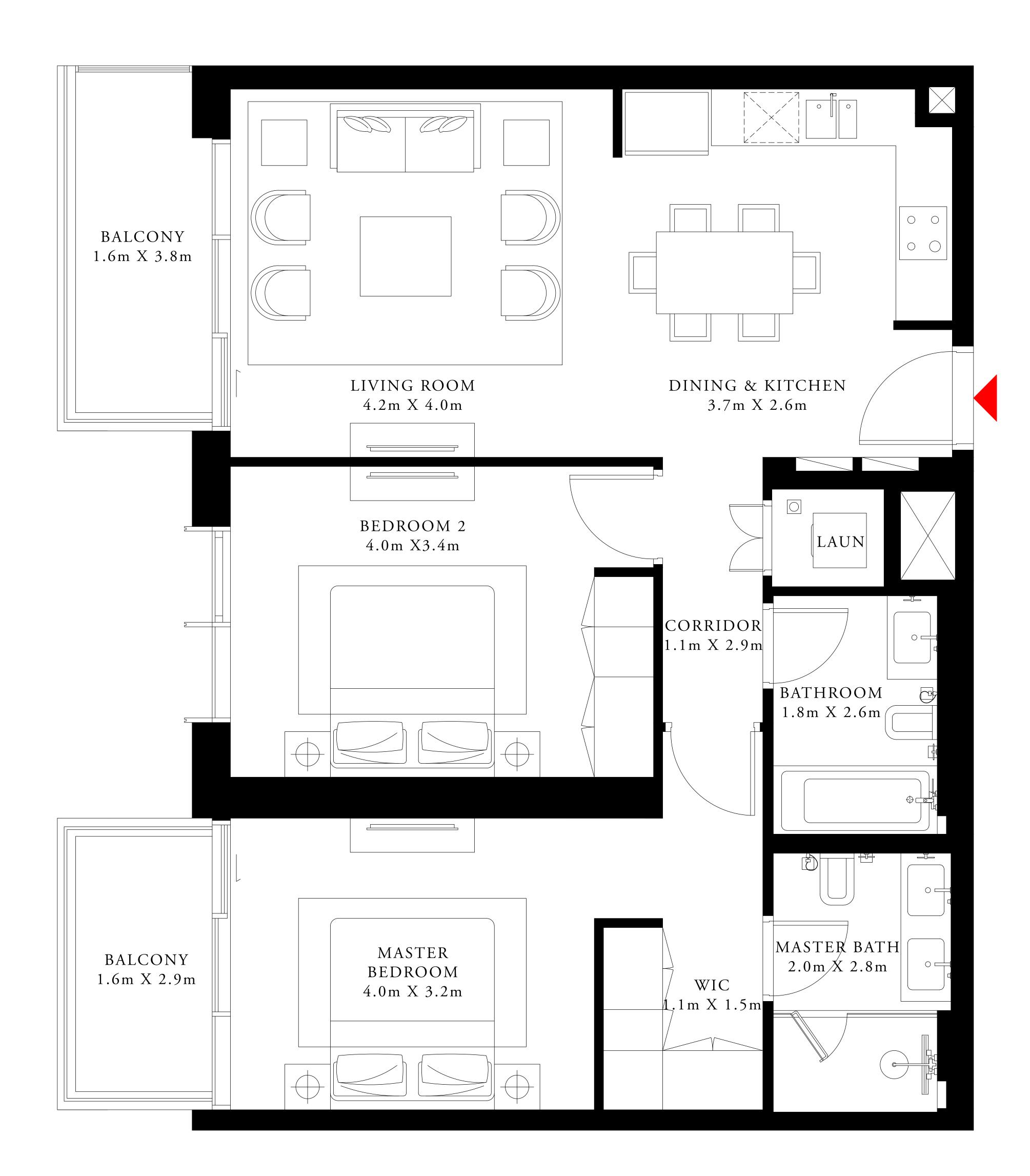
BEACH ISLE

TOWER 1

2 BEDROOM 1A

	PODIU	JM 01 U	NIT 03
	SUITE AREA	997.28 SQ.FT.	92.65 SQ.M.
_	BALCONY AREA	123.25 SQ.FT.	11.45 SQ.M.
	TOTAL AREA	1120.53 SQ.FT.	104.10 SQ.M.
	PODIU	JM 03 U	NIT 03
	SUITE AREA	997.06 SQ.FT.	92.63 SQ.M.
_	BALCONY AREA	123.25 SQ.FT.	11.45 SQ.M.
	TOTAL AREA	1120.31 SQ.FT.	104.08 SQ.M.
	LEVE	EL 01 U	NIT 03
_	SUITE AREA	995.02 SQ.FT.	92.44 SQ.M.
_	BALCONY AREA	123.25 SQ.FT.	11.45 SQ.M.
	TOTAL AREA	1118.27 SQ.FT.	103.89 SQ.M.
	KEY PLAN		KEY SECTION
		24	4
		22 22 23 20 19	2 1 0
04 05 03 02	06		7 6 6 5 4 3 2 1 1 0 9 8 7 6 5 5
0107 TOWER 1	TOWE	p	3 2 1 4 23 2 2 2 2
N N			

FLOOR PLAN 1. All dimensions are in imperial and metric, and measured from finish to finish at developer's absolute discretion. 4. Actual area may vary from the stated area. 5. Drawings not to scale. 6. All images used are for illustrative purposes only and do not represent the actual size, features, specifications, fittings, and furnishings. 7. The developer reserves the right to make revisions / alterations, at it's absolute discretion, without any liability whatsoever.





BEACH ISLE

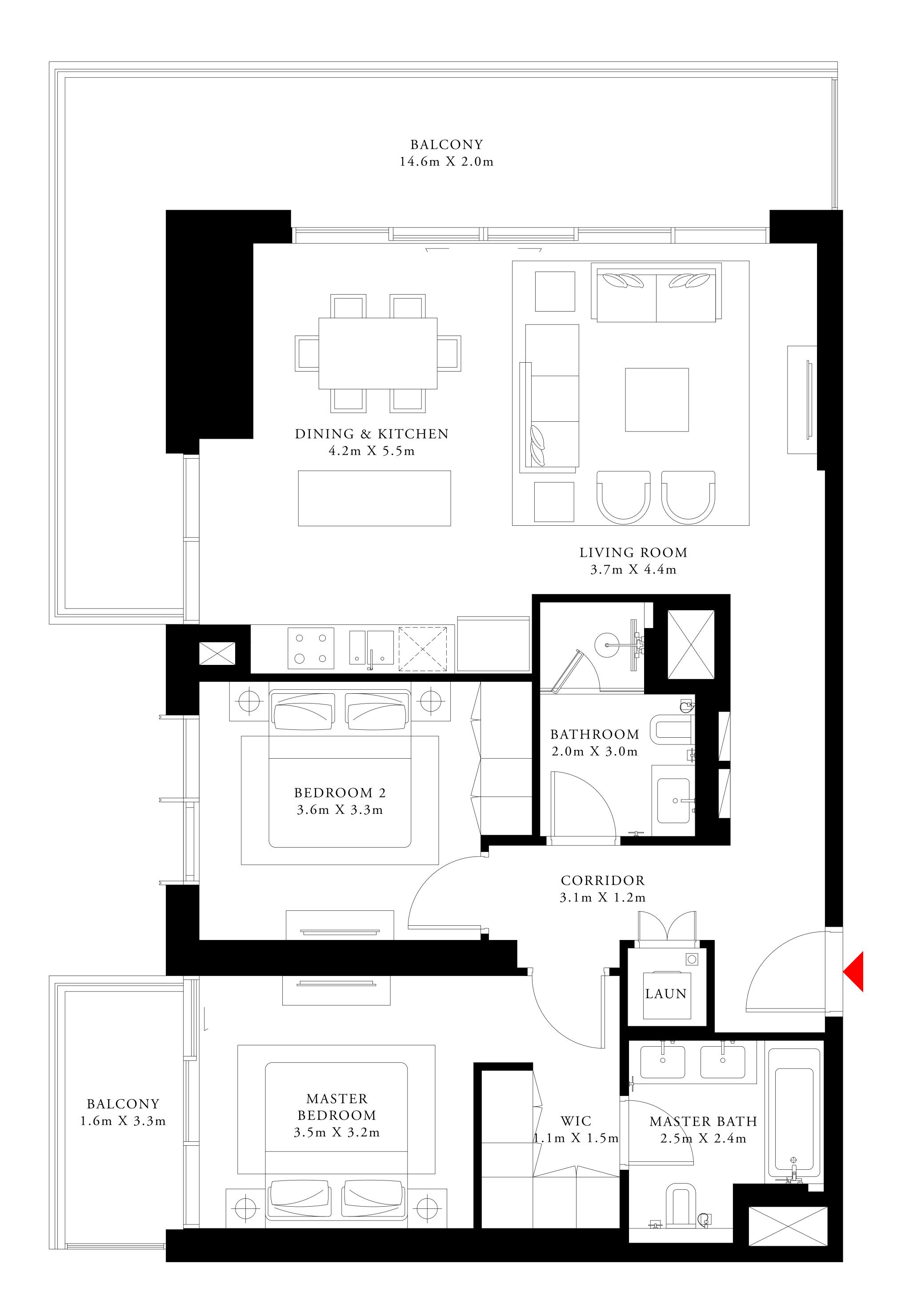
TOWER 1

2 BEDROOM 2A

	PODIU	JM 01 UNI	[T 04
	SUITE AREA	1115.79 SQ.FT.	103.66 SQ.M.
	BALCONY AREA	368.13 SQ.FT.	34.20 SQ.M.
	TOTAL AREA	1483.92 SQ.FT.	137.86 SQ.M.
	PODIU	JM 03 UNI	[T 04
	SUITE AREA	1115.46 SQ.FT.	103.63 SQ.M.
	BALCONY AREA	368.13 SQ.FT.	34.20 SQ.M.
	TOTAL AREA	1483.59 SQ.FT.	137.83 SQ.M.
	LEVE	UNI	[T 04
	SUITE AREA	1117.19 SQ.FT.	103.79 SQ.M.
	BALCONY AREA	368.13 SQ.FT.	34.20 SQ.M.
	TOTAL AREA	1485.32 SQ.FT.	137.99 SQ.M.
	KEY PLAN		KEY SECTION
		24 23 22 21 20 19 18 17	
04 05 03 02 01 07		16 15 14 13 12 11 10 09 08 07 06 05 04 03 02	TOWER 1
TOWER 1	TOWE	P1	
N N		G	

FLOOR PLAN 1. All dimensions are in imperial and metric, and measured from finish to finish excluding construction tolerances. 2. All materials, dimensions, and drawings are approximate only. 3. Information is subject to change without notice, at developer's absolute discretion. 4. Actual area may vary from the stated area. 5. Drawings not to scale. 6. All images used are for illustrative purposes only and do not represent the actual size, features, specifications, fittings, and furnishings. 7. The developer reserves the right to make revisions / alterations, at it's absolute discretion, without any liability whatsoever.

TOWER 1	TOWER 2

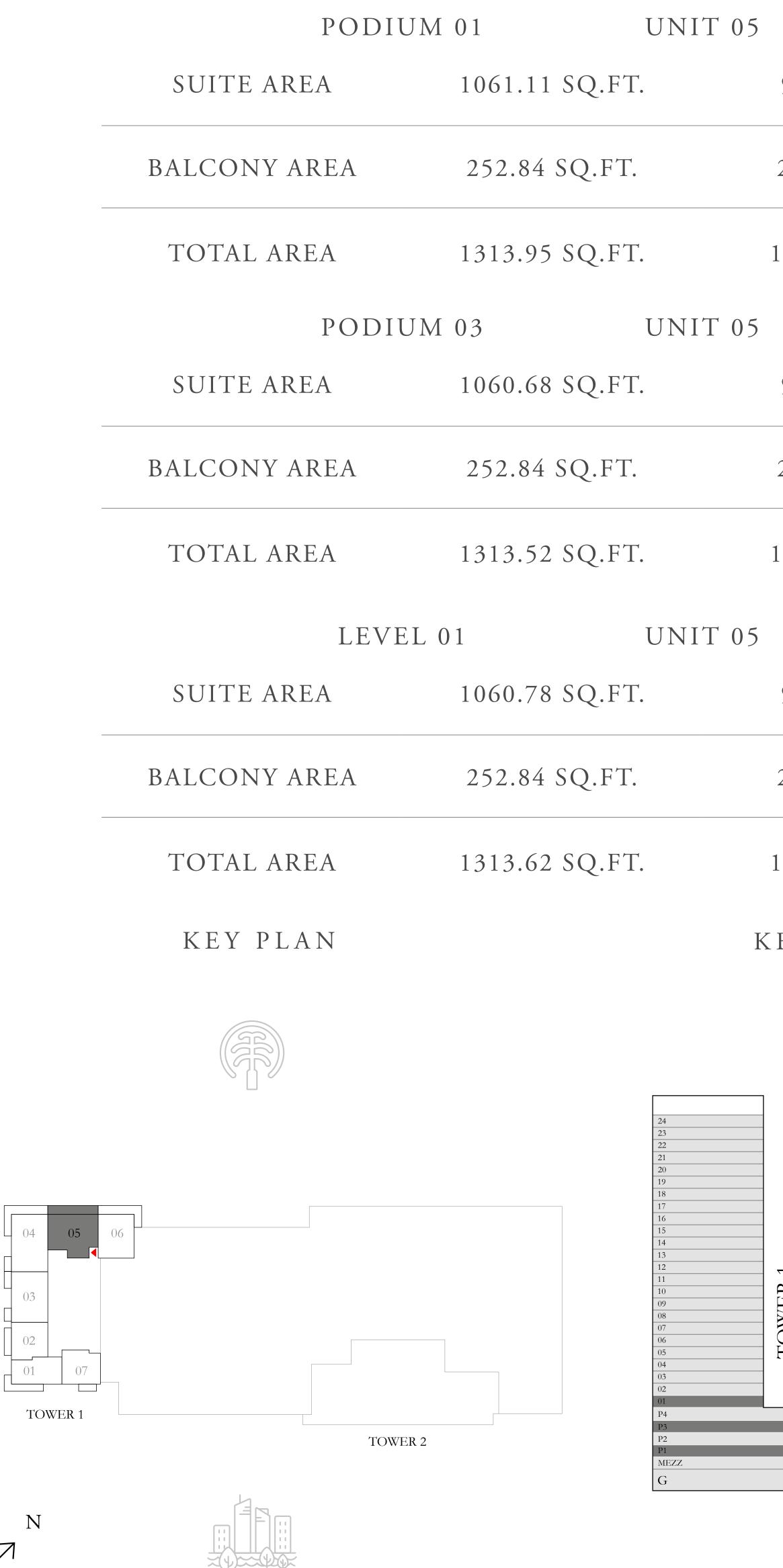




BEACH ISLE

TOWER 1

2 BEDROOM 3



7. The developer reserves the right to make revisions / alterations, at it's absolute discretion, without any liability whatsoever.

98.58 SQ.M.

23.49 SQ.M.

122.07 SQ.M.

98.54 SQ.M.

23.49 SQ.M.

122.03 SQ.M.

98.55 SQ.M.

23.49 SQ.M.

122.04 SQ.M.

KEY SECTION

TOWER 1	TOWER 2

FLOOR PLAN 1. All dimensions are in imperial and metric, and measured from finish to finish excluding construction tolerances. 2. All materials, dimensions, and drawings are approximate only. 3. Information is subject to change without notice, at developer's absolute discretion. 4. Actual area may vary from the stated area. 5. Drawings not to scale. 6. All images used are for illustrative purposes only and do not represent the actual size, features, specifications, fittings, and furnishings.





BEACH ISLE

TOWER 1

1 BEDROOM TYPE 4

PODIUM 01 PODIUM 03

UNIT 06

SUITE AREA

849.27 SQ.FT.

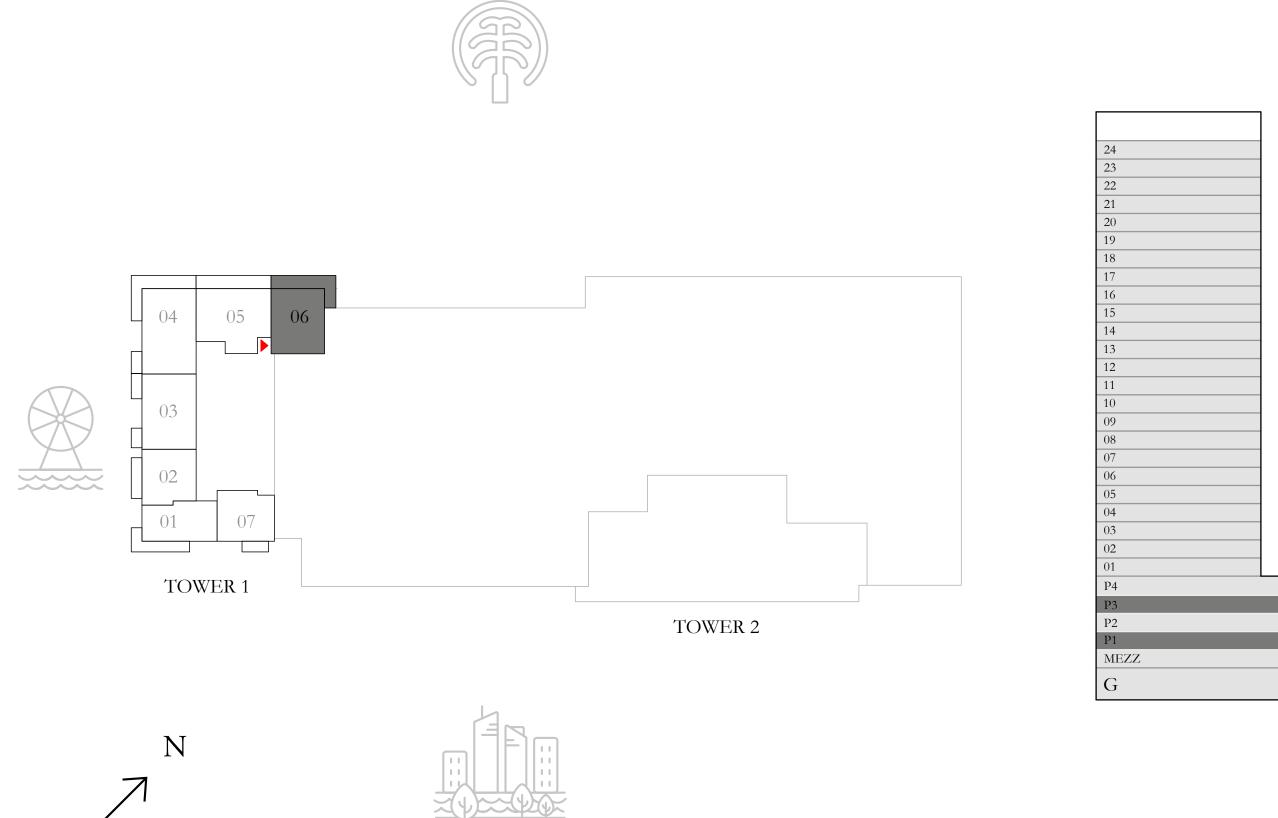
BALCONY AREA

TOTAL AREA

1123.53 SQ.FT.

274.26 SQ.FT.

KEY PLAN



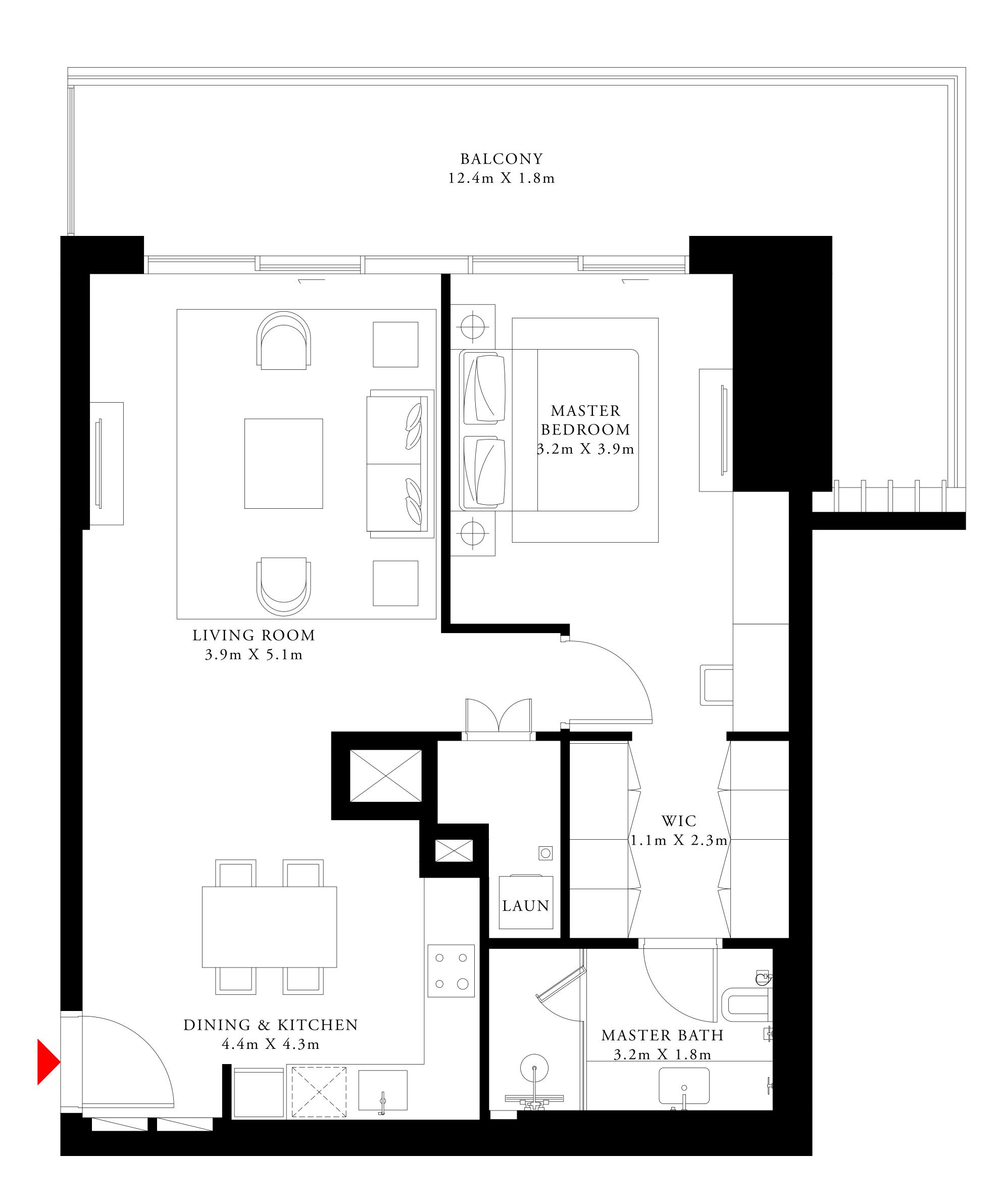
FLOOR PLAN 1. All dimensions are in imperial and metric, and measured from finish to finish excluding construction tolerances. 2. All materials, dimensions, and drawings are approximate only. 3. Information is subject to change without notice, at developer's absolute discretion. 4. Actual area may vary from the stated area. 5. Drawings not to scale. 6. All images used are for illustrative purposes only and do not represent the actual size, features, specifications, fittings, and furnishings. 7. The developer reserves the right to make revisions / alterations, at it's absolute discretion, without any liability whatsoever.

78.90 SQ.M.

25.48 SQ.M.

104.38 SQ.M.

TOWER 1	TOWER 2





BEACH ISLE

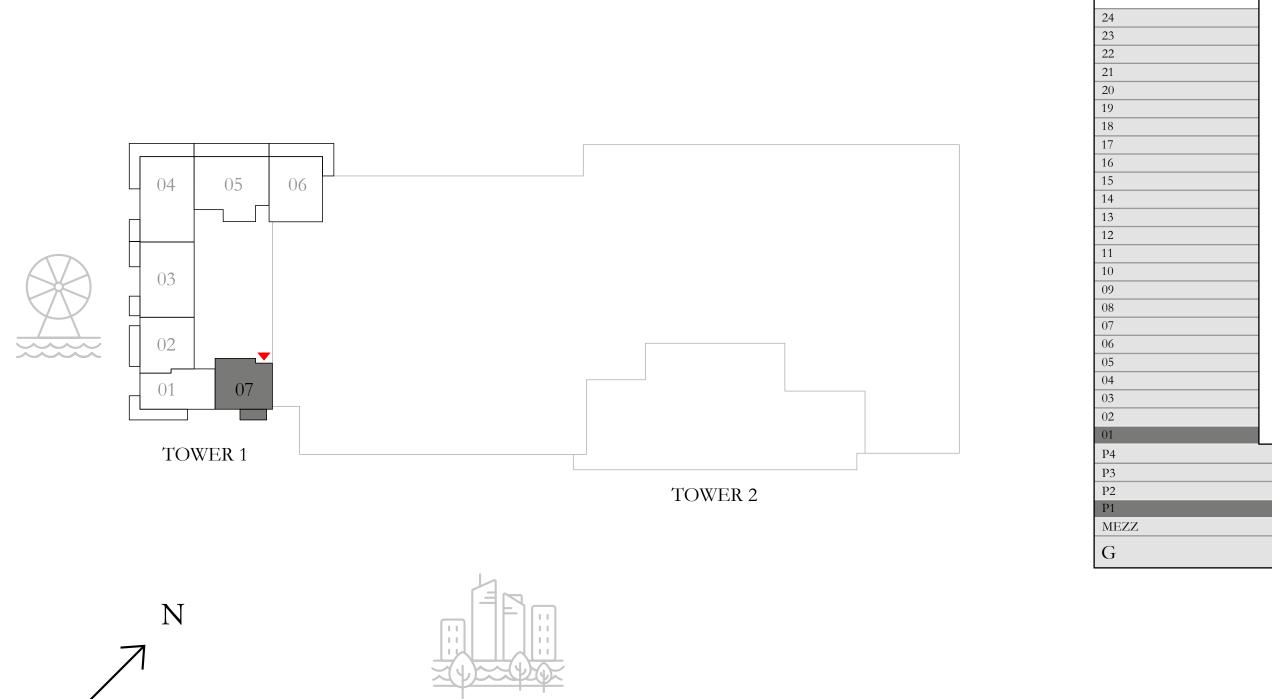
TOWER 1

1 BEDROOM TYPE 3A

POD	IUM 01	UNIT 07
SUITE AREA	696.32 SQ.FT.	
BALCONY AREA	71.69 SQ.FT.	
TOTAL AREA	768.01 SQ.FT.	

LEVE	L 01 UNIT 0
SUITE AREA	696.10 SQ.FT.
 BALCONY AREA	71.69 SQ.FT.
 TOTAL AREA	767.79 SQ.FT.

KEY PLAN



FLOOR PLAN 1. All dimensions are in imperial and metric, and measured from finish to finish excluding construction tolerances. 2. All materials, dimensions, and drawings are approximate only. 3. Information is subject to change without notice, at developer's absolute discretion. 4. Actual area may vary from the stated area. 5. Drawings not to scale. 6. All images used are for illustrative purposes only and do not represent the actual size, features, specifications, fittings, and furnishings. 7. The developer reserves the right to make revisions / alterations, at it's absolute discretion, without any liability whatsoever.

64.69 SQ.M.

6.66 SQ.M.

71.35 SQ.M.

64.67 SQ.M.

6.66 SQ.M.

71.33 SQ.M.

TOWER 1	TOWER 2





BEACH ISLE

TOWER 1

1 BEDROOM TYPE 1

PODIUM 02 PODIUM 04

UNIT 01

SUITE AREA

694.06 SQ.FT.

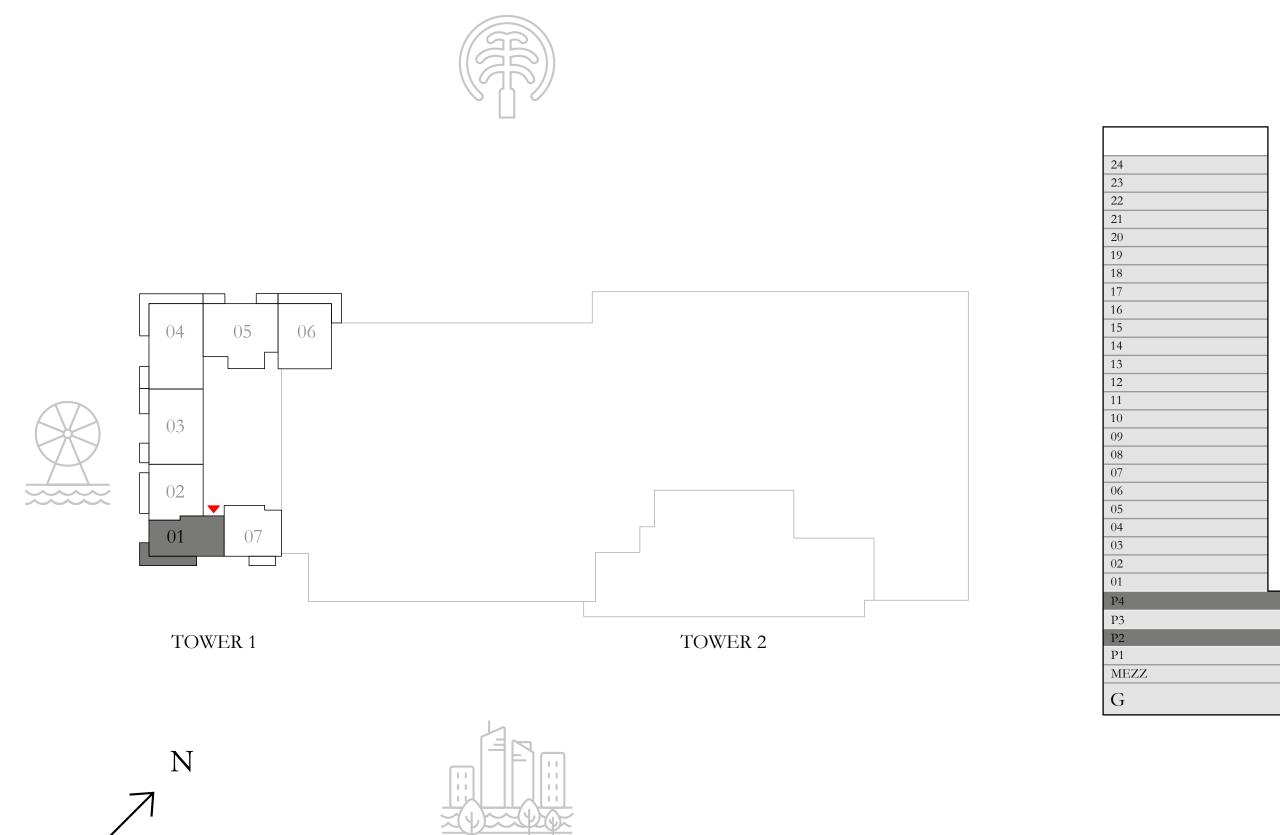
BALCONY AREA

173.30 SQ.FT.

TOTAL AREA

867.36 SQ.FT.

KEY PLAN



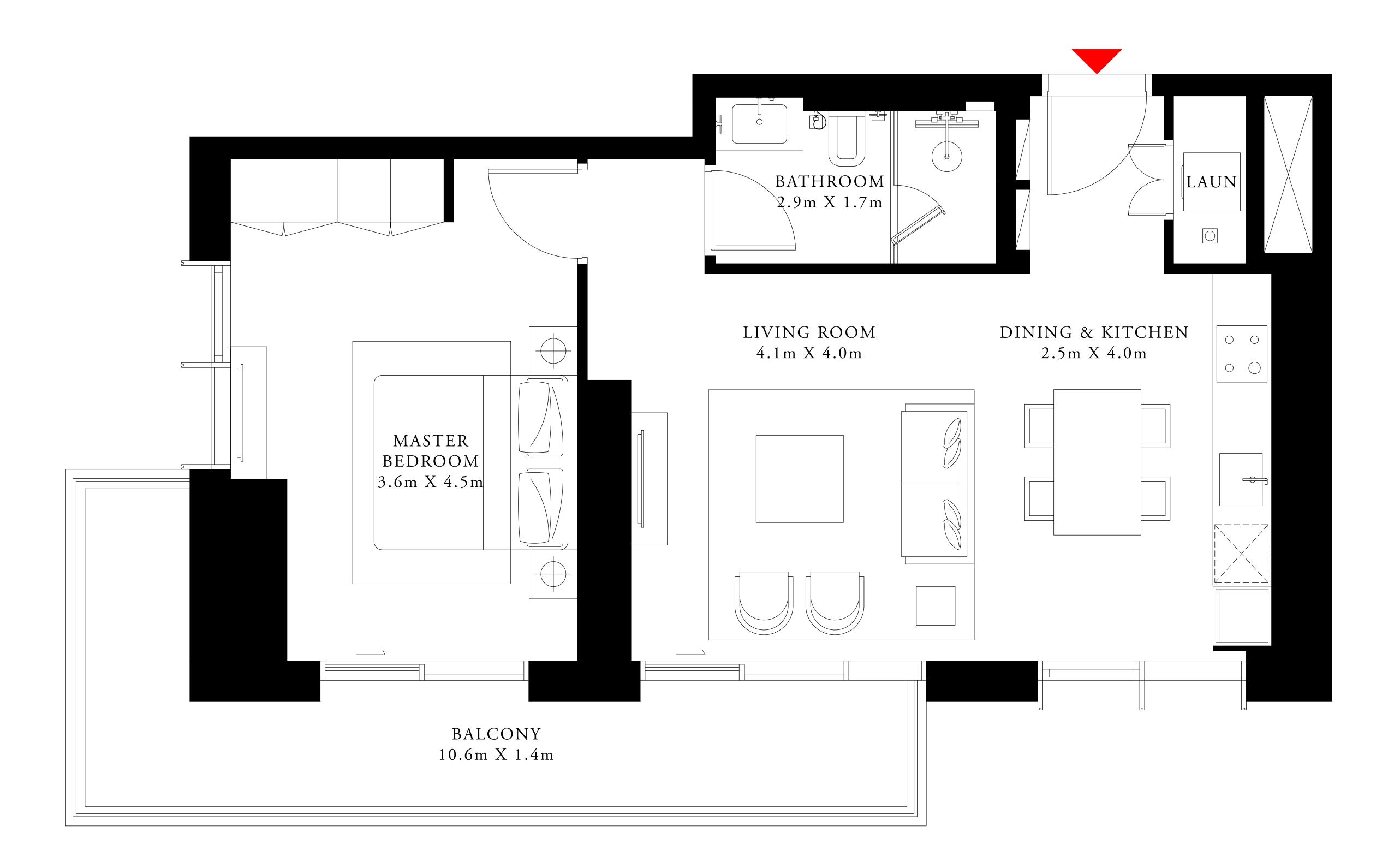
FLOOR PLAN 1. All dimensions are in imperial and metric, and measured from finish to finish excluding construction tolerances. 2. All materials, dimensions, and drawings are approximate only. 3. Information is subject to change without notice, at developer's absolute discretion. 4. Actual area may vary from the stated area. 5. Drawings not to scale. 6. All images used are for illustrative purposes only and do not represent the actual size, features, specifications, fittings, and furnishings. 7. The developer reserves the right to make revisions / alterations, at it's absolute discretion, without any liability whatsoever.

64.48 SQ.M.

16.10 SQ.M.

80.58 SQ.M.

TOWER 1	TOWER 2





BEACH ISLE

TOWER 1

1 BEDROOM TYPE 2

PODIUM 02 PODIUM 04

UNIT 02

SUITE AREA

710.74 SQ.FT.

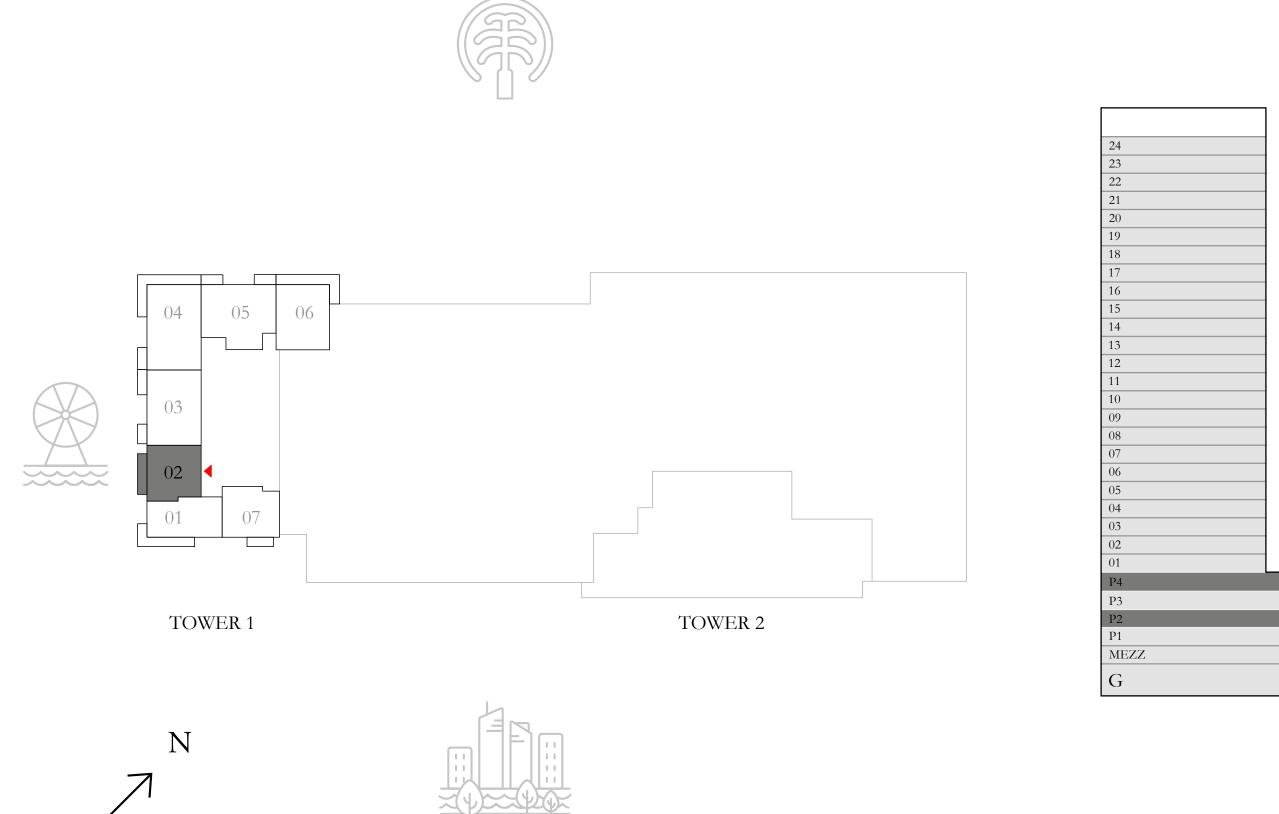
BALCONY AREA

99.03 SQ.FT.

TOTAL AREA

809.77 SQ.FT.

KEY PLAN




FLOOR PLAN 1. All dimensions are in imperial and metric, and measured from finish to finish excluding construction tolerances. 2. All materials, dimensions, and drawings are approximate only. 3. Information is subject to change without notice, at developer's absolute discretion. 4. Actual area may vary from the stated area. 5. Drawings not to scale. 6. All images used are for illustrative purposes only and do not represent the actual size, features, specifications, fittings, and furnishings. 7. The developer reserves the right to make revisions / alterations, at it's absolute discretion, without any liability whatsoever.

66.03 SQ.M.

9.20 SQ.M.

75.23 SQ.M.

TOWER 1	TOWER 2





BEACH ISLE

TOWER 1

2 BEDROOM TYPE 1

PODIUM 02 PODIUM 04

UNIT 03

SUITE AREA

997.06 SQ.FT.

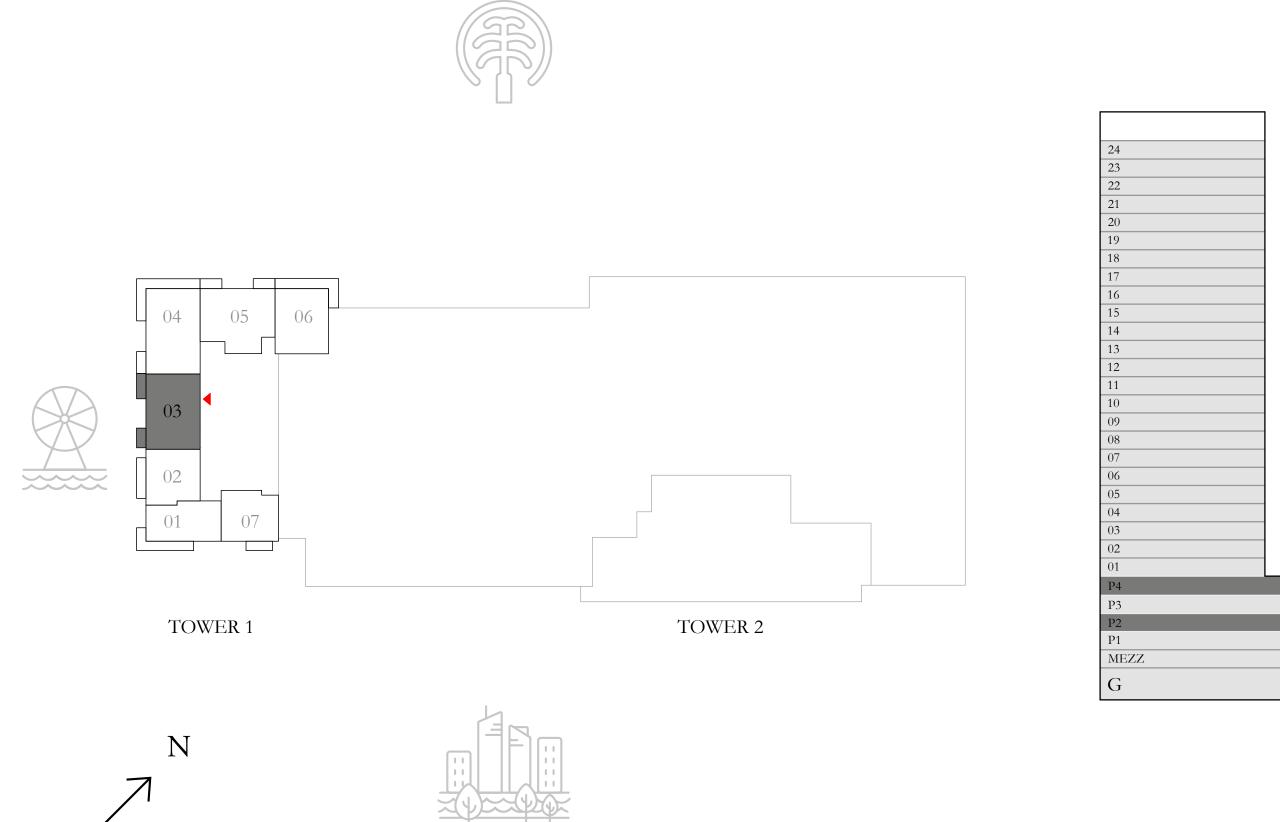
108.50 SQ.FT.

BALCONY AREA

TOTAL AREA

1105.56 SQ.FT.

KEY PLAN



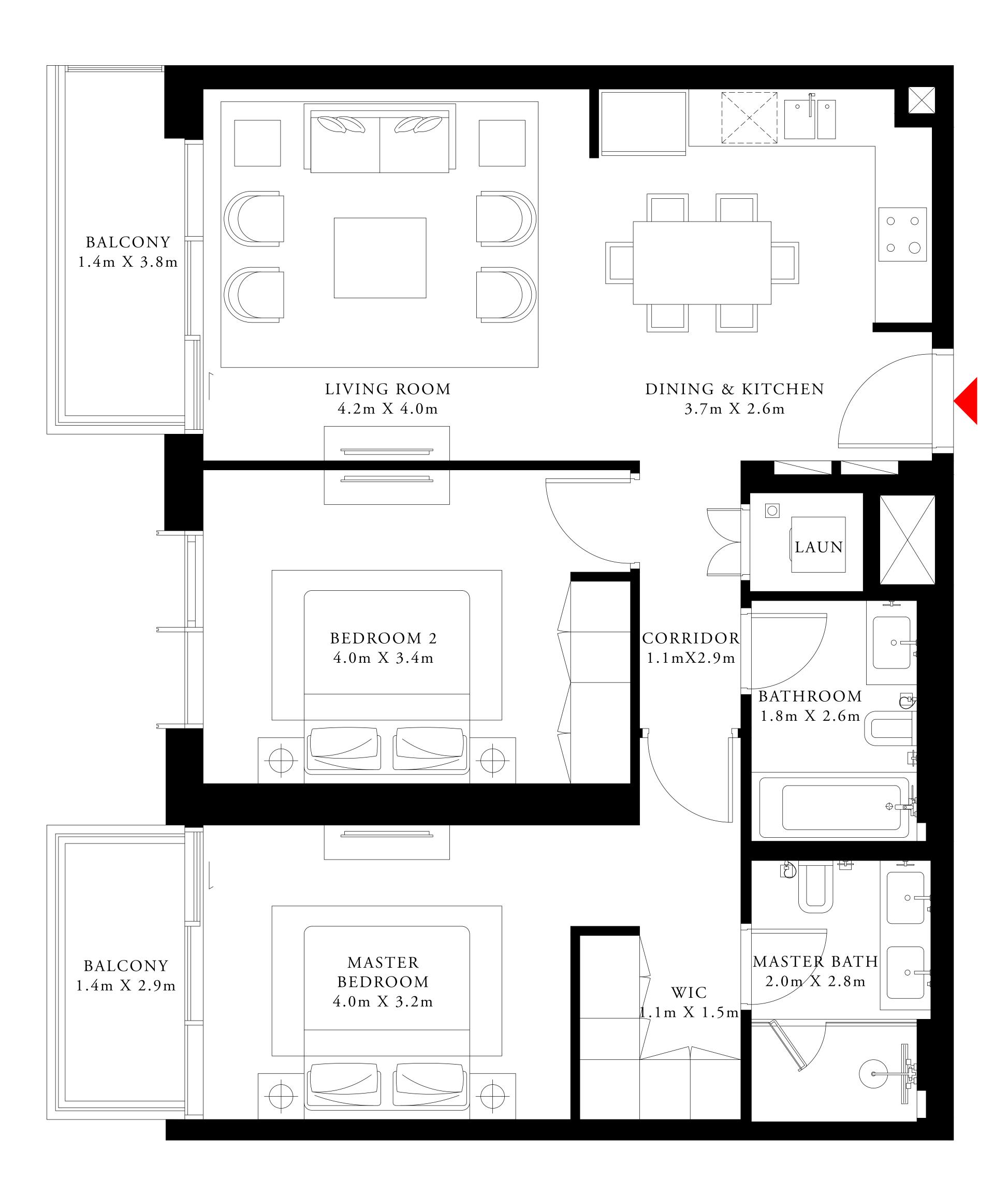
FLOOR PLAN 1. All dimensions are in imperial and metric, and measured from finish to finish excluding construction tolerances. 2. All materials, dimensions, and drawings are approximate only. 3. Information is subject to change without notice, at developer's absolute discretion. 4. Actual area may vary from the stated area. 5. Drawings not to scale. 6. All images used are for illustrative purposes only and do not represent the actual size, features, specifications, fittings, and furnishings. 7. The developer reserves the right to make revisions / alterations, at it's absolute discretion, without any liability whatsoever.

92.63 SQ.M.

10.08 SQ.M.

102.71 SQ.M.

TOWER 1	TOWER 2





BEACH ISLE

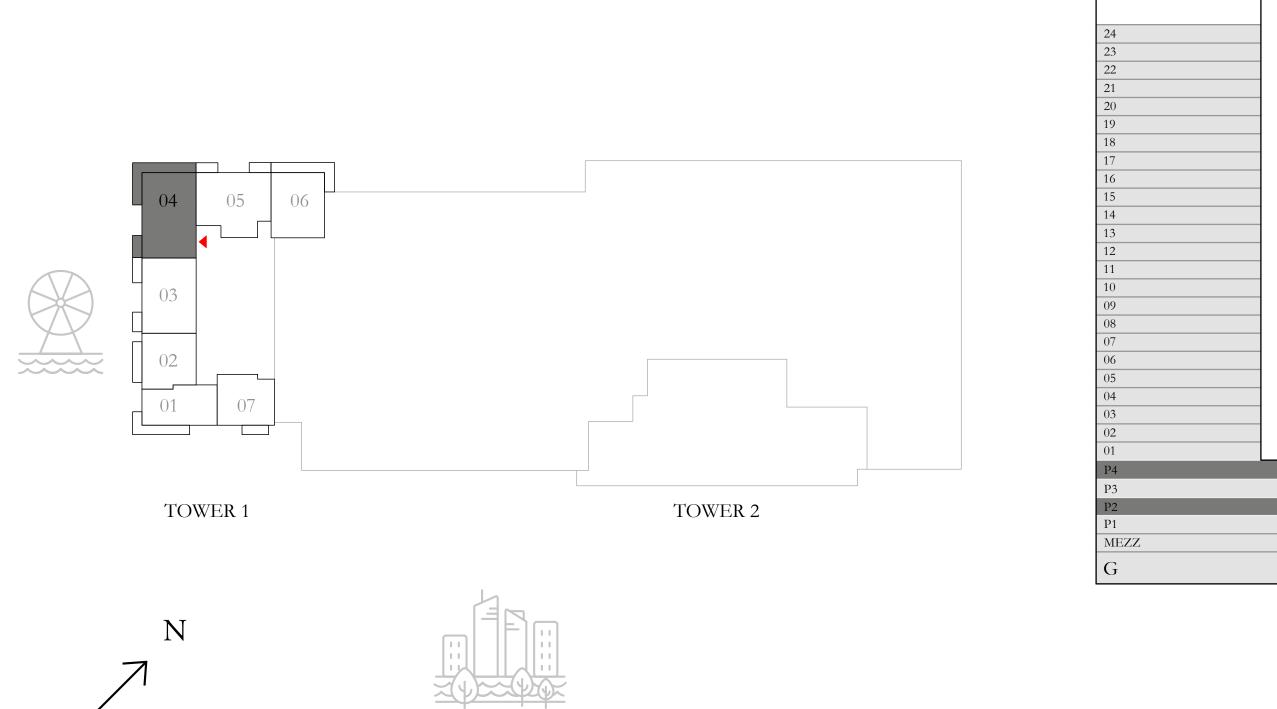
TOWER 1

2 BEDROOM TYPE 2B

PODI	UM 02	UNI	T 04
SUITE AREA	1115.46 SC	Q.FT.]
BALCONY AREA	294.18 SQ	FT.	,
TOTAL AREA	1409.64 SC	Q.FT.	1

	PODIUM 04		UNIT 04
SUITE ARE	ΞA	1115.46 SQ.FT	⊣
BALCONY A	REA	296.33 SQ.FT.	•
TOTAL AR	EA	1411.79 SQ.FT	-

KEY PLAN



FLOOR PLAN 1. All dimensions are in imperial and metric, and measured from finish to finish excluding construction tolerances. 2. All materials, dimensions, and drawings are approximate only. 3. Information is subject to change without notice, at developer's absolute discretion. 4. Actual area may vary from the stated area. 5. Drawings not to scale. 6. All images used are for illustrative purposes only and do not represent the actual size, features, specifications, fittings, and furnishings. 7. The developer reserves the right to make revisions / alterations, at it's absolute discretion, without any liability whatsoever.

103.63 SQ.M.

27.33 SQ.M.

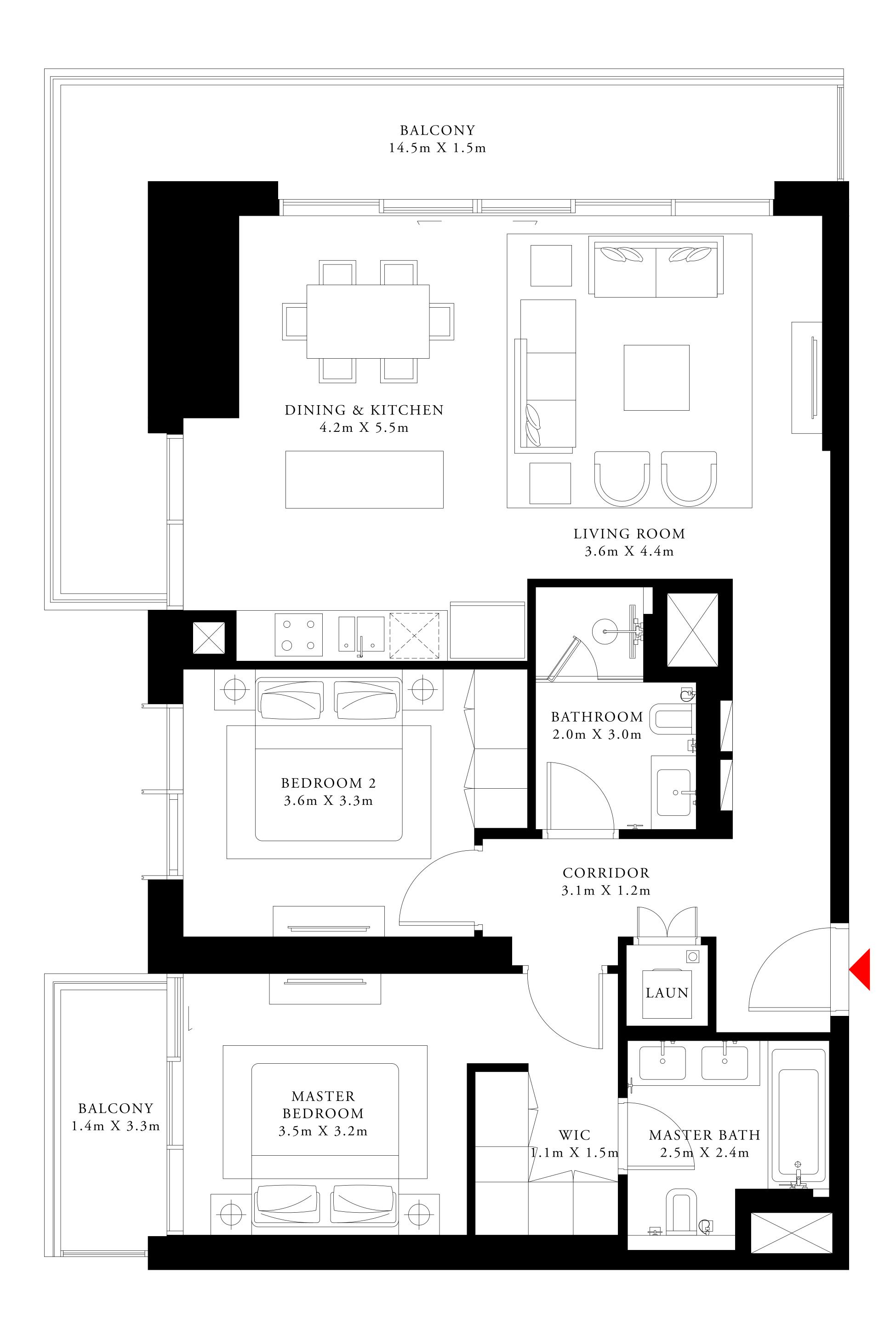
130.96 SQ.M.

103.63 SQ.M.

27.53 SQ.M.

131.16 SQ.M.

TOWER 1	TOWER 2





BEACH ISLE

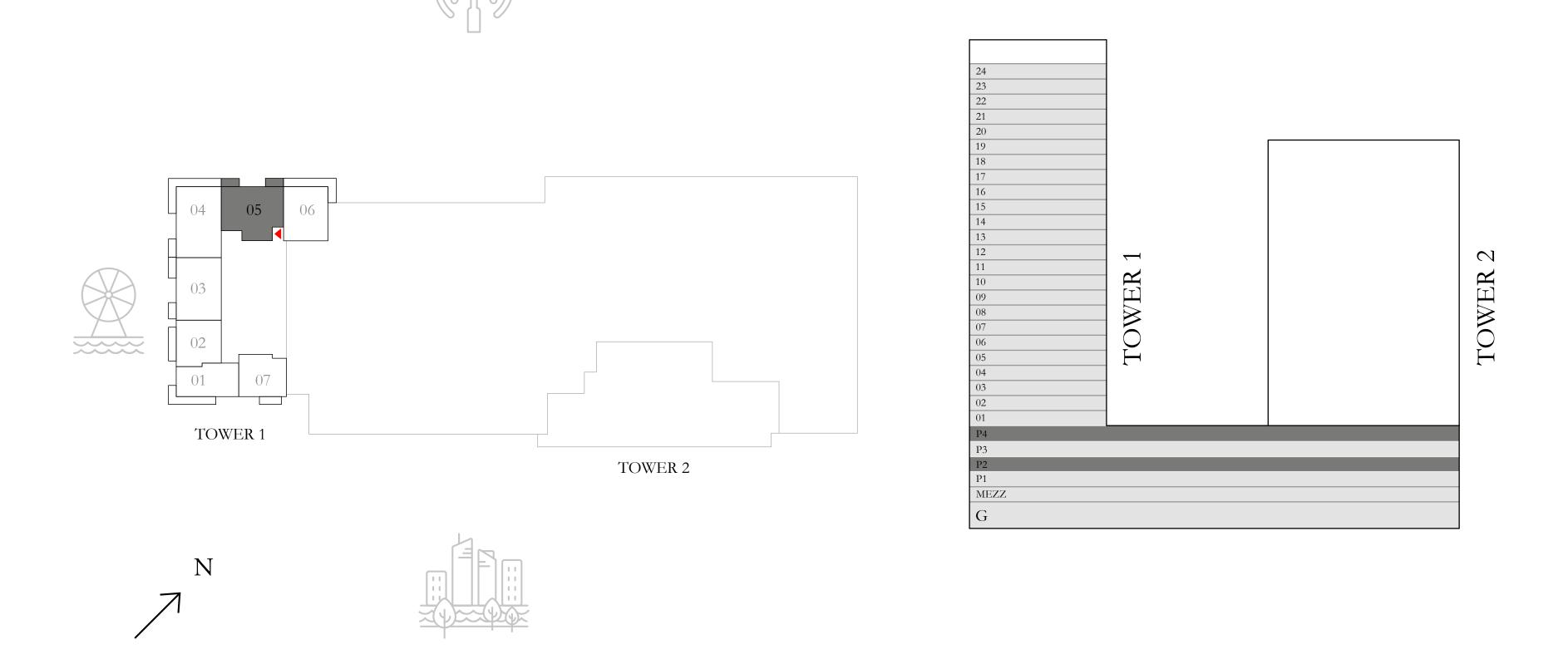
TOWER 1

2 BEDROOM TYPE 3A

PODIUM	02	UNIT 05	
SUITE AREA	1060.68 SQ.F7	- •	
BALCONY AREA	111.30 SQ.FT	•	
TOTAL AREA	1171.98 SQ.F7		1

PODIU	JM 04	UNIT 05
SUITE AREA	1060.68 SQ.	FT.
BALCONY AREA	112.05 SQ.I	FT.
TOTAL AREA	1172.73 SQ.	FT.

KEY PLAN



FLOOR PLAN 1. All dimensions are in imperial and metric, and measured from finish to finish excluding construction tolerances. 2. All materials, dimensions, and drawings are approximate only. 3. Information is subject to change without notice, at developer's absolute discretion. 4. Actual area may vary from the stated area. 5. Drawings not to scale. 6. All images used are for illustrative purposes only and do not represent the actual size, features, specifications, fittings, and furnishings. 7. The developer reserves the right to make revisions / alterations, at it's absolute discretion, without any liability whatsoever.

98.54 SQ.M.

10.34 SQ.M.

108.88 SQ.M.

98.54 SQ.M.

10.41 SQ.M.

108.95 SQ.M.





BEACH ISLE

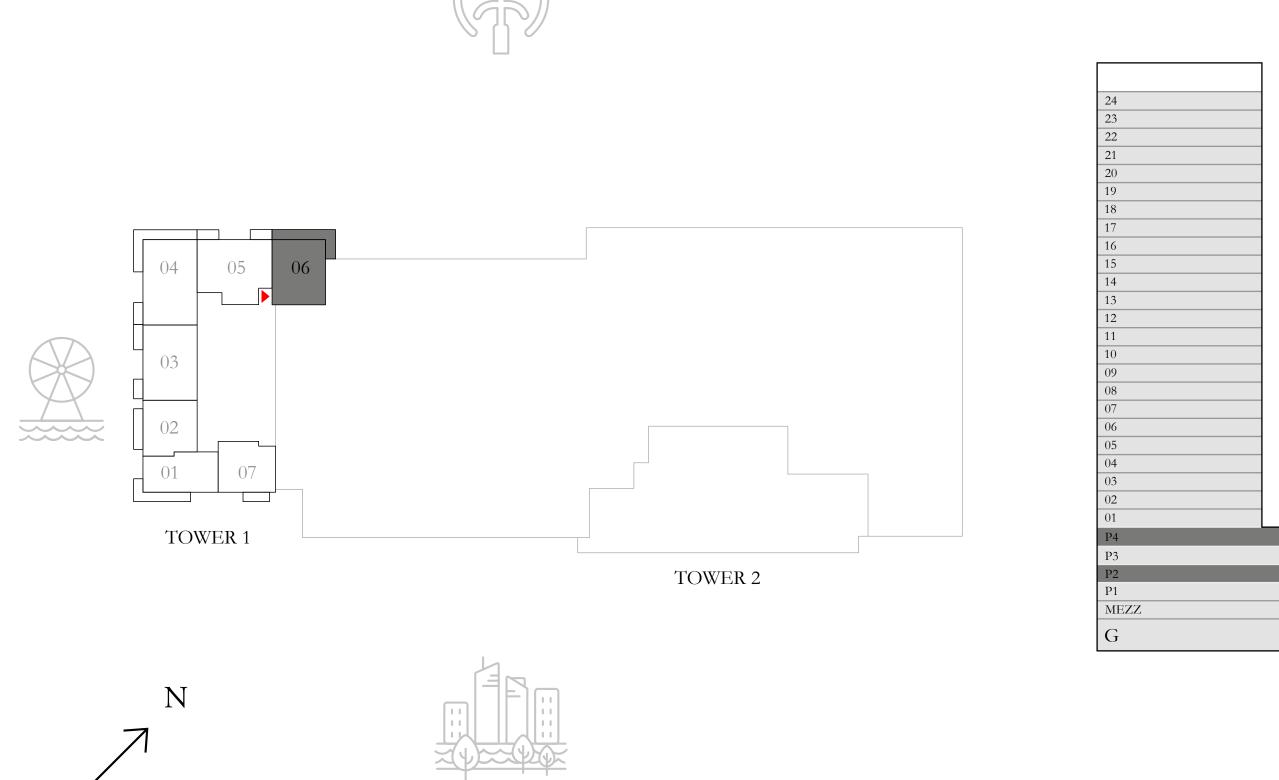
TOWER 1

1 BEDROOM TYPE 4A

PODIU	M 02	UNIT 06
SUITE AREA	849.27 SQ.F	Τ.
BALCONY AREA	213.77 SQ.F	Т.
TOTAL AREA	1063.04 SQ.H	FT.

PODIUN	104	UNIT 06
SUITE AREA	845.40 SQ.F	Γ.
BALCONY AREA	213.99 SQ.F	Г.
TOTAL AREA	1059.39 SQ.F	Τ.

KEY PLAN



FLOOR PLAN 1. All dimensions are in imperial and metric, and measured from finish to finish excluding construction tolerances. 2. All materials, dimensions, and drawings are approximate only. 3. Information is subject to change without notice, at developer's absolute discretion. 4. Actual area may vary from the stated area. 5. Drawings not to scale. 6. All images used are for illustrative purposes only and do not represent the actual size, features, specifications, fittings, and furnishings. 7. The developer reserves the right to make revisions / alterations, at it's absolute discretion, without any liability whatsoever.

78.90 SQ.M.

19.86 SQ.M.

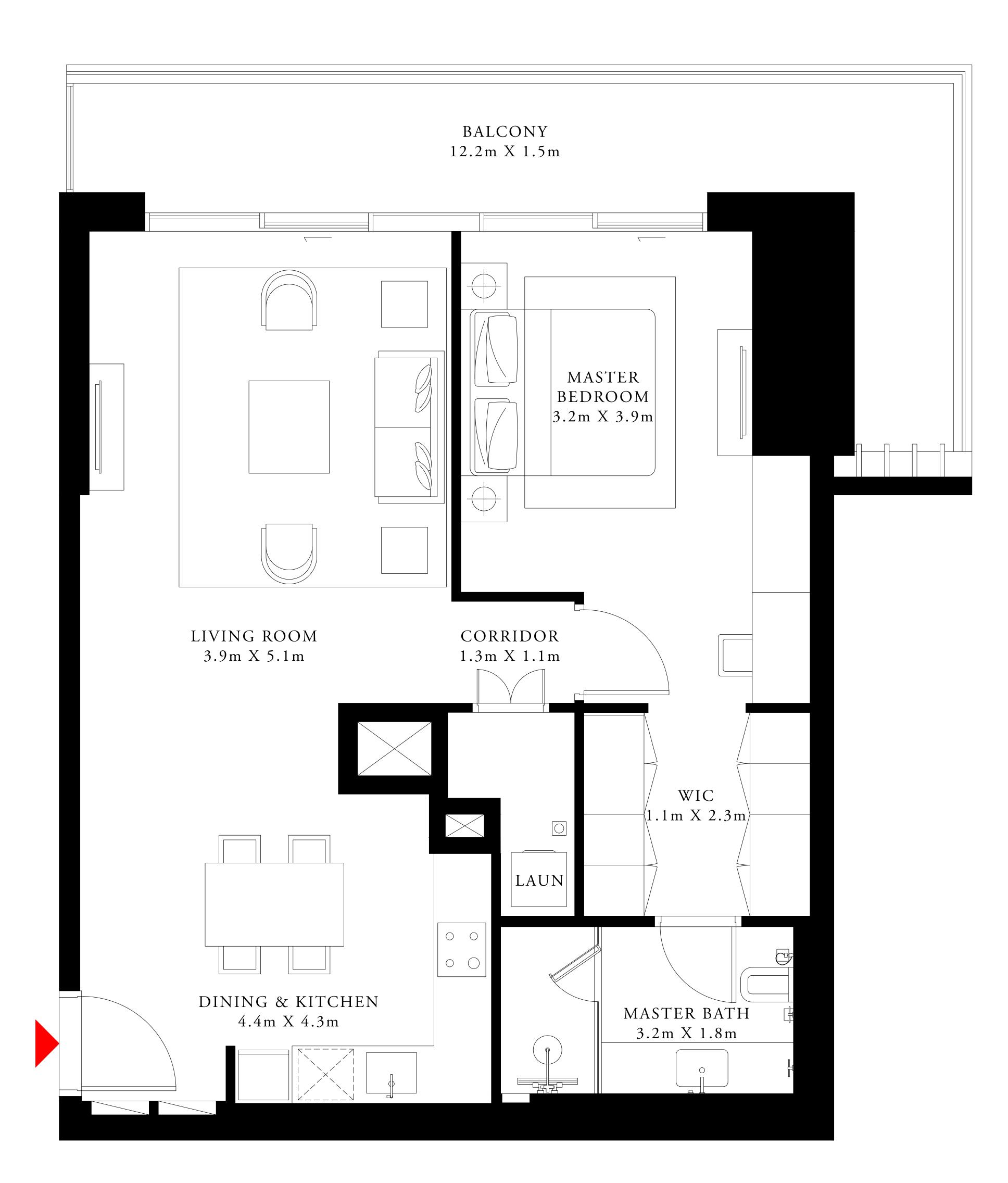
98.76 SQ.M.

78.54 SQ.M.

19.88 SQ.M.

98.42 SQ.M.

TOWER 1	TOWER 2





BEACH ISLE

TOWER 1

1 BEDROOM TYPE 3

PODIUM 02

UNIT 07

SUITE AREA

697.50 SQ.FT.

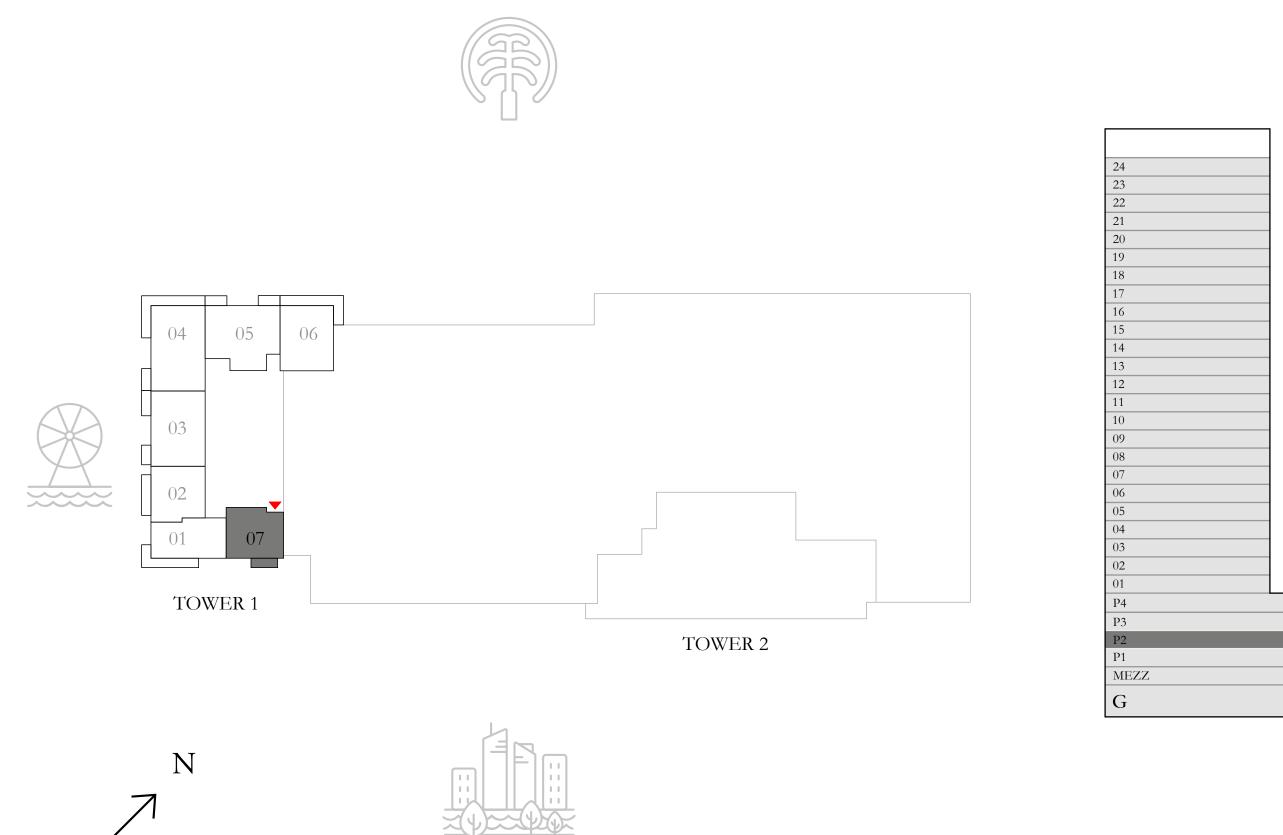
62.97 SQ.FT.

BALCONY AREA

TOTAL AREA

760.47 SQ.FT.

KEY PLAN



FLOOR PLAN 1. All dimensions are in imperial and metric, and measured from finish to finish excluding construction tolerances. 2. All materials, dimensions, and drawings are approximate only. 3. Information is subject to change without notice, at developer's absolute discretion. 4. Actual area may vary from the stated area. 5. Drawings not to scale. 6. All images used are for illustrative purposes only and do not represent the actual size, features, specifications, fittings, and furnishings. 7. The developer reserves the right to make revisions / alterations, at it's absolute discretion, without any liability whatsoever.

64.80 SQ.M.

5.85 SQ.M.

70.65 SQ.M.

TOWER 1	TOWER 2
	1





BEACH ISLE

TOWER 1

BEDROOM TYPE 3B

PODIUM 03

UNIT 07

SUITE AREA

691.69 SQ.FT.

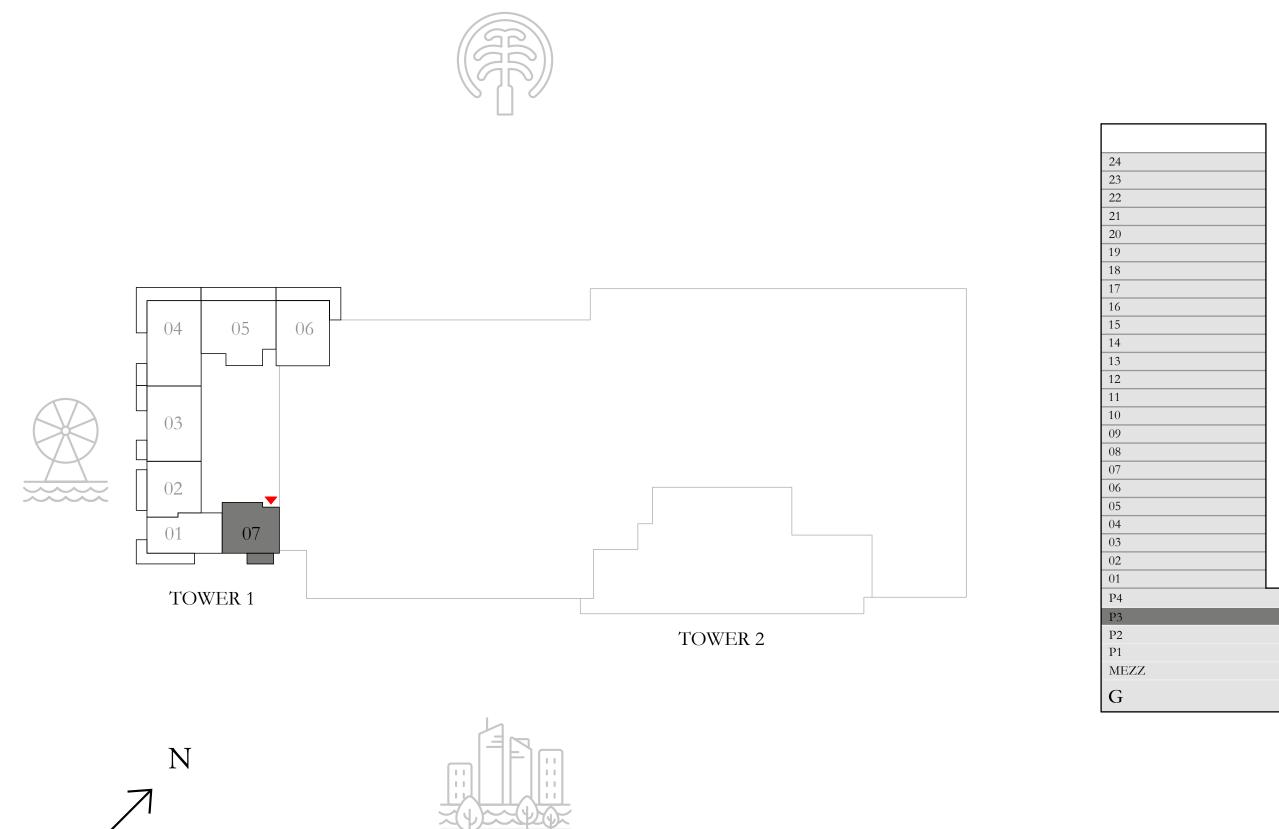
BALCONY AREA

71.69 SQ.FT.

763.38 SQ.FT.

TOTAL AREA

KEY PLAN



FLOOR PLAN 1. All dimensions are in imperial and metric, and measured from finish to finish excluding construction tolerances. 2. All materials, dimensions, and drawings are approximate only. 3. Information is subject to change without notice, at developer's absolute discretion. 4. Actual area may vary from the stated area. 5. Drawings not to scale. 6. All images used are for illustrative purposes only and do not represent the actual size, features, specifications, fittings, and furnishings. 7. The developer reserves the right to make revisions / alterations, at it's absolute discretion, without any liability whatsoever.

64.26 SQ.M.

6.66 SQ.M.

70.92 SQ.M.

TOWER 1	TOWER 2





BEACH ISLE

TOWER 1

1 BEDROOM TYPE 3C

PODIUM 04

UNIT 07

SUITE AREA

696.53 SQ.FT.

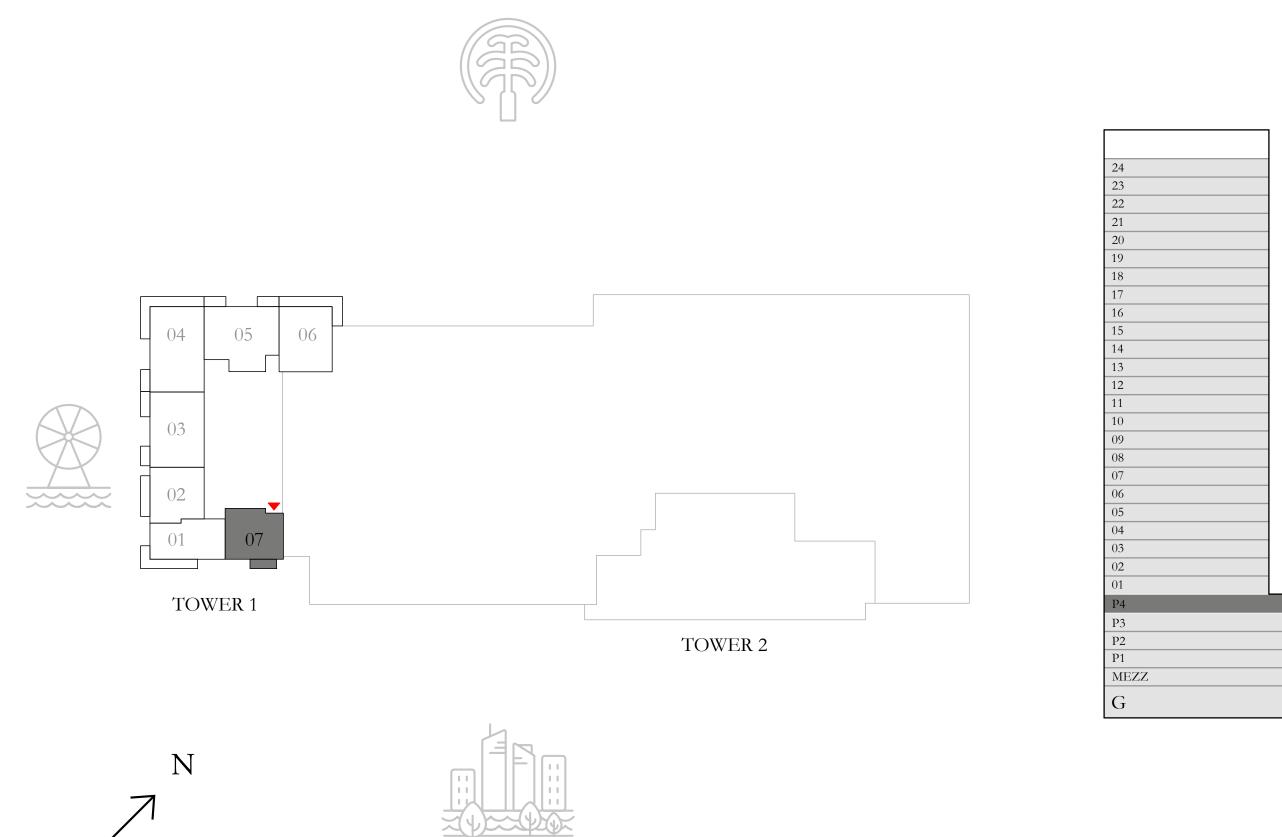
62.97 SQ.FT.

BALCONY AREA

TOTAL AREA

759.50 SQ.FT.

KEY PLAN



FLOOR PLAN 1. All dimensions are in imperial and metric, and measured from finish to finish excluding construction tolerances. 2. All materials, dimensions, and drawings are approximate only. 3. Information is subject to change without notice, at developer's absolute discretion. 4. Actual area may vary from the stated area. 5. Drawings not to scale. 6. All images used are for illustrative purposes only and do not represent the actual size, features, specifications, fittings, and furnishings. 7. The developer reserves the right to make revisions / alterations, at it's absolute discretion, without any liability whatsoever.

64.71 SQ.M.

5.85 SQ.M.

70.56 SQ.M.

TOWER 1	TOWER 2





BEACH ISLE

TOWER 1

2 BEDROOM TYPE 4

LEVEL 01

UNIT 06

SUITE AREA

1161.96 SQ.FT.

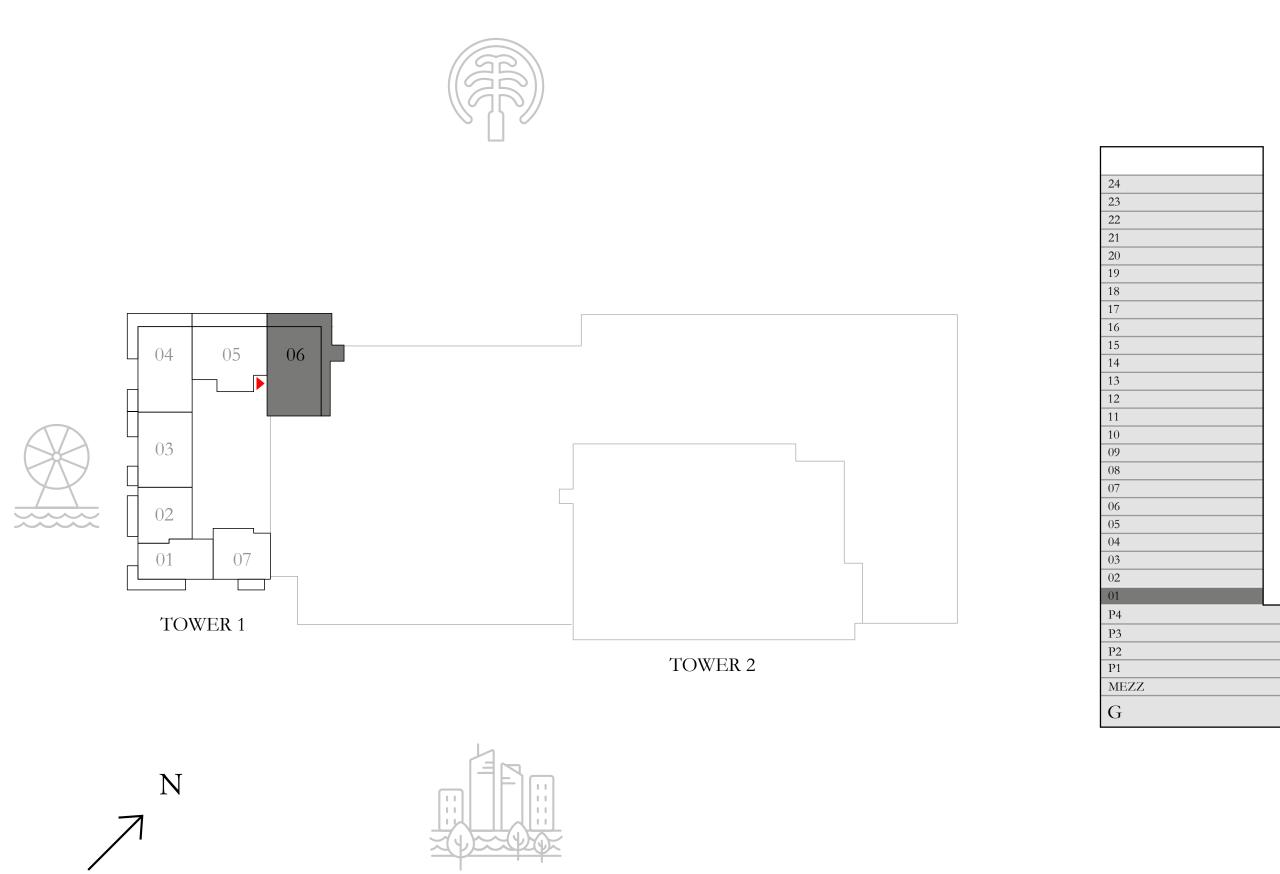
BALCONY AREA

TOTAL AREA

KEY PLAN

495.46 SQ.FT.

1657.42 SQ.FT.



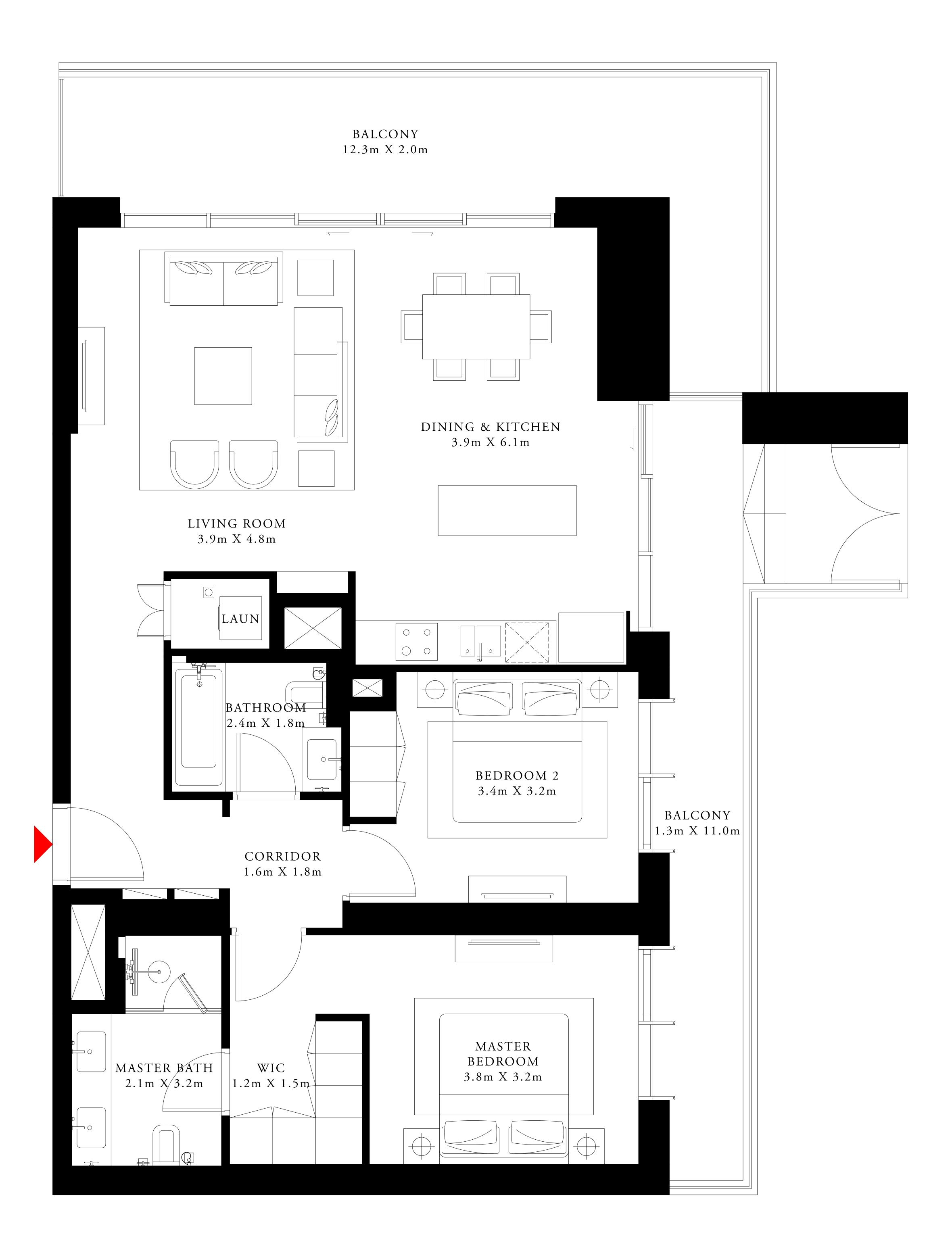
FLOOR PLAN 1. All dimensions are in imperial and metric, and measured from finish to finish excluding construction tolerances. 2. All materials, dimensions, and drawings are approximate only. 3. Information is subject to change without notice, at developer's absolute discretion. 4. Actual area may vary from the stated area. 5. Drawings not to scale. 6. All images used are for illustrative purposes only and do not represent the actual size, features, specifications, fittings, and furnishings. 7. The developer reserves the right to make revisions / alterations, at it's absolute discretion, without any liability whatsoever.

107.95 SQ.M.

46.03 SQ.M.

153.98 SQ.M.

TOWER 1	TOWER 2





BEACH ISLE

TOWER 1

1 BEDROOM TYPE 1

LEVEL 02-03 LEVEL 05-07 LEVEL 09-10 LEVEL 12-14 LEVEL 16-17

UNIT 01

SUITE AREA

693.95 SQ.FT.

BALCONY AREA

170.50 SQ.FT.

TOTAL AREA

864.45 SQ.FT.

KEY PLAN

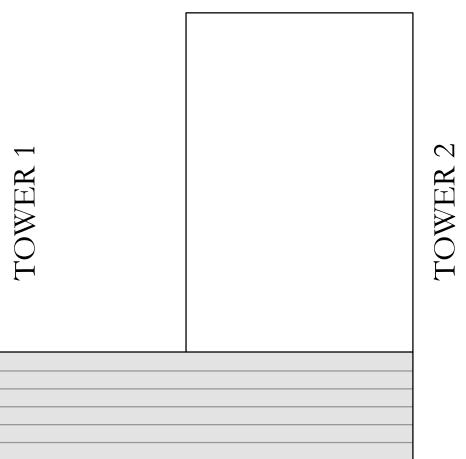
04 03 Ν

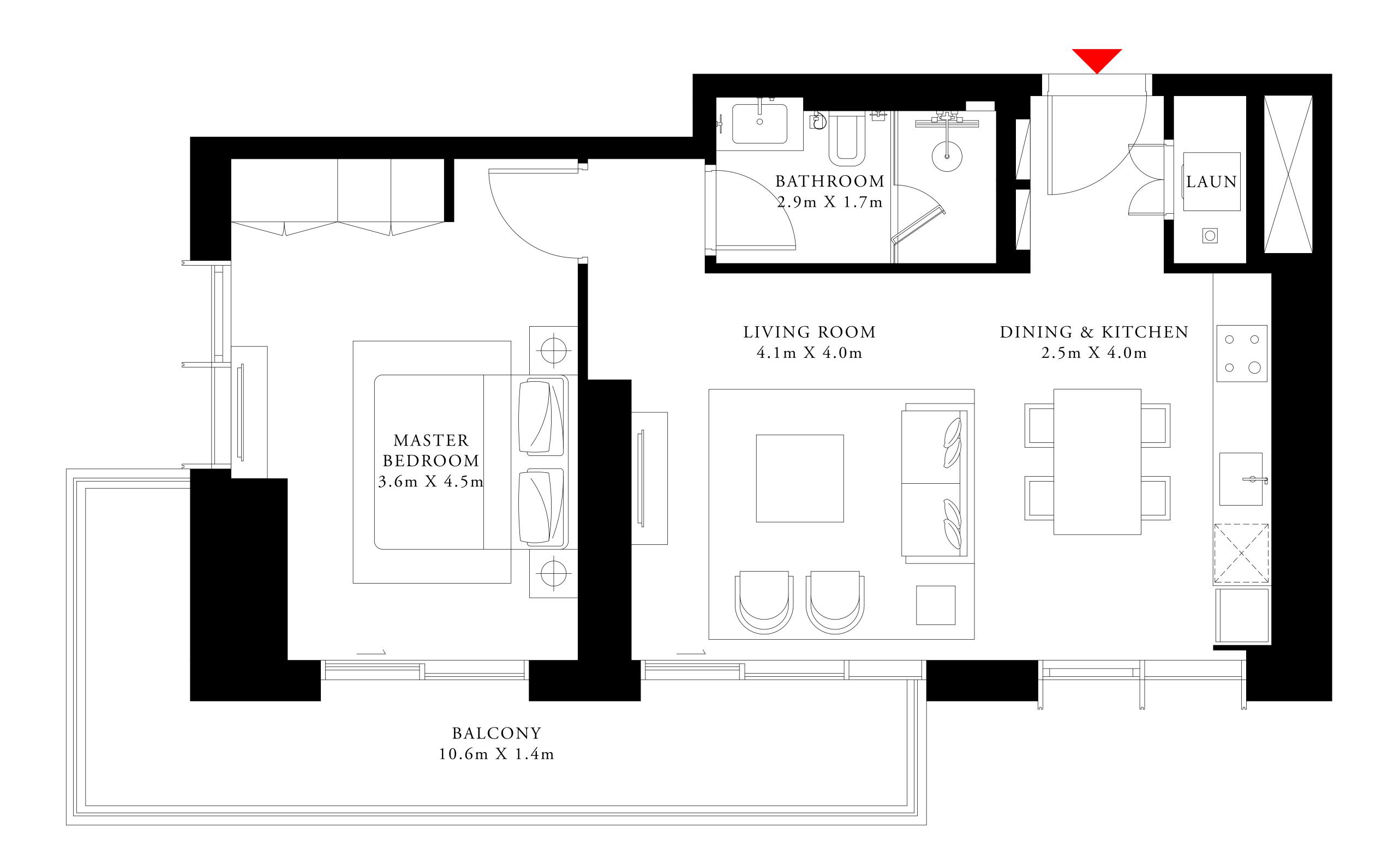
FLOOR PLAN 1. All dimensions are in imperial and metric, and measured from finish to finish excluding construction tolerances. 2. All materials, dimensions, and drawings are approximate only. 3. Information is subject to change without notice, at developer's absolute discretion. 4. Actual area may vary from the stated area. 5. Drawings not to scale. 6. All images used are for illustrative purposes only and do not represent the actual size, features, specifications, fittings, and furnishings. 7. The developer reserves the right to make revisions / alterations, at it's absolute discretion, without any liability whatsoever.

64.47 SQ.M.

15.84 SQ.M.

80.31 SQ.M.







BEACH ISLE

TOWER 1

1 BEDROOM TYPE 2

LEVEL 02-03 LEVEL 05-07 LEVEL 09-10 LEVEL 12-14 LEVEL 16-17

UNIT 02

SUITE AREA

709.99 SQ.FT.

BALCONY AREA

97.63 SQ.FT.

TOTAL AREA

807.62 SQ.FT.

KEY PLAN


FLOOR PLAN 1. All dimensions are in imperial and metric, and measured from finish to finish excluding construction tolerances. 2. All materials, dimensions, and drawings are approximate only. 3. Information is subject to change without notice, at developer's absolute discretion. 4. Actual area may vary from the stated area. 5. Drawings not to scale. 6. All images used are for illustrative purposes only and do not represent the actual size, features, specifications, fittings, and furnishings. 7. The developer reserves the right to make revisions / alterations, at it's absolute discretion, without any liability whatsoever.

65.96 SQ.M.

9.07 SQ.M.

75.03 SQ.M.

TOWER 1	TOWER 2





BEACH ISLE

TOWER 1

2 BEDROOM TYPE 1

LEVEL 02-03 LEVEL 05-07 LEVEL 09-10 LEVEL 12-14 LEVEL 16-17

UNIT 03

SUITE AREA

996.42 SQ.FT.

BALCONY AREA

TOTAL AREA

1103.31 SQ.FT.

106.89 SQ.FT.

KEY PLAN


FLOOR PLAN 1. All dimensions are in imperial and metric, and measured from finish to finish excluding construction tolerances. 2. All materials, dimensions, and drawings are approximate only. 3. Information is subject to change without notice, at developer's absolute discretion. 4. Actual area may vary from the stated area. 5. Drawings not to scale. 6. All images used are for illustrative purposes only and do not represent the actual size, features, specifications, fittings, and furnishings. 7. The developer reserves the right to make revisions / alterations, at it's absolute discretion, without any liability whatsoever.

92.57 SQ.M.

9.93 SQ.M.

102.50 SQ.M.

TOWER 1	TOWER 2





BEACH ISLE

TOWER 1

2 BEDROOM TYPE 2B

LEVEL 02-03 LEVEL 05-07 LEVEL 09-10 LEVEL 12-14 LEVEL 16-17

UNIT 04

SUITE AREA

1114.39 SQ.FT.

BALCONY AREA

TOTAL AREA

1406.41 SQ.FT.

292.02 SQ.FT.

KEY PLAN

05 06 Ν

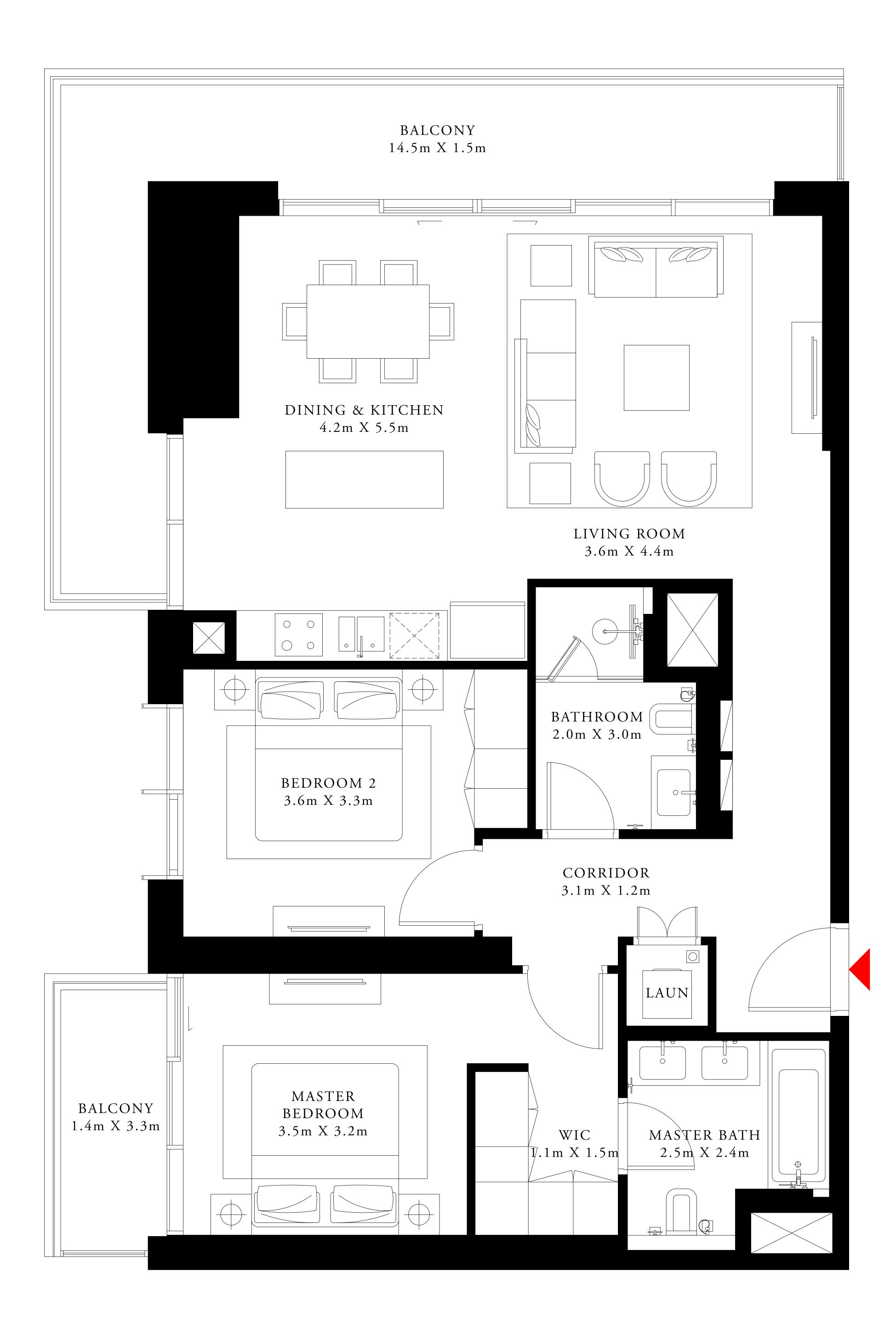
FLOOR PLAN 1. All dimensions are in imperial and metric, and measured from finish to finish excluding construction tolerances. 2. All materials, dimensions, and drawings are approximate only. 3. Information is subject to change without notice, at developer's absolute discretion. 4. Actual area may vary from the stated area. 5. Drawings not to scale. 6. All images used are for illustrative purposes only and do not represent the actual size, features, specifications, fittings, and furnishings. 7. The developer reserves the right to make revisions / alterations, at it's absolute discretion, without any liability whatsoever.

103.53 SQ.M.

27.13 SQ.M.

130.66 SQ.M.

TOWER 1	TOWER 2





BEACH ISLE

TOWER 1

2 BEDROOM TYPE 3A

LEVEL 02-03 LEVEL 05-07 LEVEL 09-10 LEVEL 12-14 LEVEL 16-17

UNIT 05

SUITE AREA 1055.51 SQ.FT. BALCONY AREA 110.55 SQ.FT. 10.27 SQ.M.

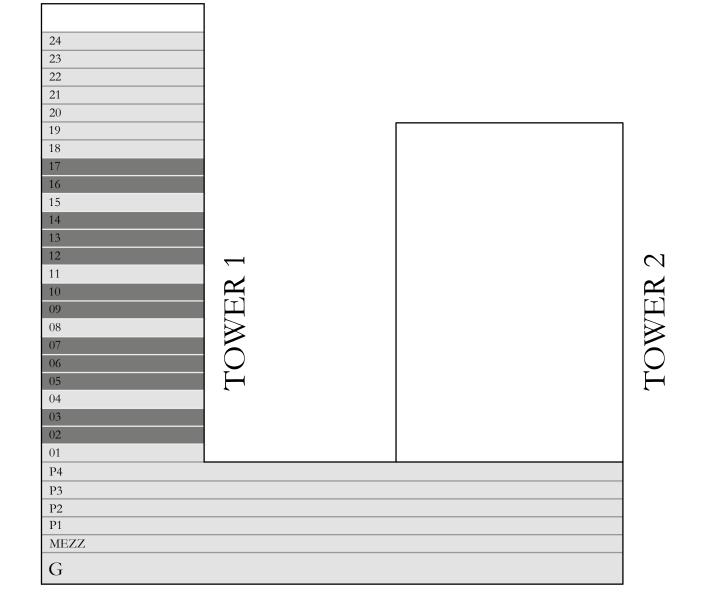
1166.06 SQ.FT.

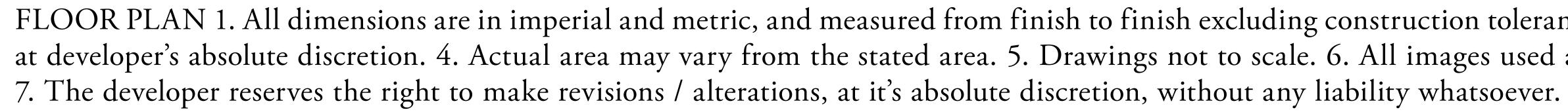
KEY PLAN

TOTAL AREA

04 ◀ 06

Ν





98.06 SQ.M.

108.33 SQ.M.

KEY SECTION

FLOOR PLAN 1. All dimensions are in imperial and metric, and measured from finish to finish excluding construction tolerances. 2. All materials, dimensions, and drawings are approximate only. 3. Information is subject to change without notice, at developer's absolute discretion. 4. Actual area may vary from the stated area. 5. Drawings not to scale. 6. All images used are for illustrative purposes only and do not represent the actual size, features, specifications, fittings, and furnishings.





BEACH ISLE

TOWER 1

3 BEDROOM TYPE 4

LEVEL 02-03 LEVEL 05-07 LEVEL 09-10 LEVEL 12-14 LEVEL 16-17

UNIT 06

	SUITE AREA	1486.28 SQ.FT.	1
	BALCONY AREA	308.28 SQ.FT.	
_	TOTAL AREA	1794.56 SQ.FT.	1

KEY PLAN

04Ν

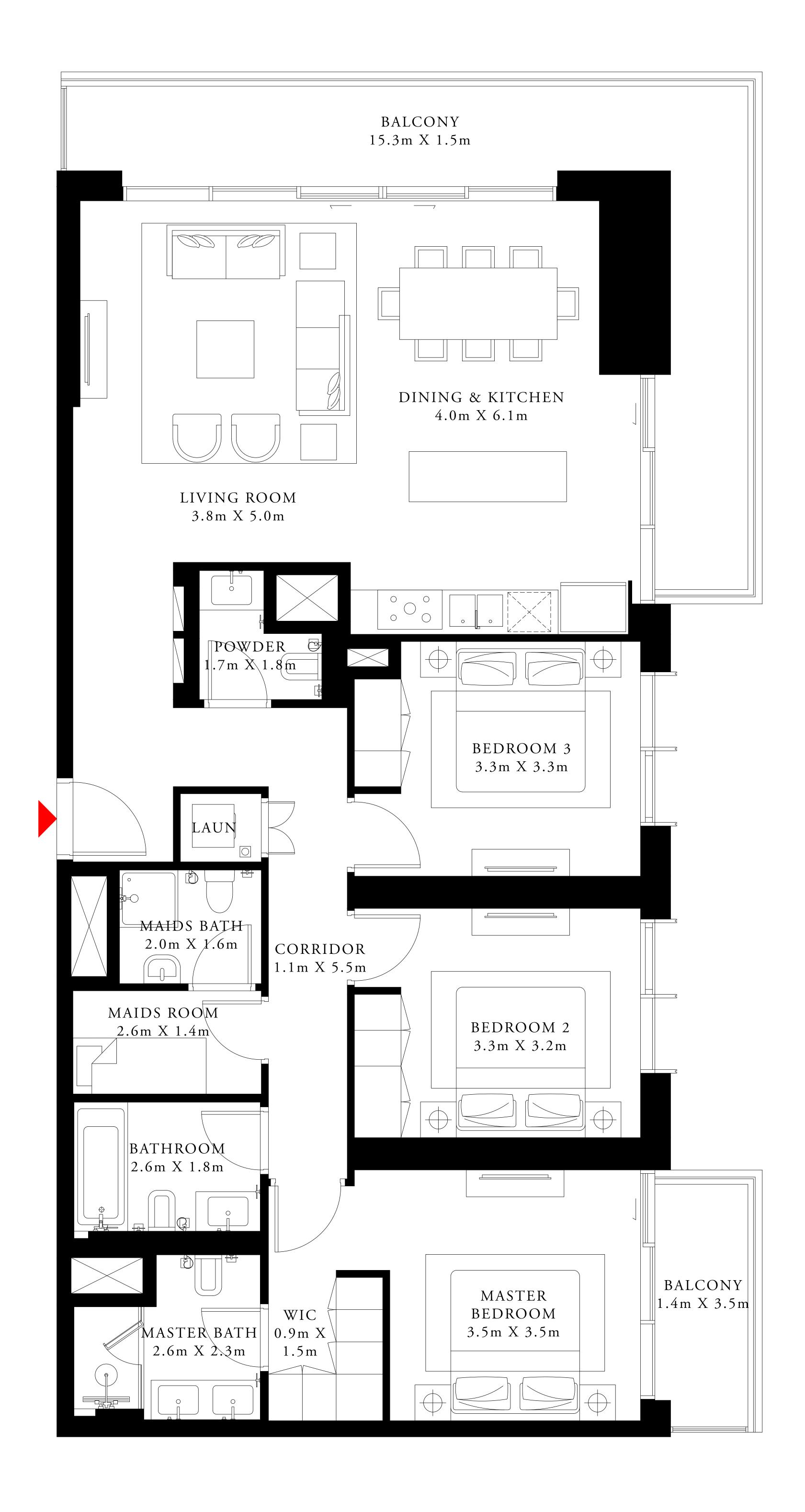
FLOOR PLAN 1. All dimensions are in imperial and metric, and measured from finish to finish excluding construction tolerances. 2. All materials, dimensions, and drawings are approximate only. 3. Information is subject to change without notice, at developer's absolute discretion. 4. Actual area may vary from the stated area. 5. Drawings not to scale. 6. All images used are for illustrative purposes only and do not represent the actual size, features, specifications, fittings, and furnishings. 7. The developer reserves the right to make revisions / alterations, at it's absolute discretion, without any liability whatsoever.

138.08 SQ.M.

28.64 SQ.M.

166.72 SQ.M.

TOWER 1	TOWER 2





BEACH ISLE

TOWER 1

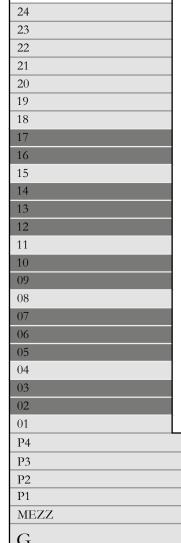
2 BEDROOM TYPE 5

LEVEL 02-03 LEVEL 05-07 LEVEL 09-10 LEVEL 12-14 LEVEL 16-17

UNIT 07

SUITE AREA	1055.29 SQ.FT.	
BALCONY AREA	106.24 SQ.FT.	
TOTAL AREA	1161.53 SQ.FT.	-

KEY PLAN



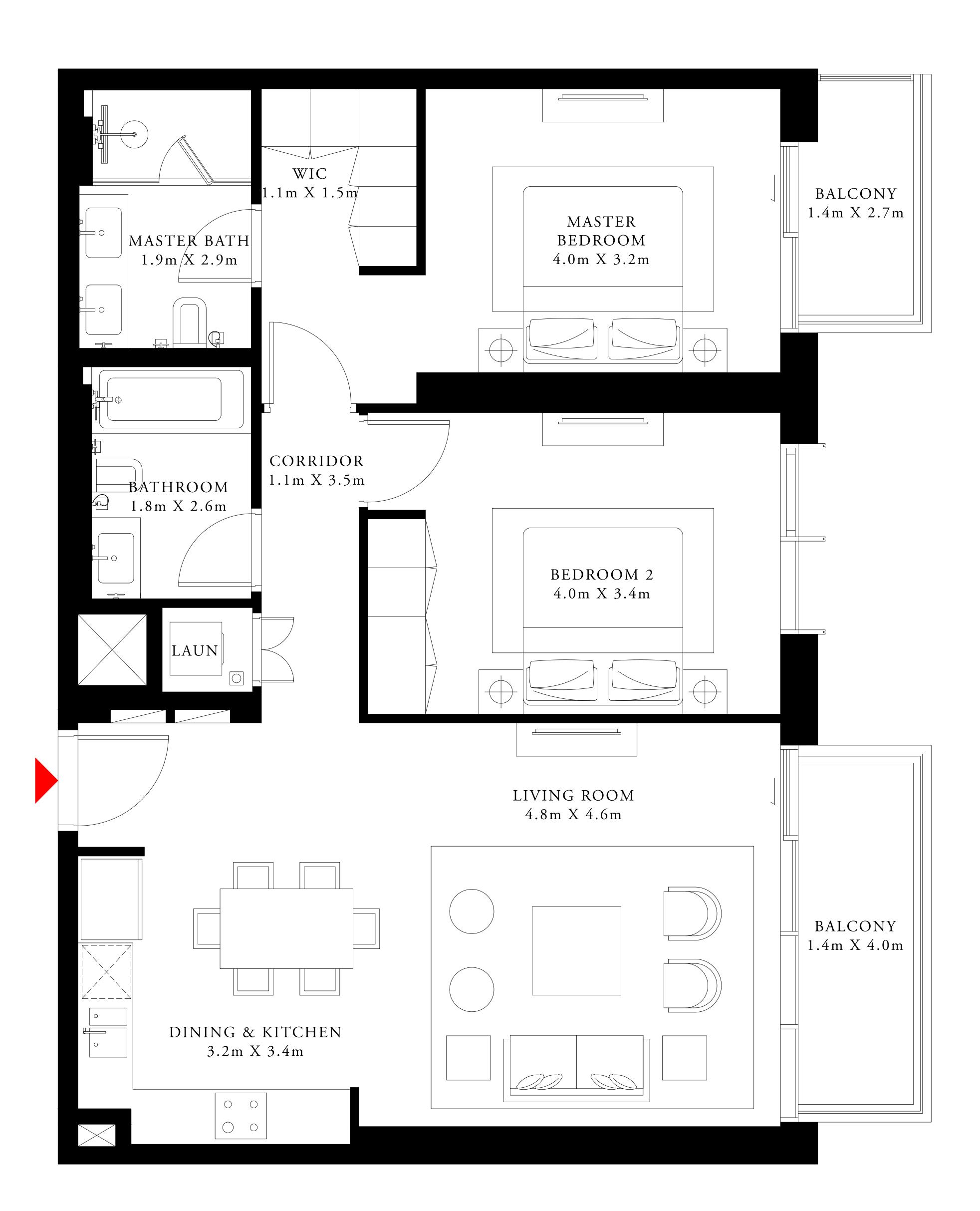
FLOOR PLAN 1. All dimensions are in imperial and metric, and measured from finish to finish excluding construction tolerances. 2. All materials, dimensions, and drawings are approximate only. 3. Information is subject to change without notice, at developer's absolute discretion. 4. Actual area may vary from the stated area. 5. Drawings not to scale. 6. All images used are for illustrative purposes only and do not represent the actual size, features, specifications, fittings, and furnishings. 7. The developer reserves the right to make revisions / alterations, at it's absolute discretion, without any liability whatsoever.

98.04 SQ.M.

9.87 SQ.M.

107.91 SQ.M.

TOWER 1	TOWER 2





BEACH ISLE

TOWER 1

1 BEDROOM TYPE 5

LEVEL 02-03 LEVEL 05-07 LEVEL 09-10 LEVEL 12-14 LEVEL 16-17

UNIT 08

SUITE AREA

728.07 SQ.FT.

175.56 SQ.FT.

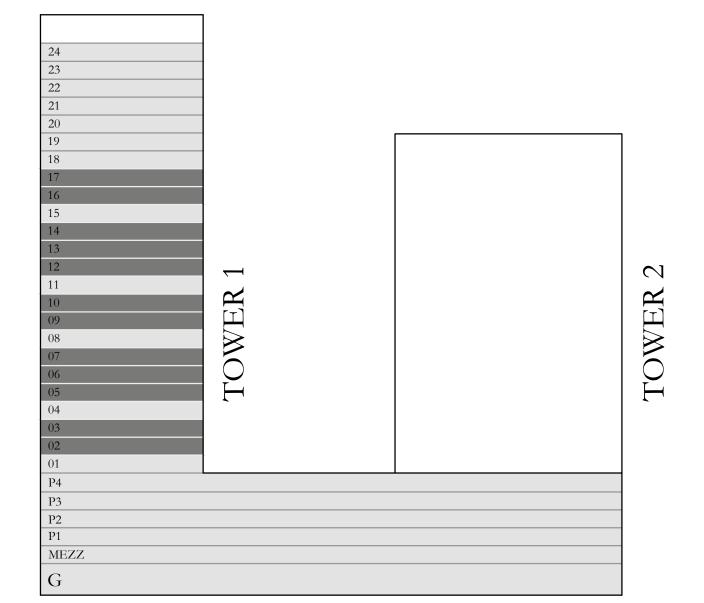
BALCONY AREA

TOTAL AREA

903.63 SQ.FT.

KEY PLAN

04 03 Ν

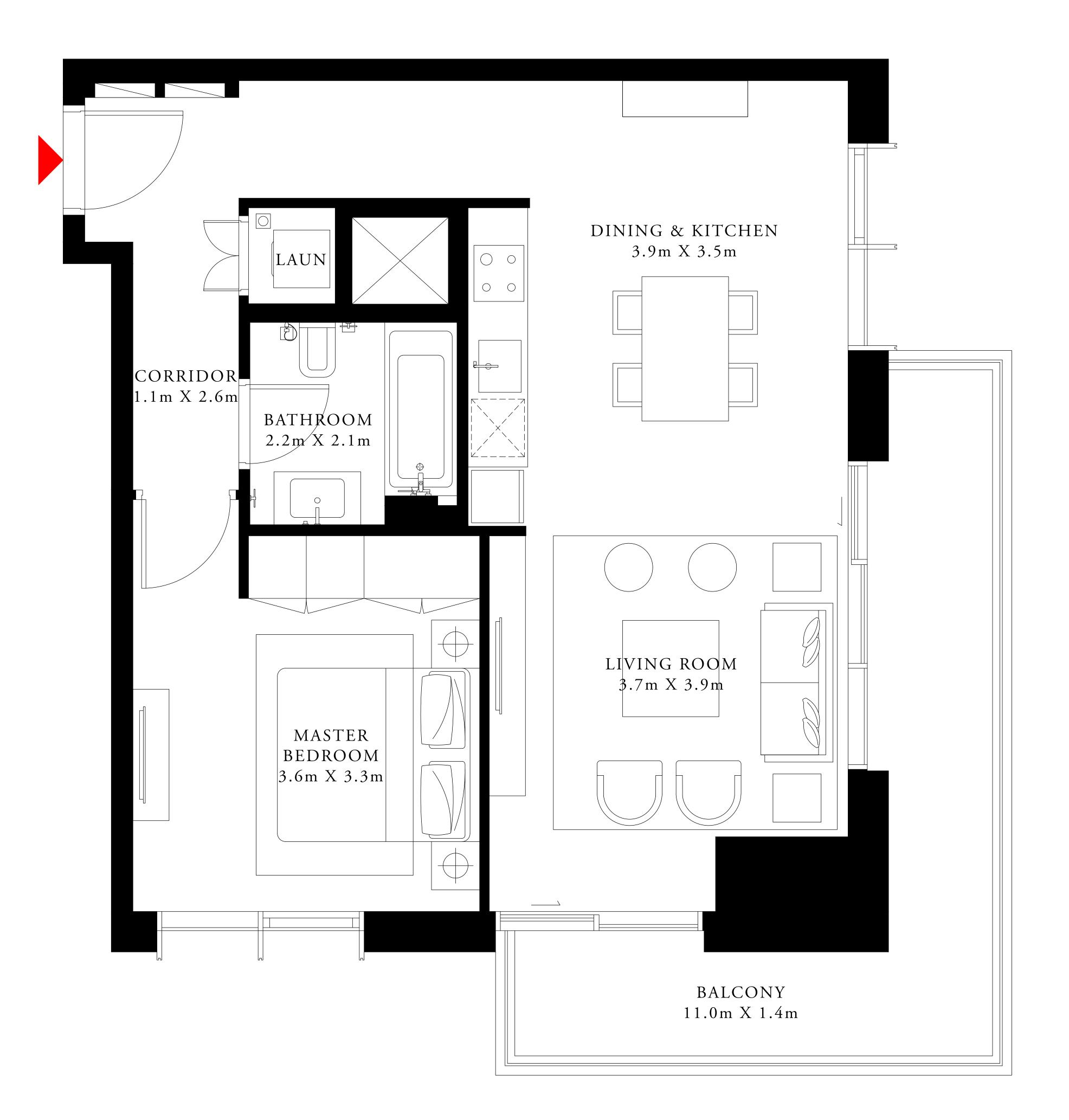


FLOOR PLAN 1. All dimensions are in imperial and metric, and measured from finish to finish excluding construction tolerances. 2. All materials, dimensions, and drawings are approximate only. 3. Information is subject to change without notice, at developer's absolute discretion. 4. Actual area may vary from the stated area. 5. Drawings not to scale. 6. All images used are for illustrative purposes only and do not represent the actual size, features, specifications, fittings, and furnishings. 7. The developer reserves the right to make revisions / alterations, at it's absolute discretion, without any liability whatsoever.

67.64 SQ.M.

16.31 SQ.M.

83.95 SQ.M.





BEACH ISLE

TOWER 1

1 BEDROOM TYPE 3

LEVEL 02-03 LEVEL 05-07 LEVEL 09-10 LEVEL 12-14 LEVEL 16-17

UNIT 09

SUITE AREA

696.10 SQ.FT.


62.11 SQ.FT.

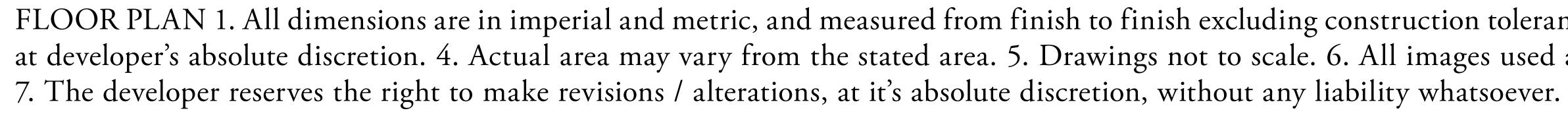
BALCONY AREA

TOTAL AREA

758.21 SQ.FT.

KEY PLAN





64.67 SQ.M.

5.77 SQ.M.

70.44 SQ.M.

KEY SECTION

TOWER 1	TOWER 2

FLOOR PLAN 1. All dimensions are in imperial and metric, and measured from finish to finish excluding construction tolerances. 2. All materials, dimensions, and drawings are approximate only. 3. Information is subject to change without notice, at developer's absolute discretion. 4. Actual area may vary from the stated area. 5. Drawings not to scale. 6. All images used are for illustrative purposes only and do not represent the actual size, features, specifications, fittings, and furnishings.





BEACH ISLE

TOWER 1

1 BEDROOM TYPE 1A

LEVEL 04 LEVEL 08 LEVEL 11 LEVEL 15 LEVEL 18

UNIT 01

693.95 SQ.FT. 64.47 SQ.M. SUITE AREA 196.98 SQ.FT. 18.30 SQ.M. BALCONY AREA 82.77 SQ.M. TOTAL AREA 890.93 SQ.FT.

KEY PLAN

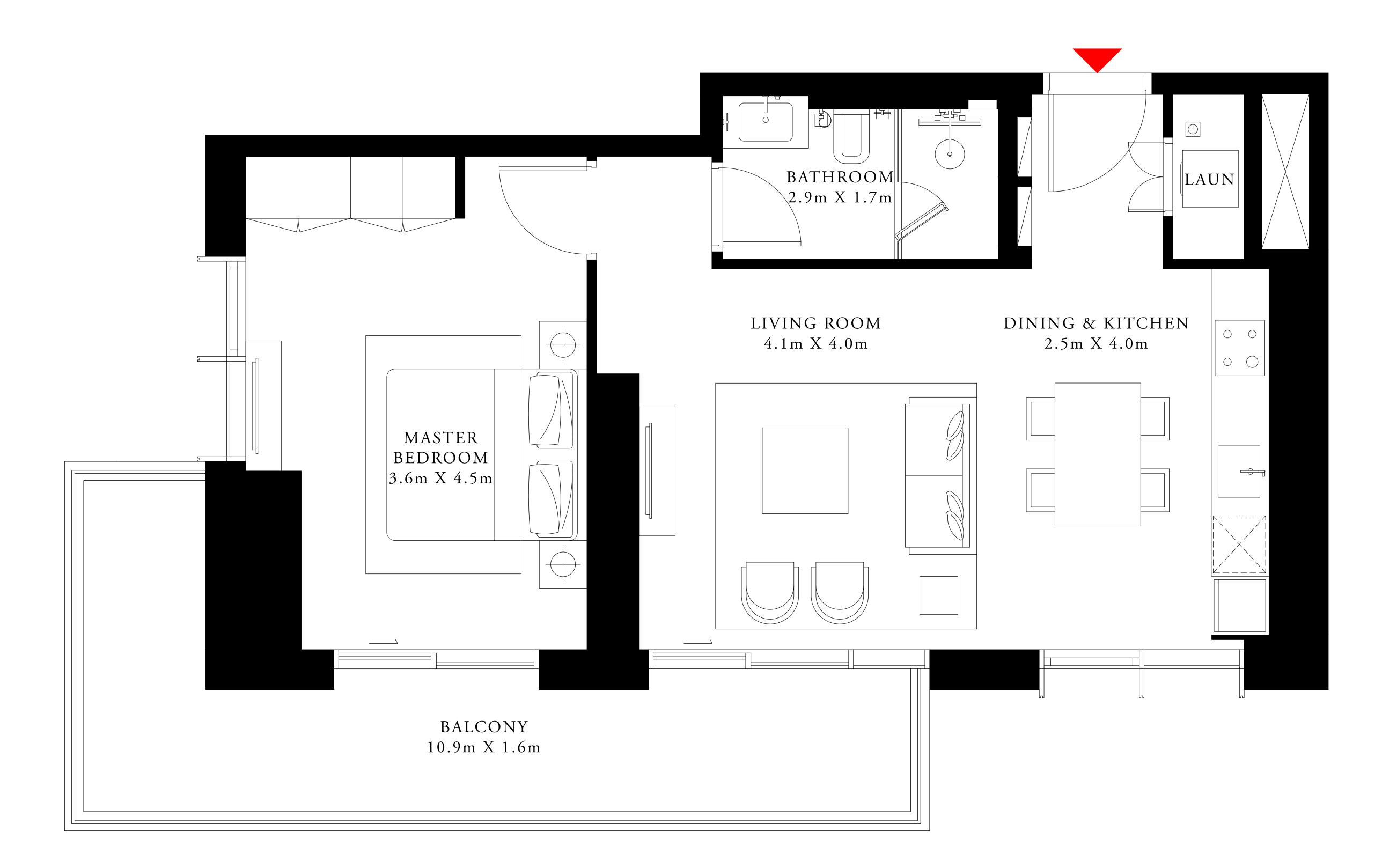
04 03



Ν

FLOOR PLAN 1. All dimensions are in imperial and metric, and measured from finish to finish excluding construction tolerances. 2. All materials, dimensions, and drawings are approximate only. 3. Information is subject to change without notice, at developer's absolute discretion. 4. Actual area may vary from the stated area. 5. Drawings not to scale. 6. All images used are for illustrative purposes only and do not represent the actual size, features, specifications, fittings, and furnishings. 7. The developer reserves the right to make revisions / alterations, at it's absolute discretion, without any liability whatsoever.

TOWER 1	TOWER 2





BEACH ISLE

TOWER 1

1 BEDROOM TYPE 6

LEVEL 04 LEVEL 08 LEVEL 11 LEVEL 15 LEVEL 18

UNIT 02

SUITE AREA

711.17 SQ.FT.

109.68 SQ.FT.


BALCONY AREA

TOTAL AREA

820.85 SQ.FT.

KEY PLAN

Ν



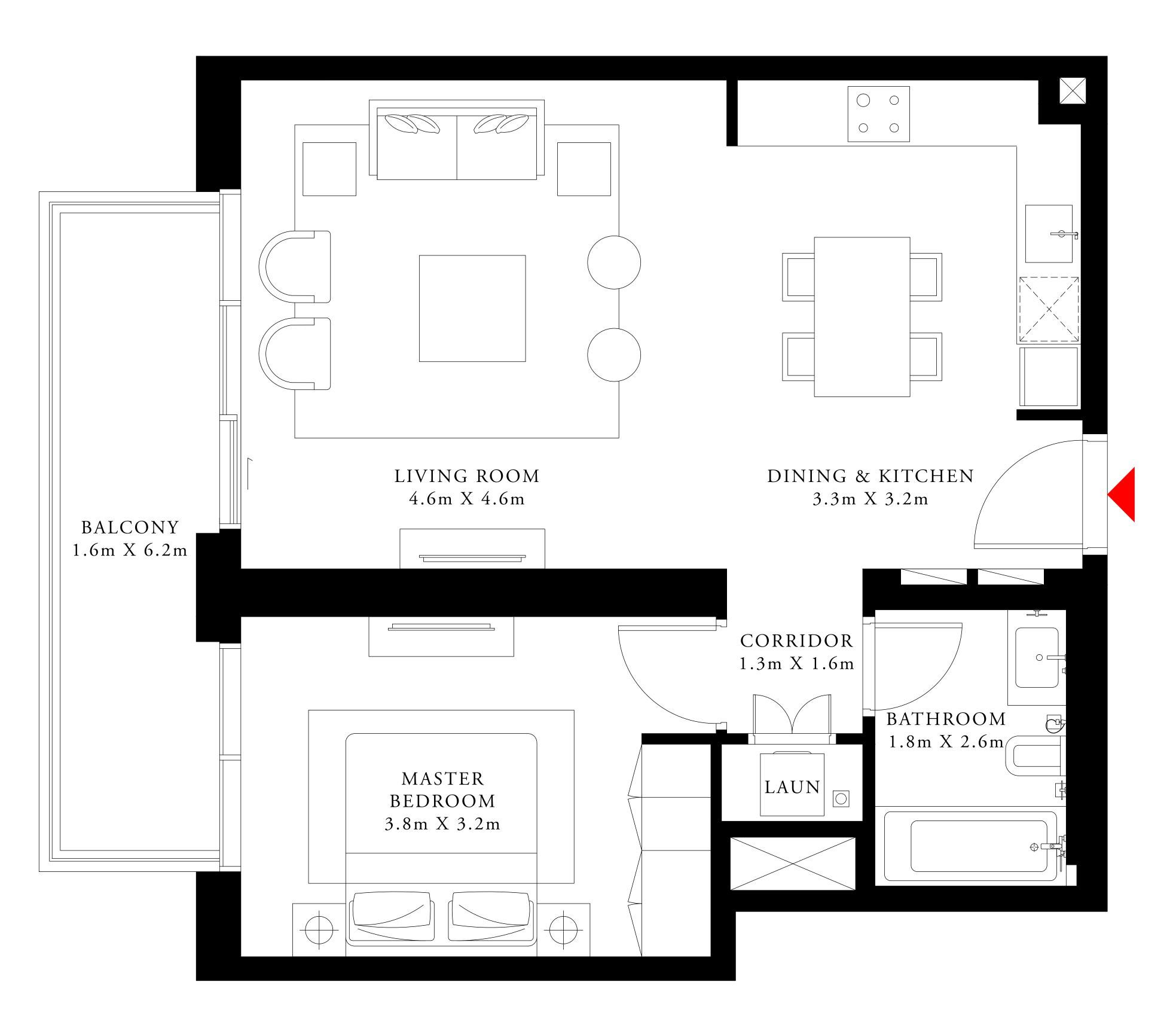
FLOOR PLAN 1. All dimensions are in imperial and metric, and measured from finish to finish excluding construction tolerances. 2. All materials, dimensions, and drawings are approximate only. 3. Information is subject to change without notice, at developer's absolute discretion. 4. Actual area may vary from the stated area. 5. Drawings not to scale. 6. All images used are for illustrative purposes only and do not represent the actual size, features, specifications, fittings, and furnishings. 7. The developer reserves the right to make revisions / alterations, at it's absolute discretion, without any liability whatsoever.

66.07 SQ.M.

10.19 SQ.M.

76.26 SQ.M.

TOWER 1	TOWER 2





BEACH ISLE

TOWER 1

2 BEDROOM TYPE 1A

LEVEL 04 LEVEL 08 LEVEL 11 LEVEL 15 LEVEL 18

UNIT 03


996.42 SQ.FT. 92.57 SQ.M. SUITE AREA 121.74 SQ.FT. 11.31 SQ.M. BALCONY AREA 1118.16 SQ.FT. 103.88 SQ.M. TOTAL AREA

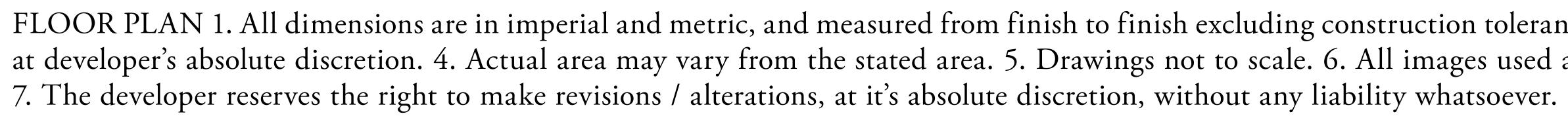
KEY PLAN

05 04

Ν

7






KEY SECTION

TOWER 1	TOWER 2

FLOOR PLAN 1. All dimensions are in imperial and metric, and measured from finish to finish excluding construction tolerances. 2. All materials, dimensions, and drawings are approximate only. 3. Information is subject to change without notice, at developer's absolute discretion. 4. Actual area may vary from the stated area. 5. Drawings not to scale. 6. All images used are for illustrative purposes only and do not represent the actual size, features, specifications, fittings, and furnishings.





BEACH ISLE

TOWER 1

2 BEDROOM TYPE 2A

LEVEL 04 LEVEL 08 LEVEL 11 LEVEL 15 LEVEL 18

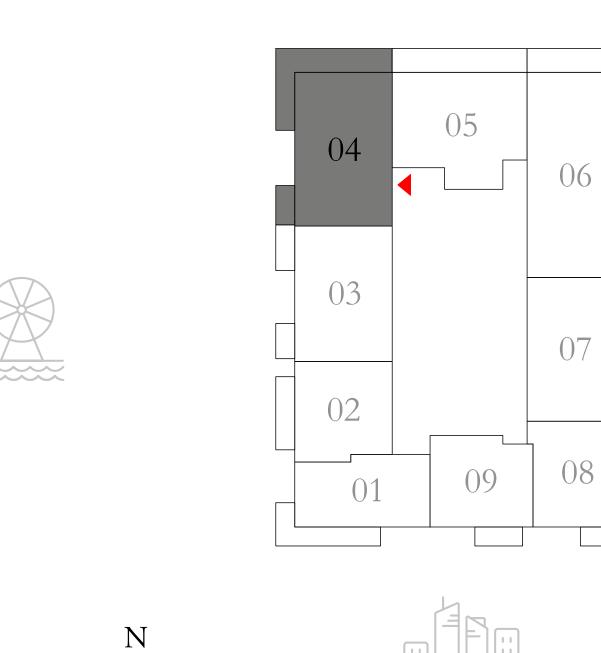
UNIT 04

1114.39 SQ.FT. SUITE AREA BALCONY AREA 365.87 SQ.FT. 33.99 SQ.M. 1480.26 SQ.FT. TOTAL AREA

KEY PLAN

05 06 0^{2}

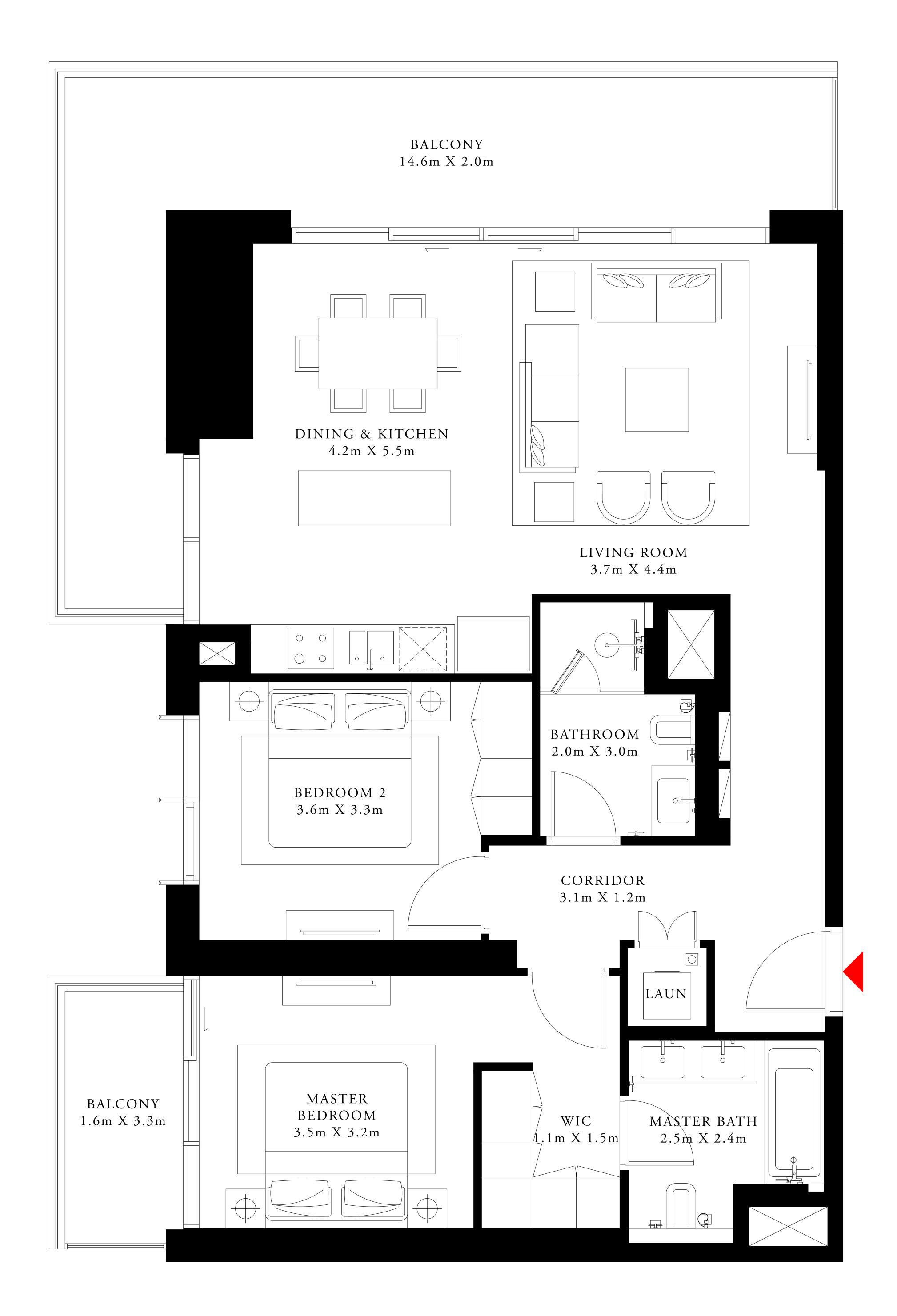
FLOOR PLAN 1. All dimensions are in imperial and metric, and measured from finish to finish excluding construction tolerances. 2. All materials, dimensions, and drawings are approximate only. 3. Information is subject to change without notice, at developer's absolute discretion. 4. Actual area may vary from the stated area. 5. Drawings not to scale. 6. All images used are for illustrative purposes only and do not represent the actual size, features, specifications, fittings, and furnishings. 7. The developer reserves the right to make revisions / alterations, at it's absolute discretion, without any liability whatsoever.



103.53 SQ.M.

137.52 SQ.M.

TOWER 1	TOWER 2





BEACH ISLE

TOWER 1

2 BEDROOM TYPE 3

LEVEL 04 LEVEL 08 LEVEL 11 LEVEL 15 LEVEL 18

UNIT 05

1055.62 SQ.FT. 98.07 SQ.M. SUITE AREA BALCONY AREA 252.84 SQ.FT. 23.49 SQ.M. 1308.46 SQ.FT. 121.56 SQ.M. TOTAL AREA

KEY PLAN

04 ◀ 06 0^{2}

FLOOR PLAN 1. All dimensions are in imperial and metric, and measured from finish to finish excluding construction tolerances. 2. All materials, dimensions, and drawings are approximate only. 3. Information is subject to change without notice, at developer's absolute discretion. 4. Actual area may vary from the stated area. 5. Drawings not to scale. 6. All images used are for illustrative purposes only and do not represent the actual size, features, specifications, fittings, and furnishings. 7. The developer reserves the right to make revisions / alterations, at it's absolute discretion, without any liability whatsoever.



Ν

TOWER 1	TOWER 2





BEACH ISLE

TOWER 1

3 BEDROOM TYPE 4A

LEVEL 04 LEVEL 08 LEVEL 11 LEVEL 15 LEVEL 18

UNIT 06

1486.28 SQ.FT. SUITE AREA BALCONY AREA 384.27 SQ.FT. 35.70 SQ.M. 1870.55 SQ.FT. TOTAL AREA

KEY PLAN

()504 Ν

FLOOR PLAN 1. All dimensions are in imperial and metric, and measured from finish to finish excluding construction tolerances. 2. All materials, dimensions, and drawings are approximate only. 3. Information is subject to change without notice, at developer's absolute discretion. 4. Actual area may vary from the stated area. 5. Drawings not to scale. 6. All images used are for illustrative purposes only and do not represent the actual size, features, specifications, fittings, and furnishings. 7. The developer reserves the right to make revisions / alterations, at it's absolute discretion, without any liability whatsoever.

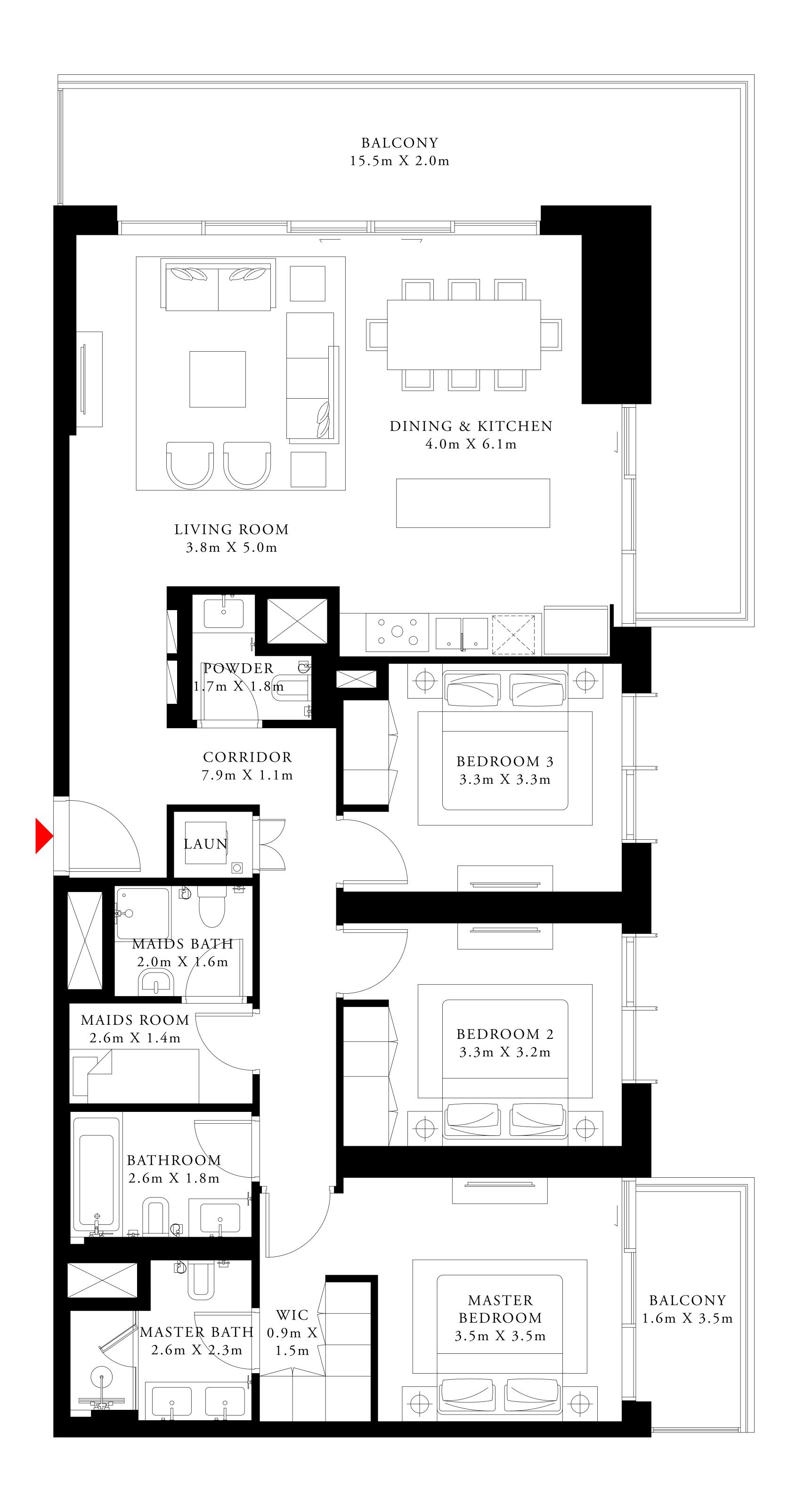




138.08 SQ.M.

173.78 SQ.M.

TOWER 1	TOWER 2





BEACH ISLE

TOWER 1

2 BEDROOM TYPE 5A


LEVEL 04 LEVEL 08 LEVEL 11 LEVEL 15 LEVEL 18

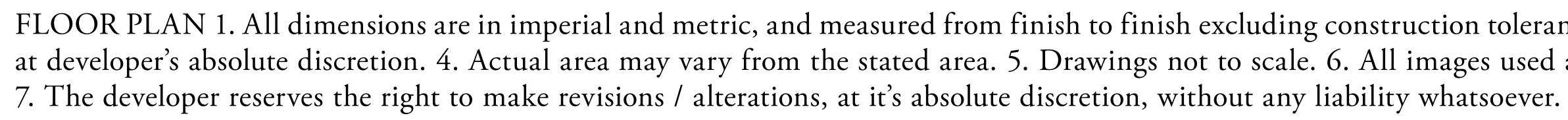
UNIT 07

SUITE AREA	1055.29 SQ.FT.	
BALCONY AREA	120.88 SQ.FT.	
 TOTAL AREA	1176.17 SQ.FT.]

KEY PLAN

Ν





98.04 SQ.M.

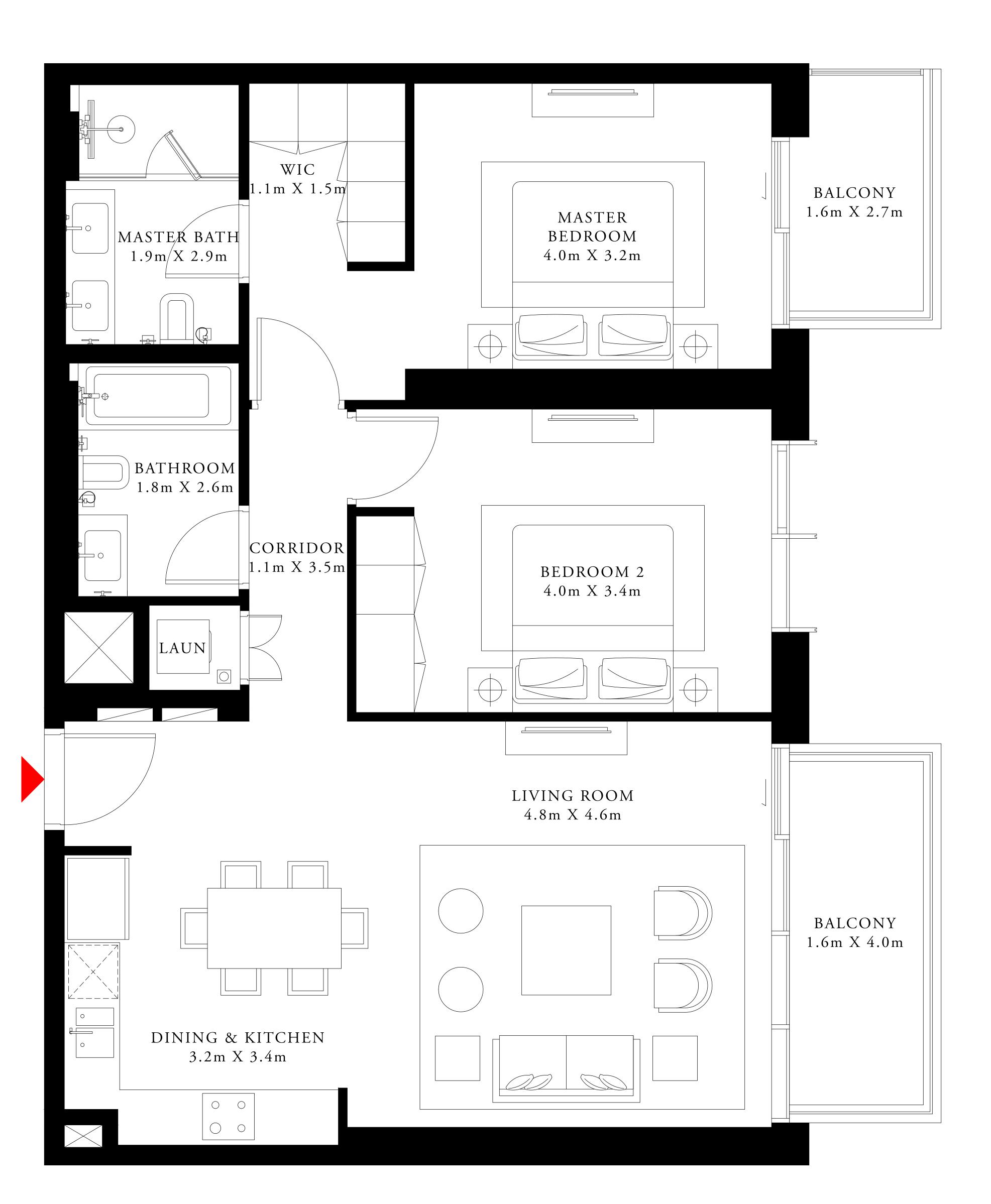
11.23 SQ.M.

109.27 SQ.M.

KEY SECTION

TOWER 1	TOWER 2

FLOOR PLAN 1. All dimensions are in imperial and metric, and measured from finish to finish excluding construction tolerances. 2. All materials, dimensions, and drawings are approximate only. 3. Information is subject to change without notice, at developer's absolute discretion. 4. Actual area may vary from the stated area. 5. Drawings not to scale. 6. All images used are for illustrative purposes only and do not represent the actual size, features, specifications, fittings, and furnishings.





BEACH ISLE

TOWER 1

1 BEDROOM TYPE 5A

LEVEL 04 LEVEL 08 LEVEL 11 LEVEL 15 LEVEL 18

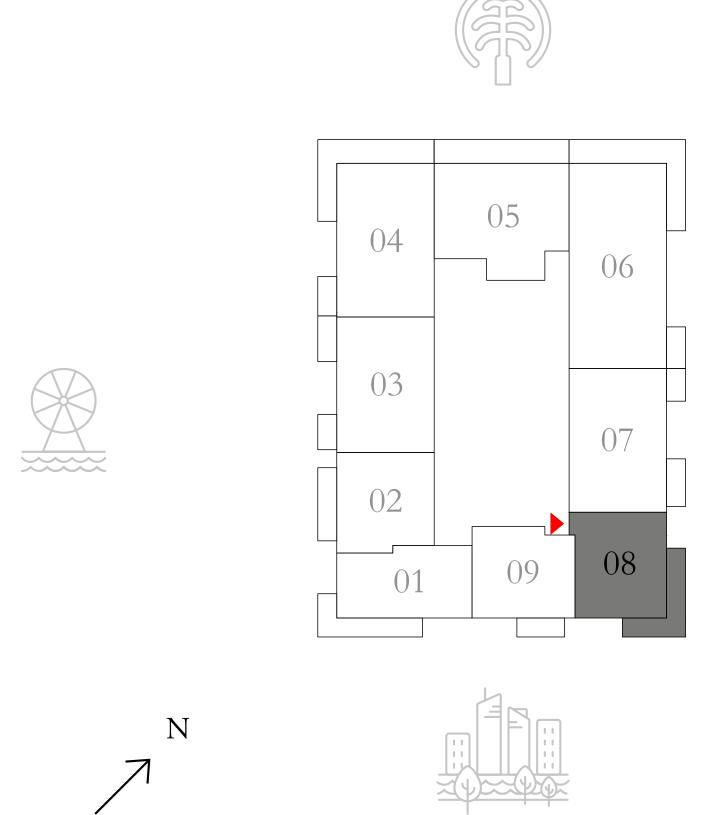
UNIT 08

SUITE AREA 728.07 SQ.FT. BALCONY AREA 202.79 SQ.FT.

TOTAL AREA

930.86 SQ.FT.

KEY PLAN

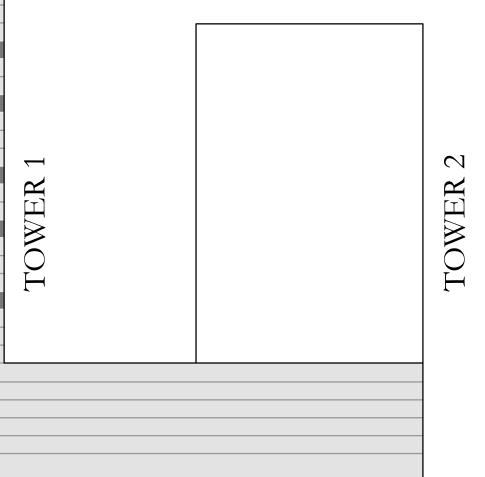


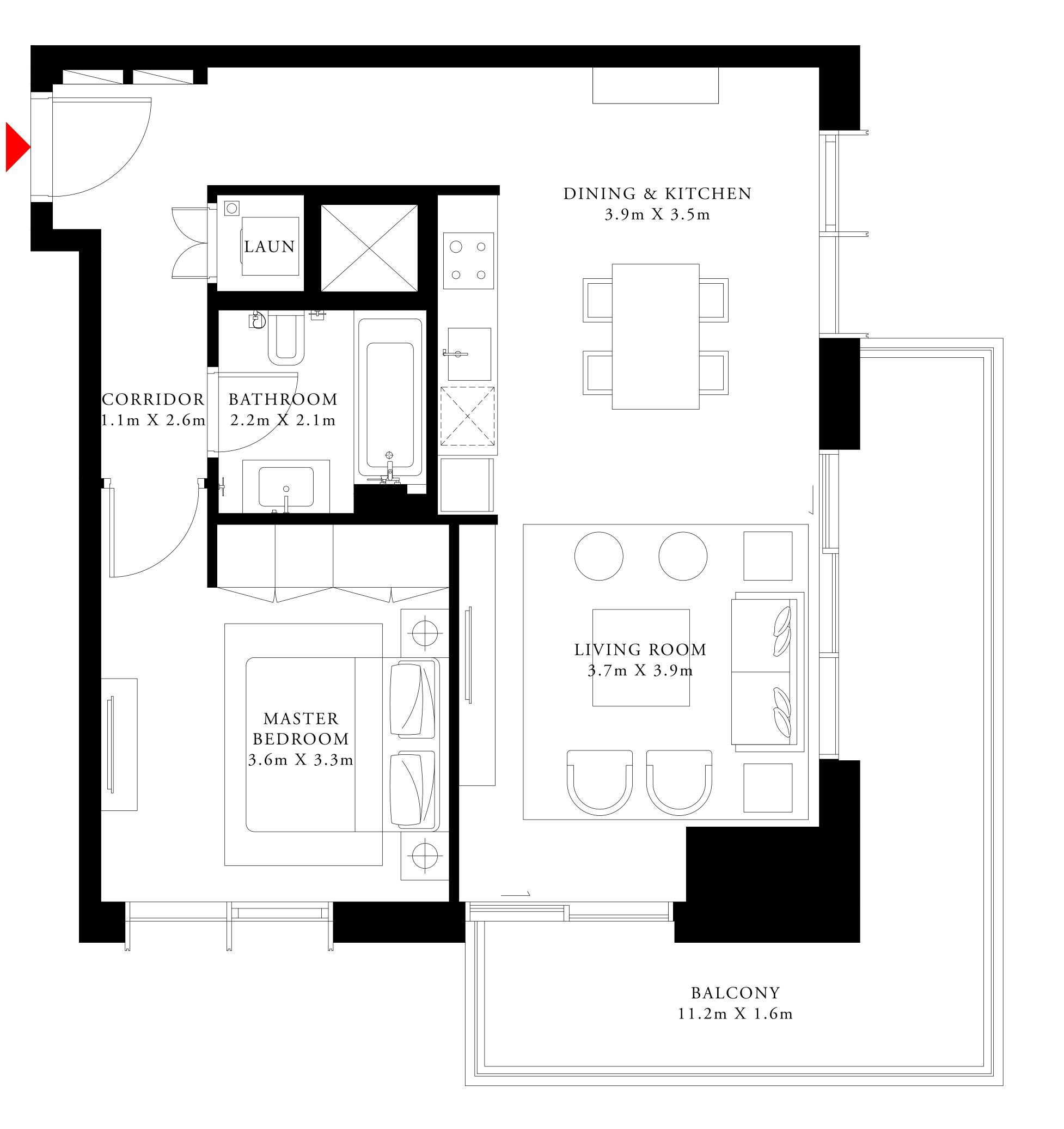
FLOOR PLAN 1. All dimensions are in imperial and metric, and measured from finish to finish excluding construction tolerances. 2. All materials, dimensions, and drawings are approximate only. 3. Information is subject to change without notice, at developer's absolute discretion. 4. Actual area may vary from the stated area. 5. Drawings not to scale. 6. All images used are for illustrative purposes only and do not represent the actual size, features, specifications, fittings, and furnishings. 7. The developer reserves the right to make revisions / alterations, at it's absolute discretion, without any liability whatsoever.

67.64 SQ.M.

18.84 SQ.M.

86.48 SQ.M.







BEACH ISLE

TOWER 1

1 BEDROOM TYPE 3A

LEVEL 04 LEVEL 08 LEVEL 11 LEVEL 15 LEVEL 18

UNIT 09

SUITE AREA

696.10 SQ.FT.


BALCONY AREA

TOTAL AREA

766.82 SQ.FT.

70.72 SQ.FT.

KEY PLAN





N

FLOOR PLAN 1. All dimensions are in imperial and metric, and measured from finish to finish excluding construction tolerances. 2. All materials, dimensions, and drawings are approximate only. 3. Information is subject to change without notice, at developer's absolute discretion. 4. Actual area may vary from the stated area. 5. Drawings not to scale. 6. All images used are for illustrative purposes only and do not represent the actual size, features, specifications, fittings, and furnishings. 7. The developer reserves the right to make revisions / alterations, at it's absolute discretion, without any liability whatsoever.

64.67 SQ.M.

6.57 SQ.M.

71.24 SQ.M.

TOWER 1	TOWER 2





BEACH ISLE

TOWER 1

1 BEDROOM TYPE 1

LEVEL 19-21 LEVEL 23-24

UNIT 01

SUITE AREA

693.95 SQ.FT.

BALCONY AREA

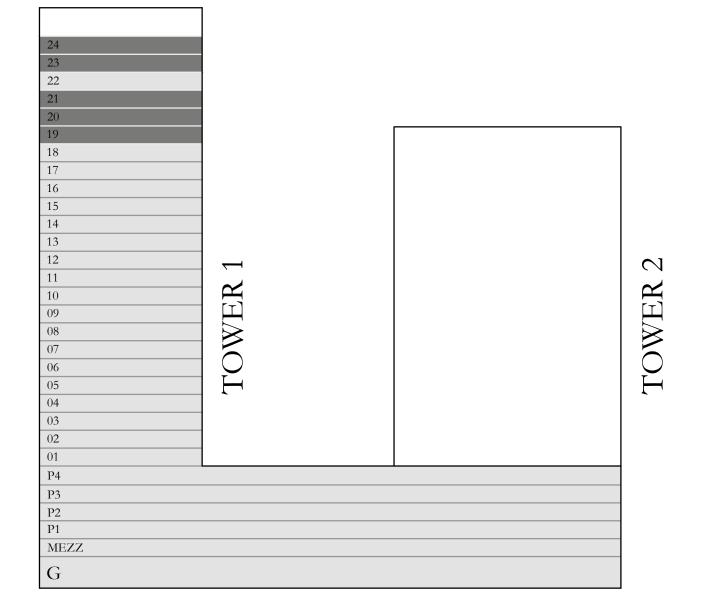
170.50 SQ.FT.

864.45 SQ.FT.

TOTAL AREA

KEY PLAN

04 03 02






Ν

FLOOR PLAN 1. All dimensions are in imperial and metric, and measured from finish to finish excluding construction tolerances. 2. All materials, dimensions, and drawings are approximate only. 3. Information is subject to change without notice, at developer's absolute discretion. 4. Actual area may vary from the stated area. 5. Drawings not to scale. 6. All images used are for illustrative purposes only and do not represent the actual size, features, specifications, fittings, and furnishings. 7. The developer reserves the right to make revisions / alterations, at it's absolute discretion, without any liability whatsoever.

64.47 SQ.M.

15.84 SQ.M.

80.31 SQ.M.





BEACH ISLE

TOWER 1

1 BEDROOM TYPE 2

LEVEL 19-21 LEVEL 23-24

UNIT 02

SUITE AREA

709.99 SQ.FT.

97.63 SQ.FT.

BALCONY AREA


TOTAL AREA

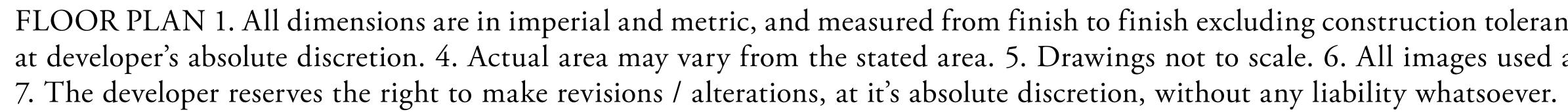
807.62 SQ.FT.

KEY PLAN

04 03

Ν





65.96 SQ.M.


9.07 SQ.M.

75.03 SQ.M.

KEY SECTION

TOWER 1	TOWER 2

FLOOR PLAN 1. All dimensions are in imperial and metric, and measured from finish to finish excluding construction tolerances. 2. All materials, dimensions, and drawings are approximate only. 3. Information is subject to change without notice, at developer's absolute discretion. 4. Actual area may vary from the stated area. 5. Drawings not to scale. 6. All images used are for illustrative purposes only and do not represent the actual size, features, specifications, fittings, and furnishings.





BEACH ISLE

TOWER 1

2 BEDROOM TYPE 1

LEVEL 19-21 LEVEL 23-24

UNIT 03

SUITE AREA

996.63 SQ.FT.


BALCONY AREA

106.89 SQ.FT.

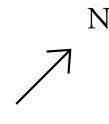
1103.52 SQ.FT.

TOTAL AREA

KEY PLAN








FLOOR PLAN 1. All dimensions are in imperial and metric, and measured from finish to finish excluding construction tolerances. 2. All materials, dimensions, and drawings are approximate only. 3. Information is subject to change without notice, at developer's absolute discretion. 4. Actual area may vary from the stated area. 5. Drawings not to scale. 6. All images used are for illustrative purposes only and do not represent the actual size, features, specifications, fittings, and furnishings. 7. The developer reserves the right to make revisions / alterations, at it's absolute discretion, without any liability whatsoever.

92.59 SQ.M.

9.93 SQ.M.

102.52 SQ.M.

TOWER 1	TOWER 2





BEACH ISLE

TOWER 1

2583.66 SQ.FT.

4 BEDROOM TYPE 5

LEVEL 19-21 LEVEL 23-24

UNIT 04

2181.20 SQ.FT. SUITE AREA 402.46 SQ.FT. BALCONY AREA

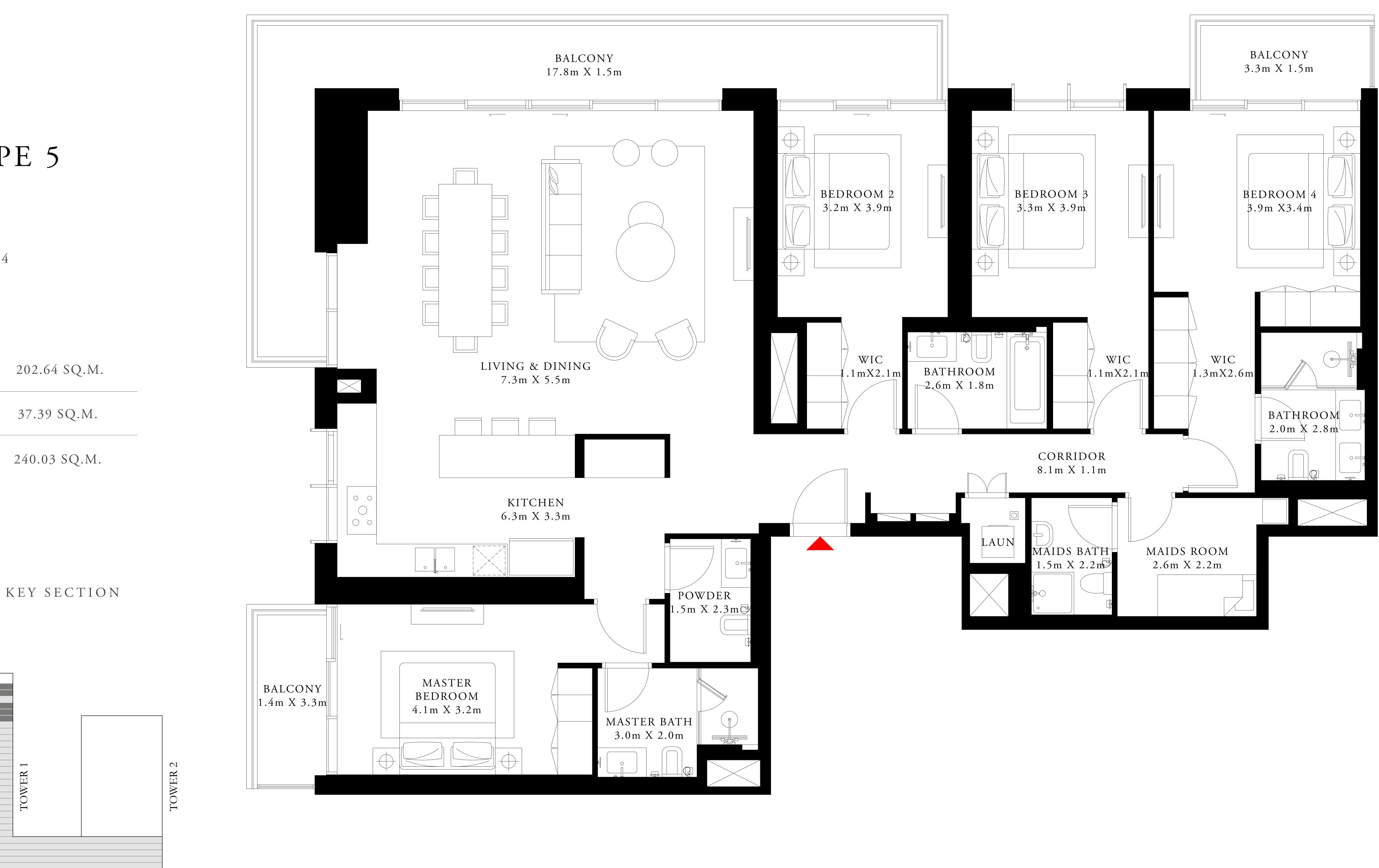
TOTAL AREA

KEY PLAN





7. The developer reserves the right to make revisions / alterations, at it's absolute discretion, without any liability whatsoever.



FLOOR PLAN 1. All dimensions are in imperial and metric, and measured from finish to finish excluding construction tolerances. 2. All materials, dimensions, and drawings are approximate only. 3. Information is subject to change without notice, at developer's absolute discretion. 4. Actual area may vary from the stated area. 5. Drawings not to scale. 6. All images used are for illustrative purposes only and do not represent the actual size, features, specifications, fittings, and furnishings.



BEACH ISLE

TOWER 1

3 BEDROOM TYPE 4

LEVEL 19-21 LEVEL 23-24

UNIT 05

SUITE AREA

1486.17 SQ.FT.

BALCONY AREA

TOTAL AREA


1794.45 SQ.FT.

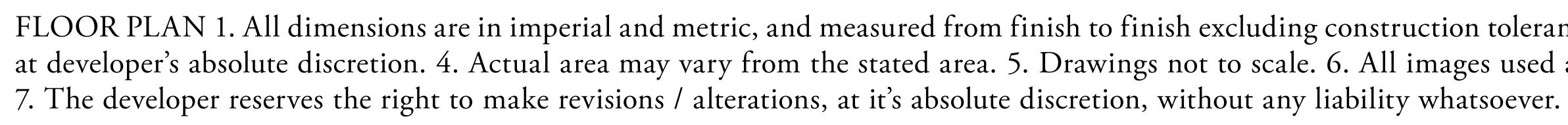
308.28 SQ.FT.

KEY PLAN

04 0^{2} 02

Ν





138.07 SQ.M.

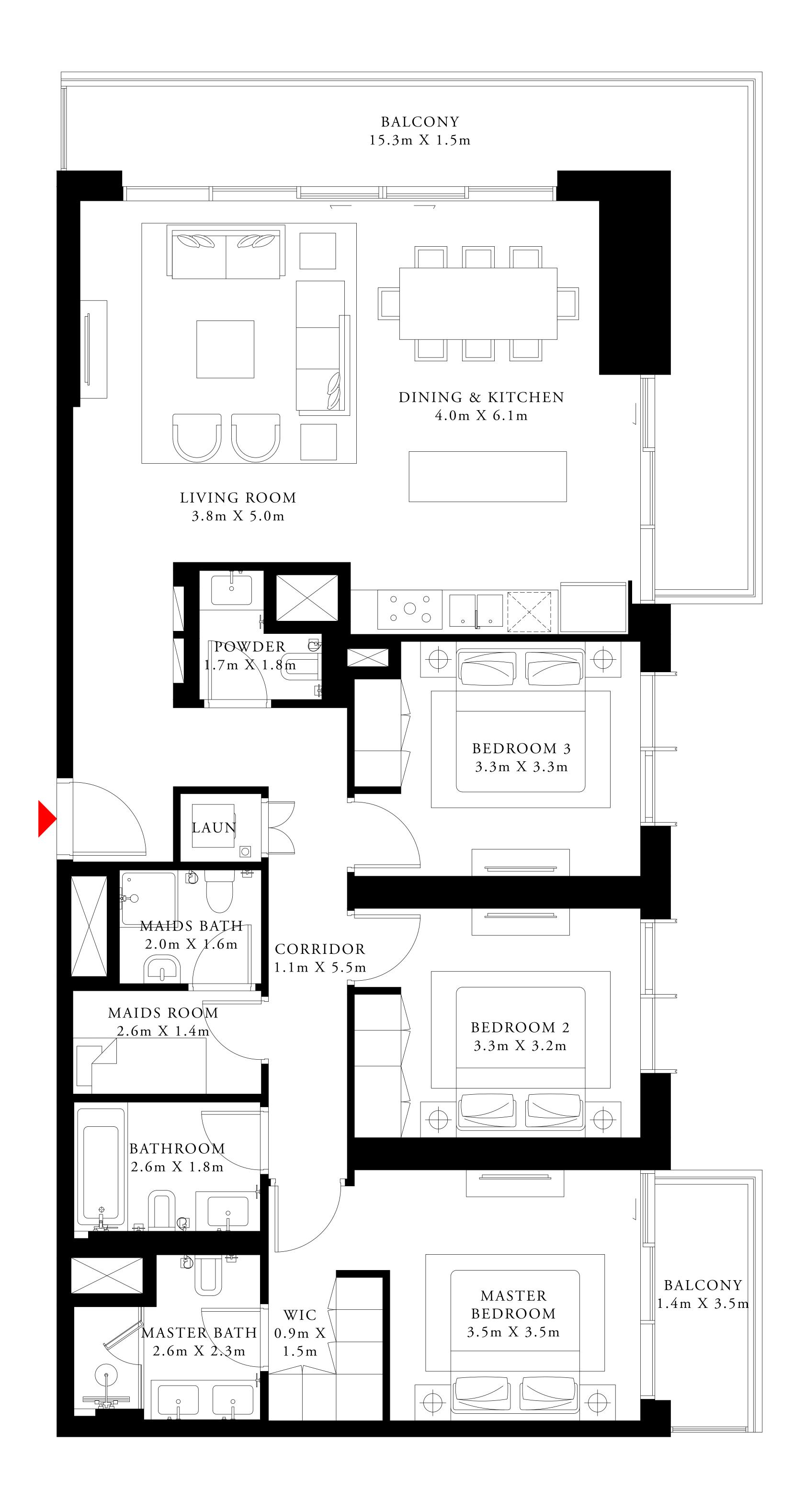
28.64 SQ.M.

166.71 SQ.M.

KEY SECTION

TOWER 1	TOWER 2

FLOOR PLAN 1. All dimensions are in imperial and metric, and measured from finish to finish excluding construction tolerances. 2. All materials, dimensions, and drawings are approximate only. 3. Information is subject to change without notice, at developer's absolute discretion. 4. Actual area may vary from the stated area. 5. Drawings not to scale. 6. All images used are for illustrative purposes only and do not represent the actual size, features, specifications, fittings, and furnishings.





BEACH ISLE

TOWER 1

2 BEDROOM TYPE 5

LEVEL 19-21 LEVEL 23-24

UNIT 06

SUITE AREA

1055.29 SQ.FT.

106.24 SQ.FT.


BALCONY AREA

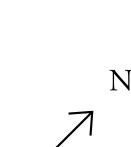
TOTAL AREA

1161.53 SQ.FT.

KEY PLAN

04 03 02






FLOOR PLAN 1. All dimensions are in imperial and metric, and measured from finish to finish excluding construction tolerances. 2. All materials, dimensions, and drawings are approximate only. 3. Information is subject to change without notice, at developer's absolute discretion. 4. Actual area may vary from the stated area. 5. Drawings not to scale. 6. All images used are for illustrative purposes only and do not represent the actual size, features, specifications, fittings, and furnishings. 7. The developer reserves the right to make revisions / alterations, at it's absolute discretion, without any liability whatsoever.

98.04 SQ.M.

9.87 SQ.M.

107.91 SQ.M.

TOWER 1	TOWER 2





BEACH ISLE

TOWER 1

1 BEDROOM TYPE 5

LEVEL 19-21 LEVEL 23-24

SUITE AREA

727.32 SQ.FT.

BALCONY AREA

TOTAL AREA

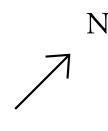
902.88 SQ.FT.

175.56 SQ.FT.

KEY PLAN

04 03 02





FLOOR PLAN 1. All dimensions are in imperial and metric, and measured from finish to finish excluding construction tolerances. 2. All materials, dimensions, and drawings are approximate only. 3. Information is subject to change without notice, at developer's absolute discretion. 4. Actual area may vary from the stated area. 5. Drawings not to scale. 6. All images used are for illustrative purposes only and do not represent the actual size, features, specifications, fittings, and furnishings. 7. The developer reserves the right to make revisions / alterations, at it's absolute discretion, without any liability whatsoever.


UNIT 07

67.57 SQ.M.

16.31 SQ.M.

83.88 SQ.M.

TOWER 1	TOWER 2





BEACH ISLE

TOWER 1

1 BEDROOM TYPE 3

LEVEL 19-21 LEVEL 23-24

UNIT 08

SUITE AREA

696.10 SQ.FT.

BALCONY AREA


62.11 SQ.FT.

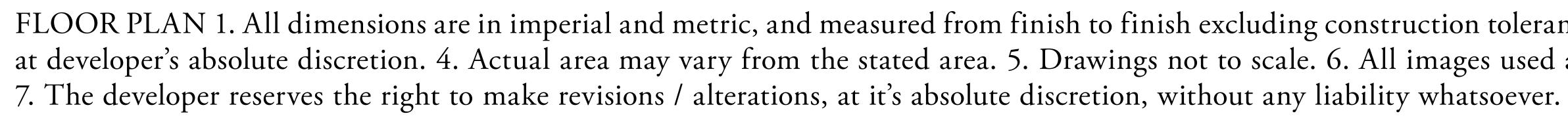
758.21 SQ.FT.

TOTAL AREA

KEY PLAN

Ν





64.67 SQ.M.

5.77 SQ.M.

70.44 SQ.M.

KEY SECTION

TOWER 1	TOWER 2

FLOOR PLAN 1. All dimensions are in imperial and metric, and measured from finish to finish excluding construction tolerances. 2. All materials, dimensions, and drawings are approximate only. 3. Information is subject to change without notice, at developer's absolute discretion. 4. Actual area may vary from the stated area. 5. Drawings not to scale. 6. All images used are for illustrative purposes only and do not represent the actual size, features, specifications, fittings, and furnishings.





BEACH ISLE

TOWER 1

1 BEDROOM TYPE 1A

LEVEL 22

UNIT 01

SUITE AREA

693.95 SQ.FT.

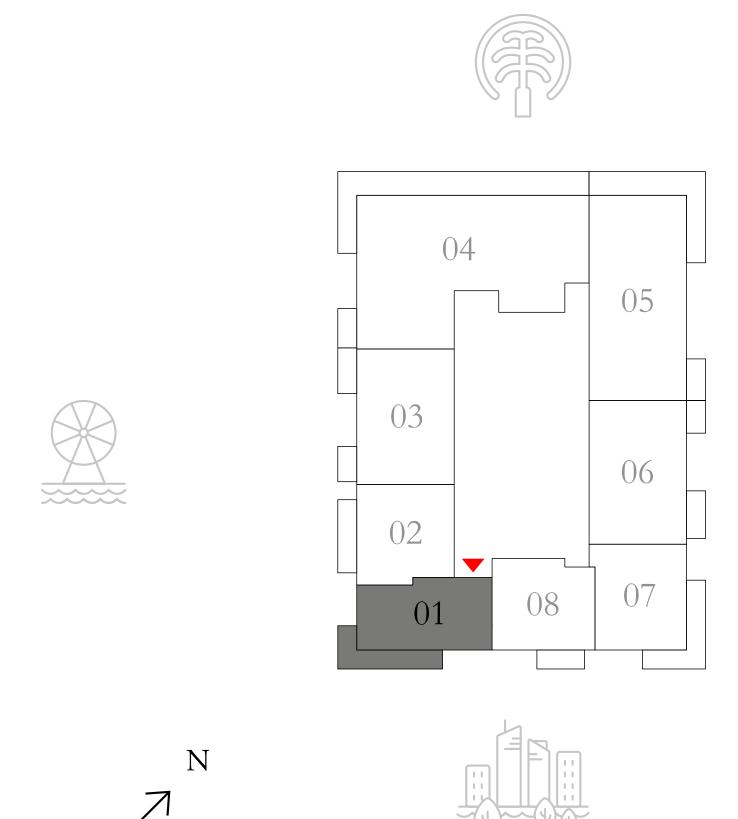
BALCONY AREA


196.98 SQ.FT.

TOTAL AREA

890.93 SQ.FT.

KEY PLAN





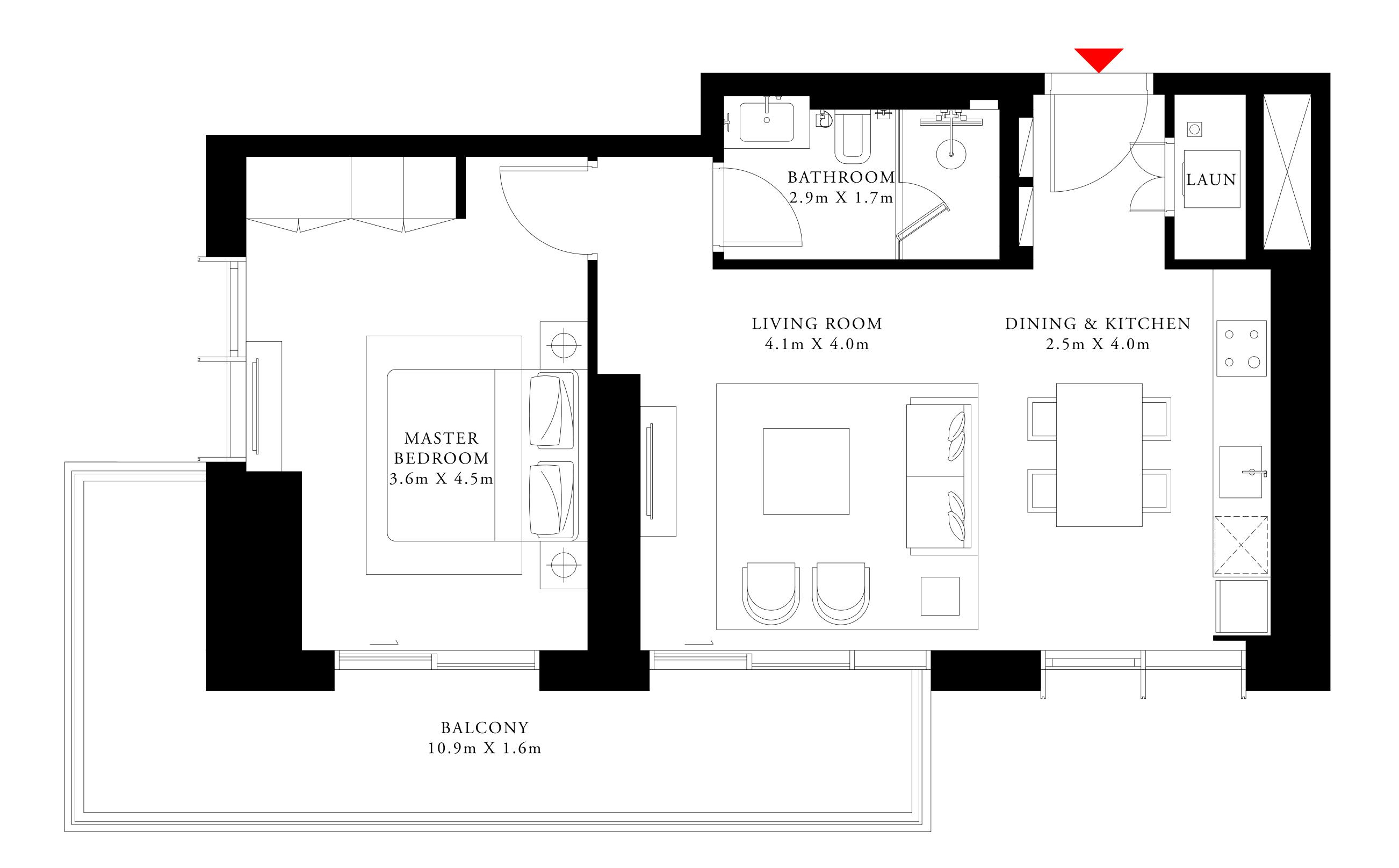
FLOOR PLAN 1. All dimensions are in imperial and metric, and measured from finish to finish excluding construction tolerances. 2. All materials, dimensions, and drawings are approximate only. 3. Information is subject to change without notice, at developer's absolute discretion. 4. Actual area may vary from the stated area. 5. Drawings not to scale. 6. All images used are for illustrative purposes only and do not represent the actual size, features, specifications, fittings, and furnishings. 7. The developer reserves the right to make revisions / alterations, at it's absolute discretion, without any liability whatsoever.

64.47 SQ.M.

18.30 SQ.M.

82.77 SQ.M.

TOWER 1	TOWER 2





BEACH ISLE

TOWER 1

1 BEDROOM TYPE 6

LEVEL 22

UNIT 02

SUITE AREA

711.28 SQ.FT.

BALCONY AREA

109.68 SQ.FT.

TOTAL AREA

820.96 SQ.FT.

KEY PLAN

 \mathbf{N}


FLOOR PLAN 1. All dimensions are in imperial and metric, and measured from finish to finish excluding construction tolerances. 2. All materials, dimensions, and drawings are approximate only. 3. Information is subject to change without notice, at developer's absolute discretion. 4. Actual area may vary from the stated area. 5. Drawings not to scale. 6. All images used are for illustrative purposes only and do not represent the actual size, features, specifications, fittings, and furnishings. 7. The developer reserves the right to make revisions / alterations, at it's absolute discretion, without any liability whatsoever.

66.08 SQ.M.

10.19 SQ.M.

76.27 SQ.M.







BEACH ISLE

TOWER 1

2 BEDROOM TYPE 1A

LEVEL 22

UNIT 03

SUITE AREA

996.42 SQ.FT.


121.85 SQ.FT.

BALCONY AREA

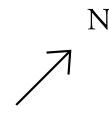
TOTAL AREA

1118.27 SQ.FT.

KEY PLAN








FLOOR PLAN 1. All dimensions are in imperial and metric, and measured from finish to finish excluding construction tolerances. 2. All materials, dimensions, and drawings are approximate only. 3. Information is subject to change without notice, at developer's absolute discretion. 4. Actual area may vary from the stated area. 5. Drawings not to scale. 6. All images used are for illustrative purposes only and do not represent the actual size, features, specifications, fittings, and furnishings. 7. The developer reserves the right to make revisions / alterations, at it's absolute discretion, without any liability whatsoever.

92.57 SQ.M.

11.32 SQ.M.

103.89 SQ.M.

TOWER 1	TOWER 2





BEACH ISLE

TOWER 1

4 BEDROOM TYPE 5A

LEVEL 22

UNIT 04

SUITE AREA

2181.31 SQ.FT.

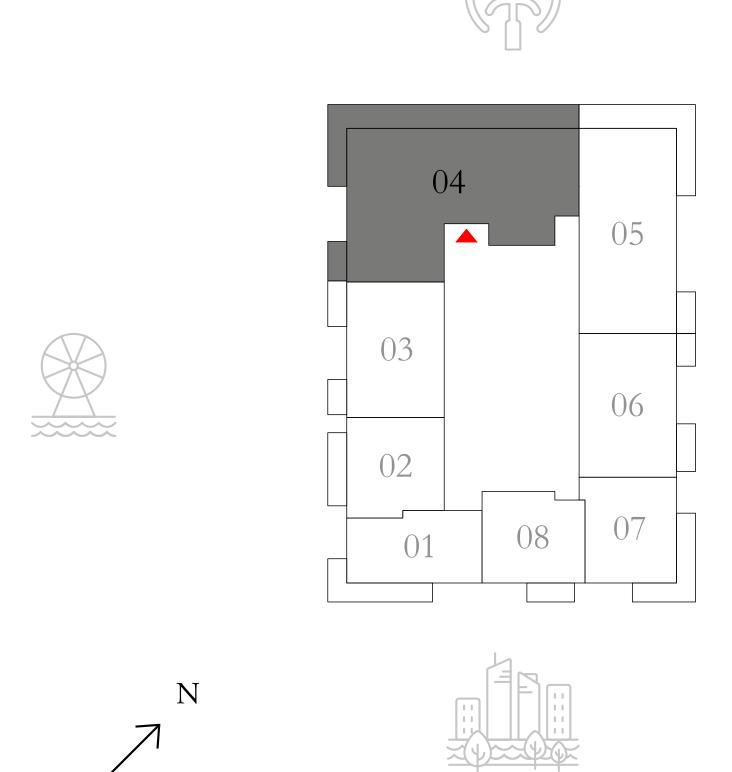
618.71 SQ.FT.


2800.02 SQ.FT.

BALCONY AREA

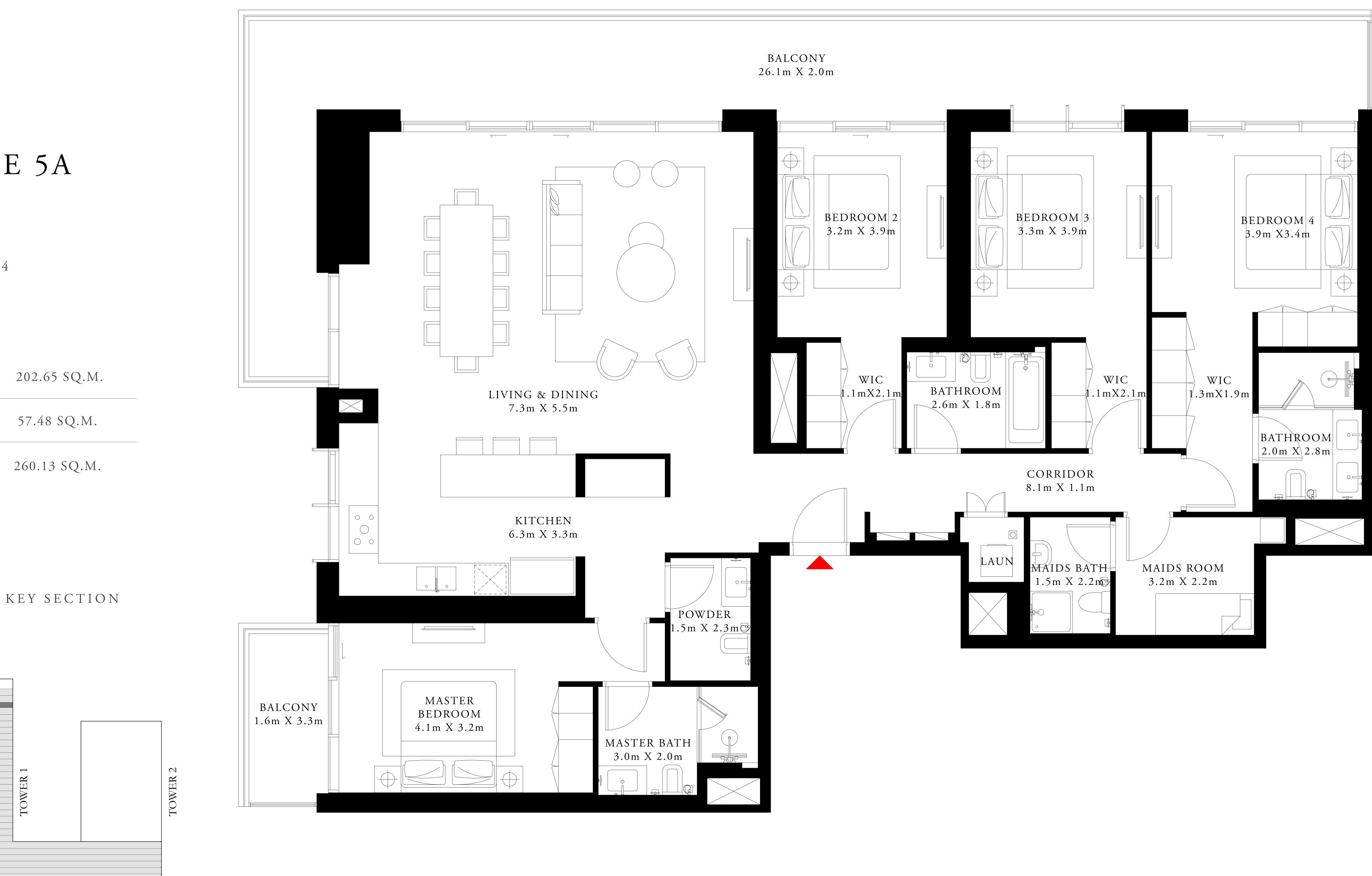
TOTAL AREA

KEY PLAN





7. The developer reserves the right to make revisions / alterations, at it's absolute discretion, without any liability whatsoever.



FLOOR PLAN 1. All dimensions are in imperial and metric, and measured from finish to finish excluding construction tolerances. 2. All materials, dimensions, and drawings are approximate only. 3. Information is subject to change without notice, at developer's absolute discretion. 4. Actual area may vary from the stated area. 5. Drawings not to scale. 6. All images used are for illustrative purposes only and do not represent the actual size, features, specifications, fittings, and furnishings.



BEACH ISLE

TOWER 1

3 BEDROOM TYPE 4A

LEVEL 22

UNIT 05

SUITE AREA

1486.17 SQ.FT.

BALCONY AREA


384.27 SQ.FT.

1870.44 SQ.FT.

TOTAL AREA

KEY PLAN

04 Ν



FLOOR PLAN 1. All dimensions are in imperial and metric, and measured from finish to finish excluding construction tolerances. 2. All materials, dimensions, and drawings are approximate only. 3. Information is subject to change without notice, at developer's absolute discretion. 4. Actual area may vary from the stated area. 5. Drawings not to scale. 6. All images used are for illustrative purposes only and do not represent the actual size, features, specifications, fittings, and furnishings. 7. The developer reserves the right to make revisions / alterations, at it's absolute discretion, without any liability whatsoever.




138.07 SQ.M.

35.70 SQ.M.

173.77 SQ.M.

TOWER 1	TOWER 2





BEACH ISLE

TOWER 1

2 BEDROOM TYPE 5A

LEVEL 22

UNIT 06

SUITE AREA

1055.29 SQ.FT.

120.88 SQ.FT.

BALCONY AREA

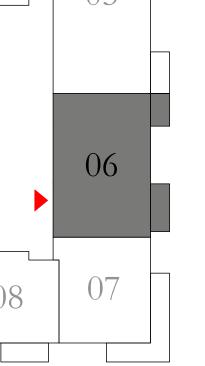
TOTAL AREA

1176.17 SQ.FT.


KEY PLAN

04 Ν

FLOOR PLAN 1. All dimensions are in imperial and metric, and measured from finish to finish excluding construction tolerances. 2. All materials, dimensions, and drawings are approximate only. 3. Information is subject to change without notice, at developer's absolute discretion. 4. Actual area may vary from the stated area. 5. Drawings not to scale. 6. All images used are for illustrative purposes only and do not represent the actual size, features, specifications, fittings, and furnishings. 7. The developer reserves the right to make revisions / alterations, at it's absolute discretion, without any liability whatsoever.








98.04 SQ.M.

11.23 SQ.M.

109.27 SQ.M.

TOWER 1	TOWER 2





BEACH ISLE

TOWER 1

1 BEDROOM TYPE 5A

LEVEL 22

UNIT 07

SUITE AREA

727.43 SQ.FT.

BALCONY AREA

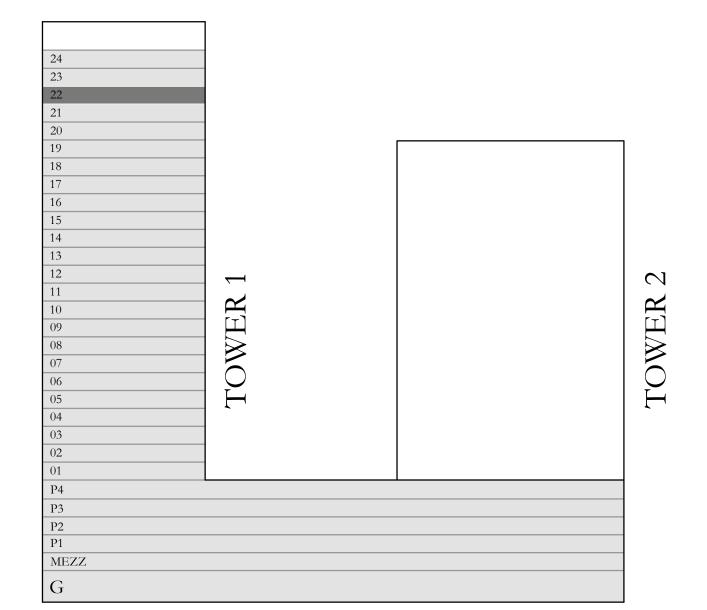
202.79 SQ.FT.

TOTAL AREA

930.22 SQ.FT.

KEY PLAN

04 03 Ν




FLOOR PLAN 1. All dimensions are in imperial and metric, and measured from finish to finish excluding construction tolerances. 2. All materials, dimensions, and drawings are approximate only. 3. Information is subject to change without notice, at developer's absolute discretion. 4. Actual area may vary from the stated area. 5. Drawings not to scale. 6. All images used are for illustrative purposes only and do not represent the actual size, features, specifications, fittings, and furnishings. 7. The developer reserves the right to make revisions / alterations, at it's absolute discretion, without any liability whatsoever.

67.58 SQ.M.

18.84 SQ.M.

86.42 SQ.M.





BEACH ISLE

TOWER 1

1 BEDROOM TYPE 3A

LEVEL 22

UNIT 08

SUITE AREA

696.10 SQ.FT.

BALCONY AREA


TOTAL AREA

766.82 SQ.FT.

70.72 SQ.FT.

KEY PLAN

 \mathbf{N}



FLOOR PLAN 1. All dimensions are in imperial and metric, and measured from finish to finish excluding construction tolerances. 2. All materials, dimensions, and drawings are approximate only. 3. Information is subject to change without notice, at developer's absolute discretion. 4. Actual area may vary from the stated area. 5. Drawings not to scale. 6. All images used are for illustrative purposes only and do not represent the actual size, features, specifications, fittings, and furnishings. 7. The developer reserves the right to make revisions / alterations, at it's absolute discretion, without any liability whatsoever.

64.67 SQ.M.

6.57 SQ.M.

71.24 SQ.M.

TOWER 1	TOWER 2







BEACH ISLE

VILLAS

2566.43 SQ.FT.

4 BEDROOM VILLA 1

GROUND LEVEL

UNIT G01

SUITE AREA 2194.97 SQ.FT. TERRACE / BALCONY 371.46 SQ.FT. AREA

TOTAL AREA

KEY PLAN

TOWER 1 TOWER 2

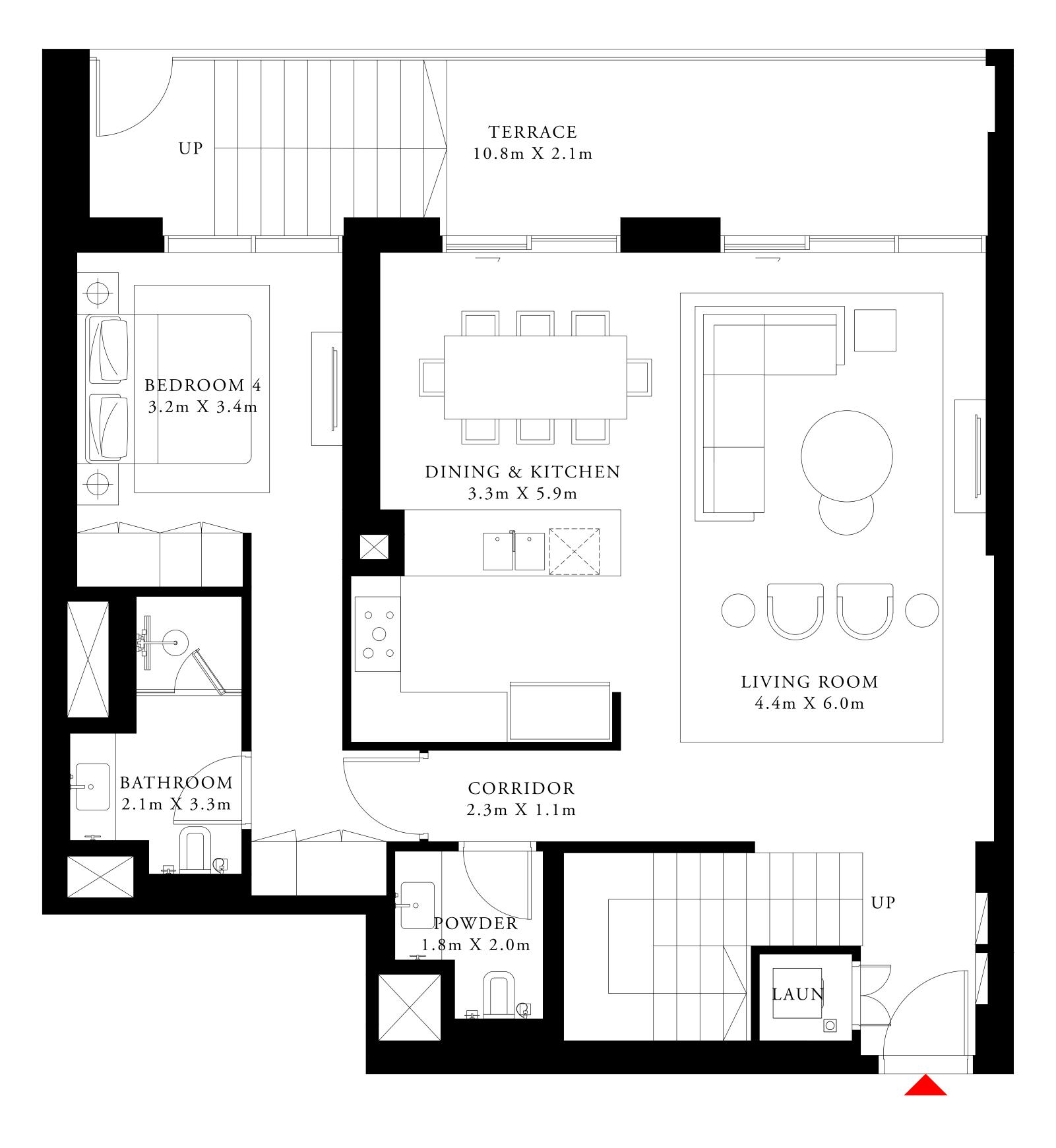
FLOOR PLAN 1. All dimensions are in imperial and metric, and measured from finish to finish excluding construction tolerances. 2. All materials, dimensions, and drawings are approximate only. 3. Information is subject to change without notice, at developer's absolute discretion. 4. Actual area may vary from the stated area. 5. Drawings not to scale. 6. All images used are for illustrative purposes only and do not represent the actual size, features, specifications, fittings, and furnishings. 7. The developer reserves the right to make revisions / alterations, at it's absolute discretion, without any liability whatsoever.



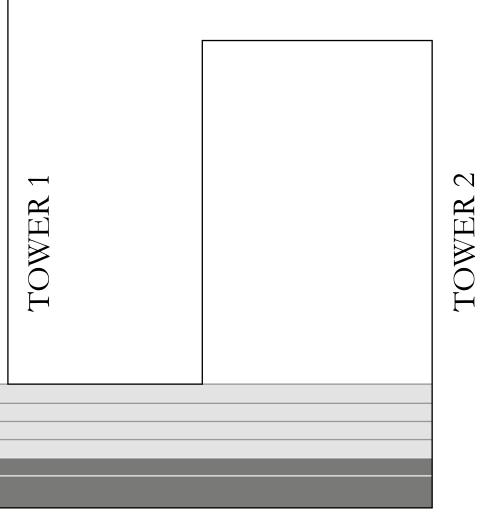


34.51 SQ.M.

238.43 SQ.M.







LOWER LEVEL



UPPER LEVEL



BEACH ISLE

VILLAS

3 BEDROOM VILLA 1

GROUND LEVEL

UNIT G02

SUITE AREA

1626.86 SQ.FT.

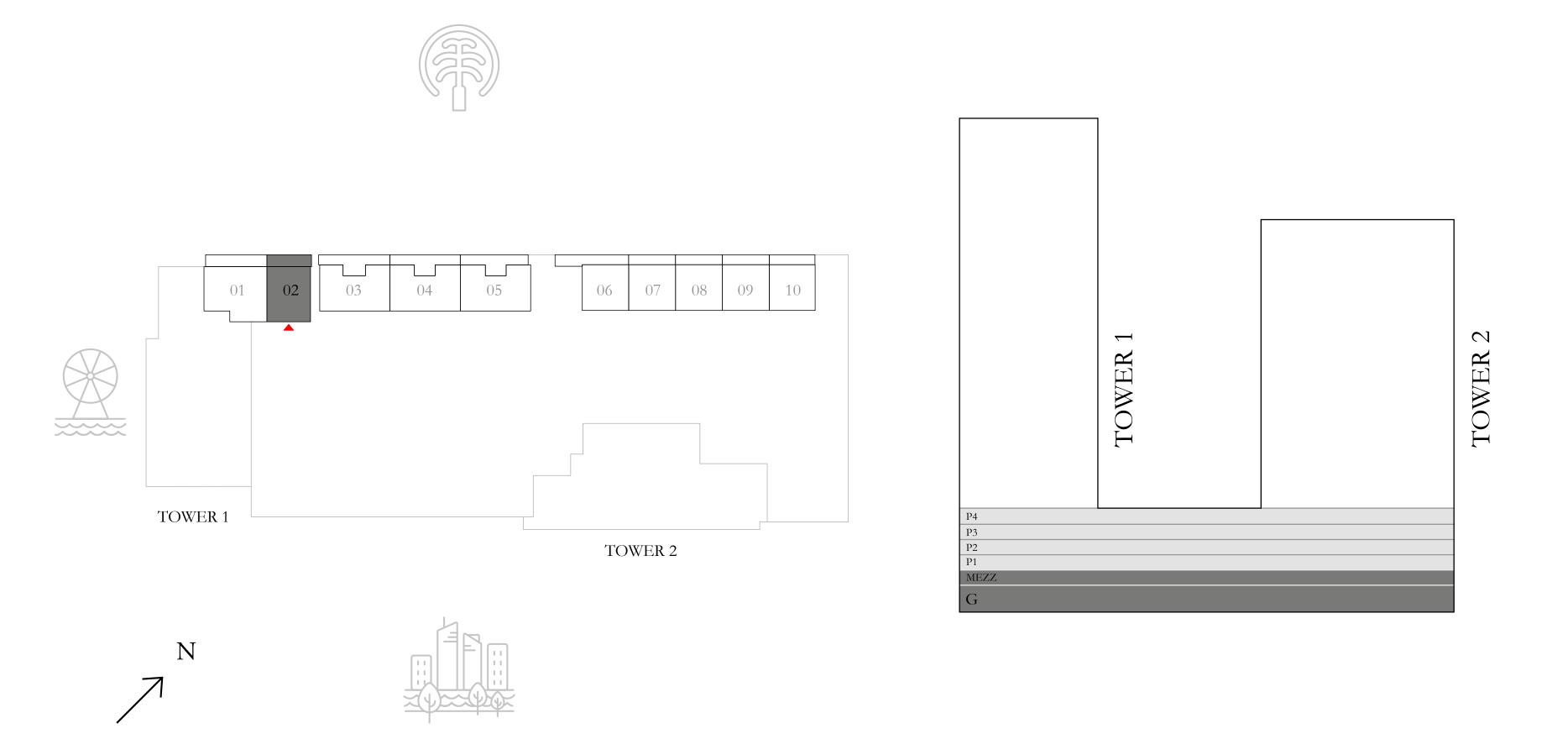
TERRACE / BALCONY AREA

TOTAL AREA

1871.30 SQ.FT.

244.44 SQ.FT.

KEY PLAN



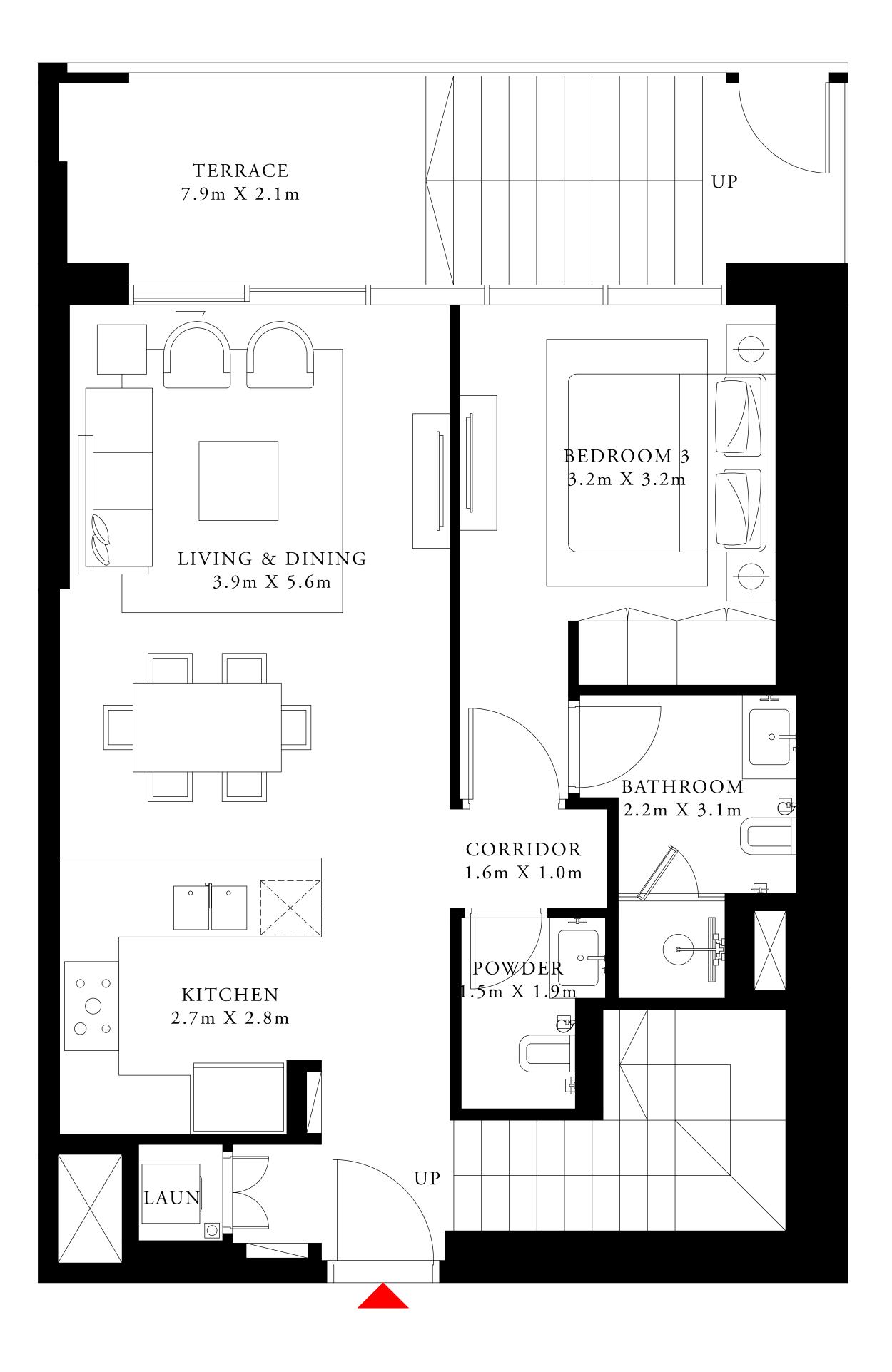
FLOOR PLAN 1. All dimensions are in imperial and metric, and measured from finish to finish excluding construction tolerances. 2. All materials, dimensions, and drawings are approximate only. 3. Information is subject to change without notice, at developer's absolute discretion. 4. Actual area may vary from the stated area. 5. Drawings not to scale. 6. All images used are for illustrative purposes only and do not represent the actual size, features, specifications, fittings, and furnishings. 7. The developer reserves the right to make revisions / alterations, at it's absolute discretion, without any liability whatsoever.

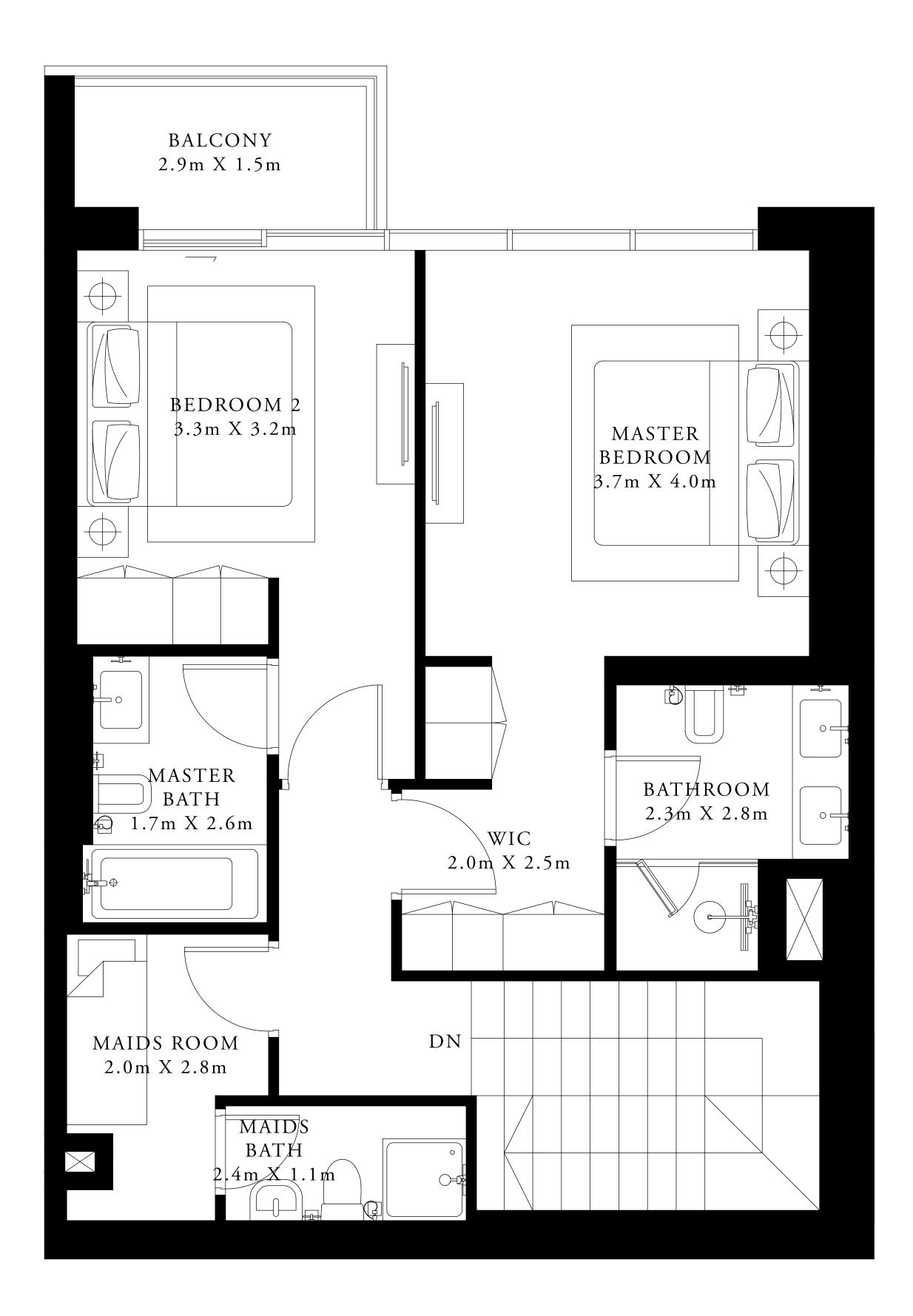
151.14 SQ.M.

22.71 SQ.M.

173.85 SQ.M.

KEY SECTION





LOWER LEVEL



BEACH ISLE

VILLAS

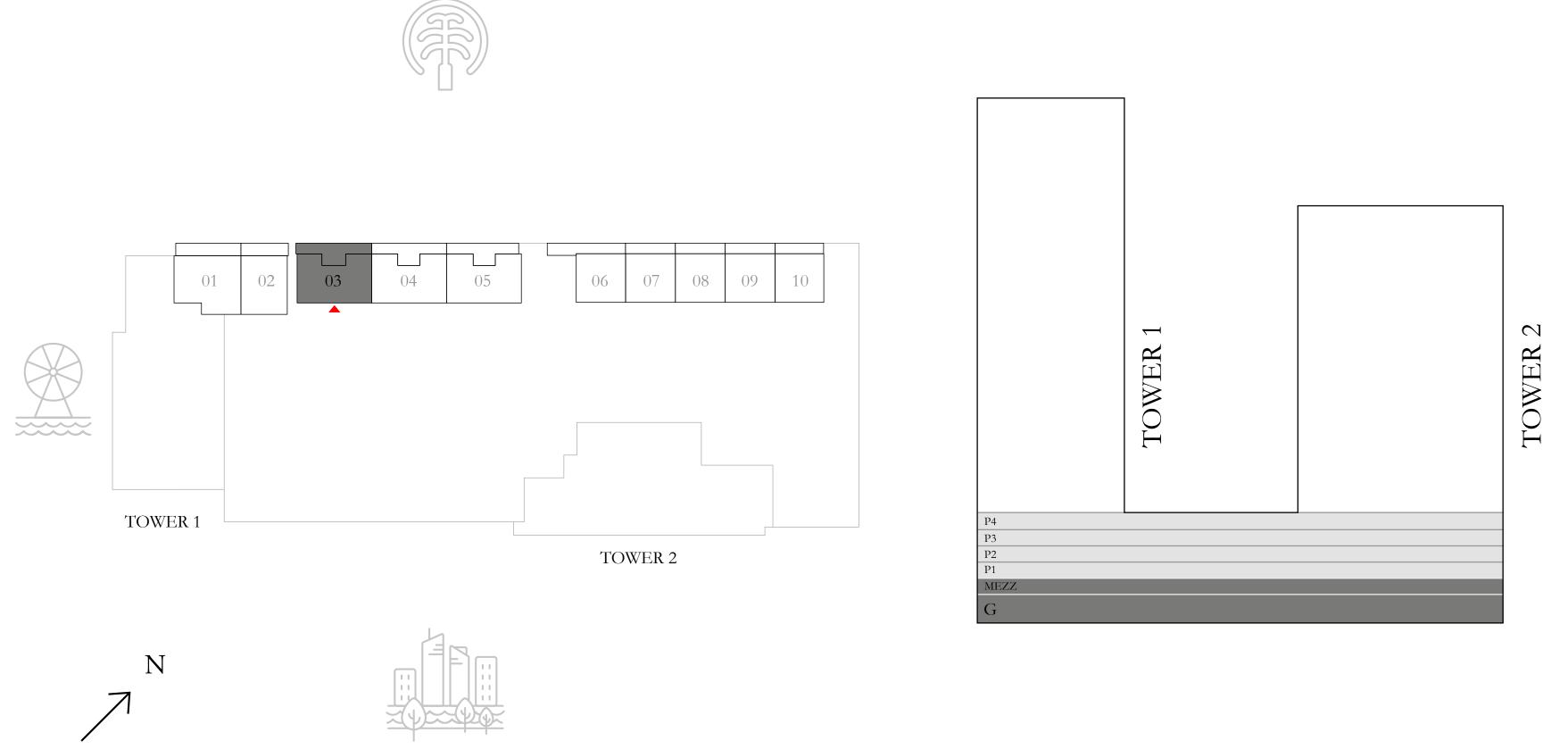
4 BEDROOM VILLA 2

GROUND LEVEL

UNIT G03

	SUITE AREA	2063.77 SQ.FT.	1
ΤE	RRACE / BALCONY Area	492.13 SQ.FT.	Z
	TOTAL AREA	2555.90 SQ.FT.	2

KEY PLAN



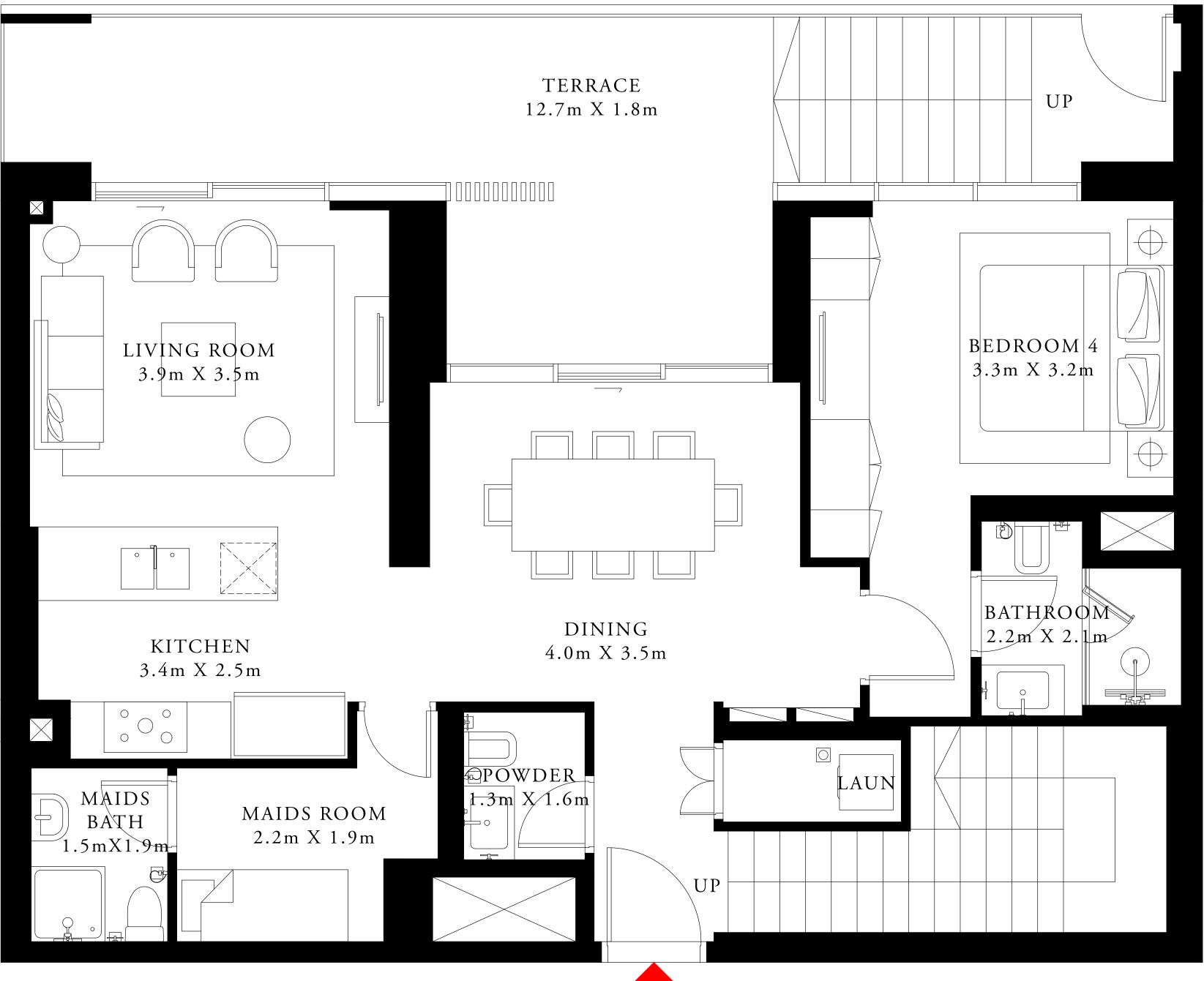
FLOOR PLAN 1. All dimensions are in imperial and metric, and measured from finish to finish excluding construction tolerances. 2. All materials, dimensions, and drawings are approximate only. 3. Information is subject to change without notice, at developer's absolute discretion. 4. Actual area may vary from the stated area. 5. Drawings not to scale. 6. All images used are for illustrative purposes only and do not represent the actual size, features, specifications, fittings, and furnishings. 7. The developer reserves the right to make revisions / alterations, at it's absolute discretion, without any liability whatsoever.

191.73 SQ.M.

45.72 SQ.M.

237.45 SQ.M.

KEY SECTION



LOWER LEVEL





BEACH ISLE

VILLAS

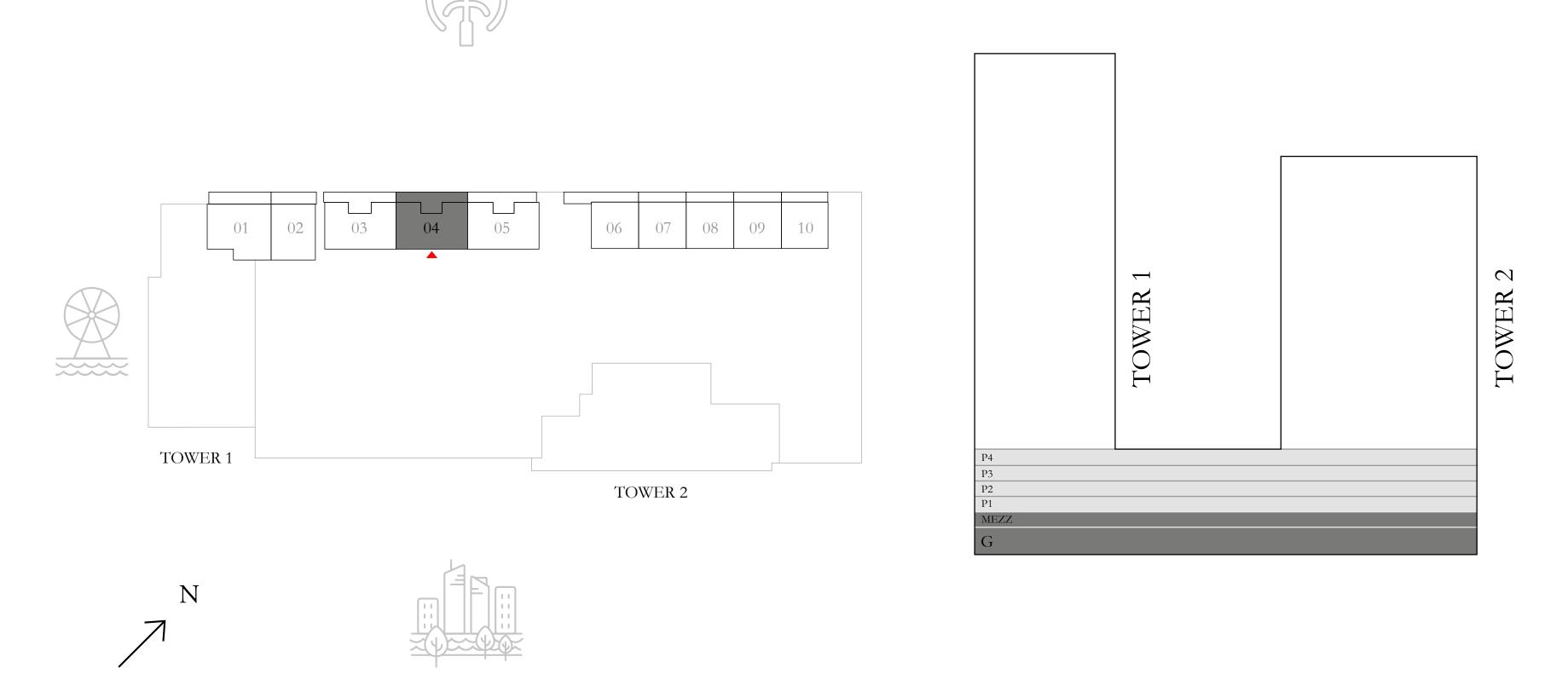
4 BEDROOM VILLA 3

GROUND LEVEL

UNIT G04

SUITE AREA	2066.46 SQ.FT.	1
TERRACE / BALCONY Area	489.75 SQ.FT.	Z
TOTAL AREA	2556.21 SQ.FT.	2

KEY PLAN



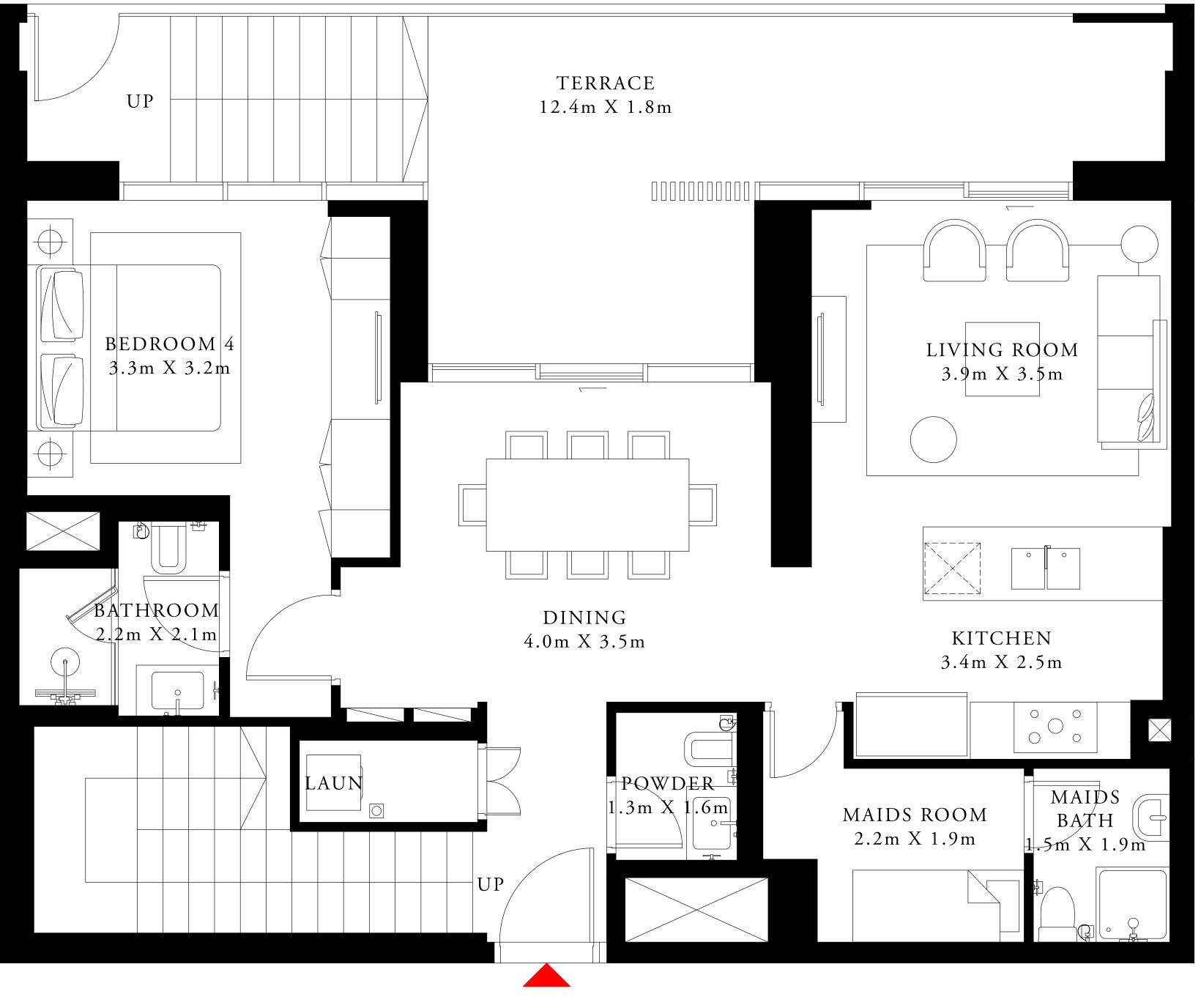
FLOOR PLAN 1. All dimensions are in imperial and metric, and measured from finish to finish excluding construction tolerances. 2. All materials, dimensions, and drawings are approximate only. 3. Information is subject to change without notice, at developer's absolute discretion. 4. Actual area may vary from the stated area. 5. Drawings not to scale. 6. All images used are for illustrative purposes only and do not represent the actual size, features, specifications, fittings, and furnishings. 7. The developer reserves the right to make revisions / alterations, at it's absolute discretion, without any liability whatsoever.

191.98 SQ.M.

45.50 SQ.M.

237.48 SQ.M.

KEY SECTION



LOWER LEVEL





BEACH ISLE

VILLAS

4 BEDROOM VILLA 2A

GROUND LEVEL

UNIT G05

2064.19 SQ.FT. SUITE AREA TERRACE / BALCONY 476.84 SQ.FT. AREA 2541.03 SQ.FT. TOTAL AREA

KEY PLAN

01 02 TOWER 1 TOWER 2 Ν

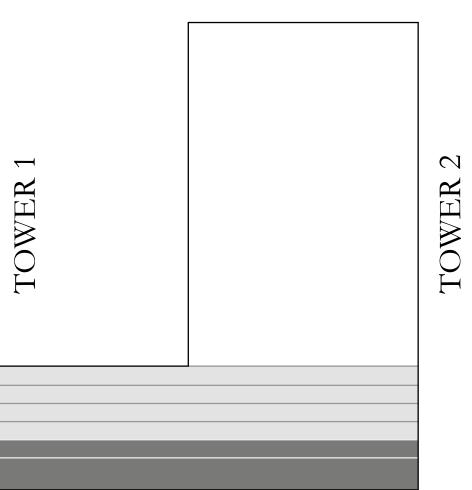
FLOOR PLAN 1. All dimensions are in imperial and metric, and measured from finish to finish excluding construction tolerances. 2. All materials, dimensions, and drawings are approximate only. 3. Information is subject to change without notice, at developer's absolute discretion. 4. Actual area may vary from the stated area. 5. Drawings not to scale. 6. All images used are for illustrative purposes only and do not represent the actual size, features, specifications, fittings, and furnishings. 7. The developer reserves the right to make revisions / alterations, at it's absolute discretion, without any liability whatsoever.

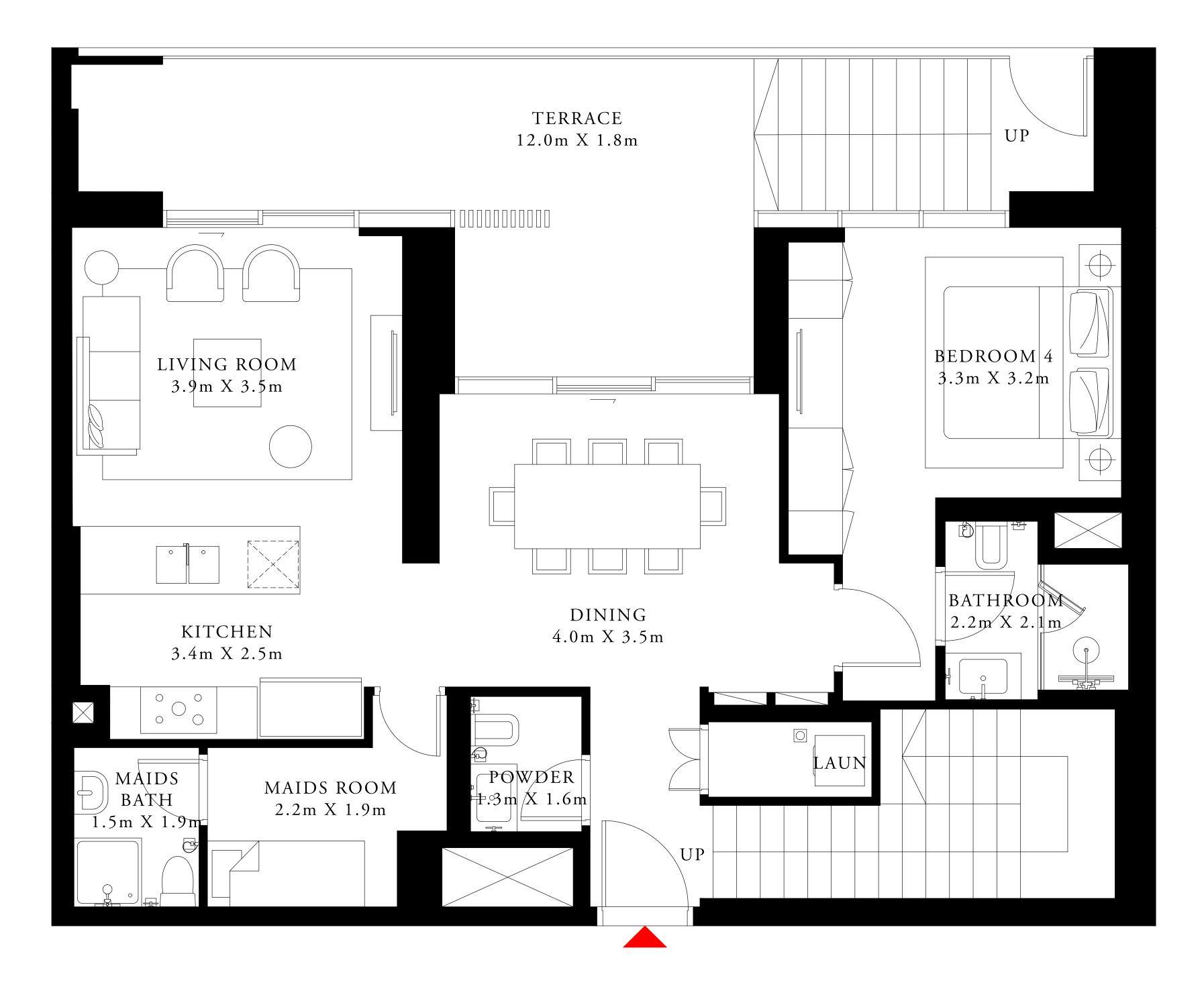
191.77 SQ.M.

44.30 SQ.M.

236.07 SQ.M.

KEY SECTION





LOWER LEVEL





BEACH ISLE

VILLAS

3 BEDROOM VILLA 2

	GROUND LEVEL		UNIT G07
	SUITE AREA	1626.10 SQ.I	FT.
TERRACE / BALCONY Area		318.93 SQ.F	Τ.
	TOTAL AREA	1945.03 SQ.I	FT.

GROUND LEVEL	UNIT G09

SUITE AREA	1625.78 SQ.FT.	
TERRACE / BALCONY Area	318.93 SQ.FT.	
TOTAL AREA	1944.71 SQ.FT.	

KEY PLAN



FLOOR PLAN 1. All dimensions are in imperial and metric, and measured from finish to finish excluding construction tolerances. 2. All materials, dimensions, and drawings are approximate only. 3. Information is subject to change without notice, at developer's absolute discretion. 4. Actual area may vary from the stated area. 5. Drawings not to scale. 6. All images used are for illustrative purposes only and do not represent the actual size, features, specifications, fittings, and furnishings. 7. The developer reserves the right to make revisions / alterations, at it's absolute discretion, without any liability whatsoever.

151.07 SQ.M.

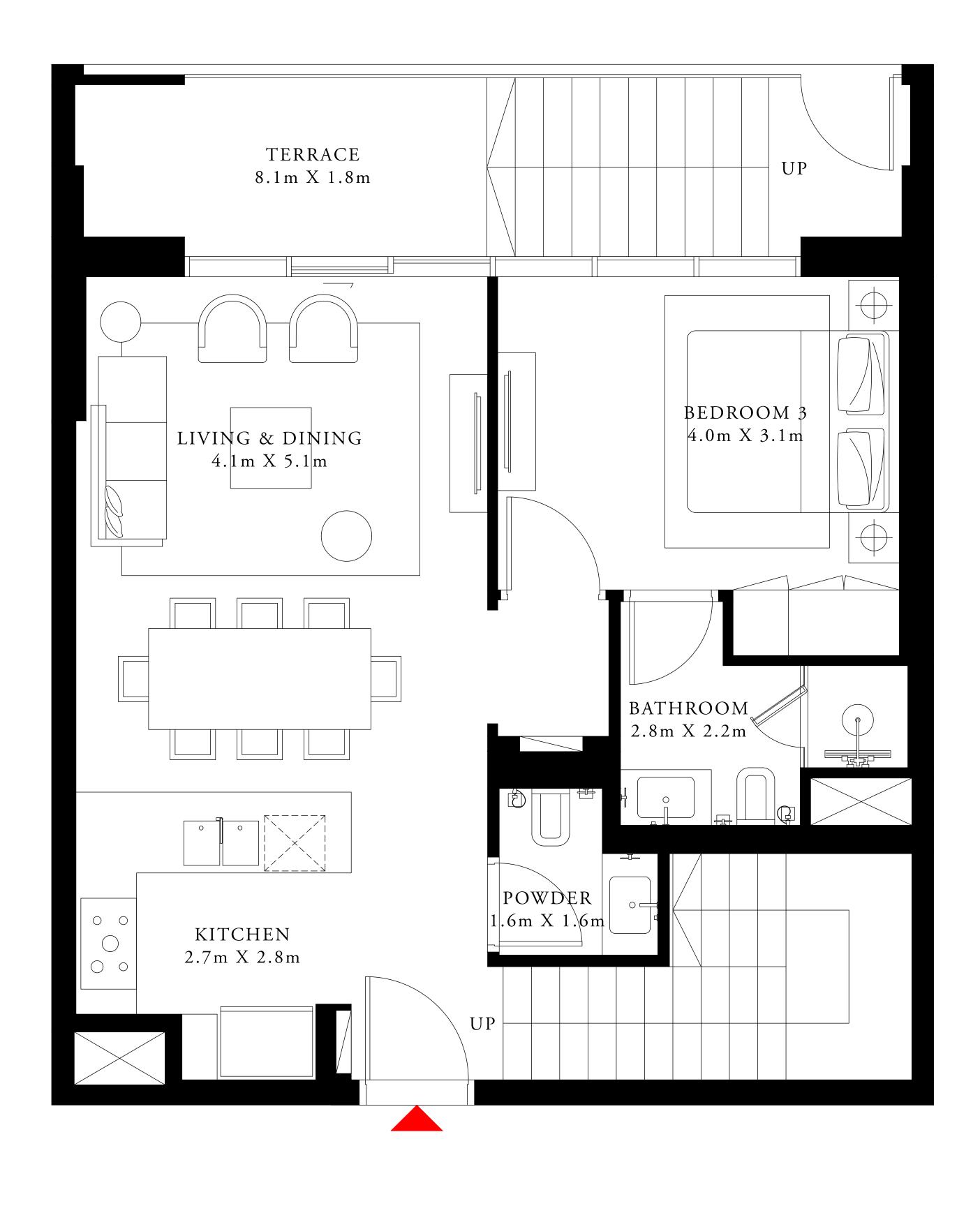
29.63 SQ.M.

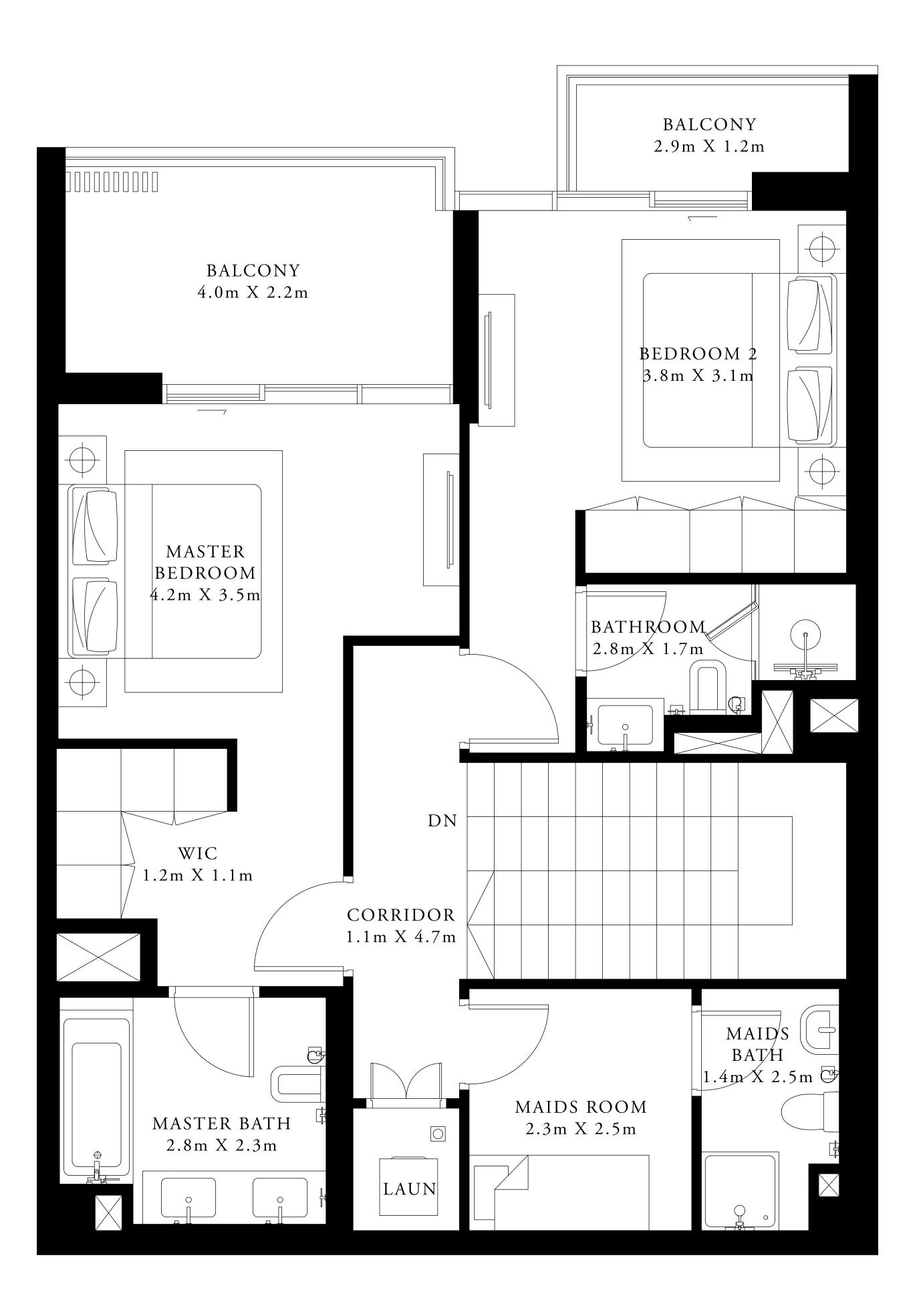
180.70 SQ.M.

151.04 SQ.M.

29.63 SQ.M.

180.67 SQ.M.





LOWER LEVEL

UPPER LEVEL



BEACH ISLE

VILLAS

3 BEDROOM VILLA 3

GROUND LEVEL

UNIT G08

1627.18 SQ.FT. SUITE AREA TERRACE / BALCONY 319.15 SQ.FT. AREA

TOTAL AREA

1946.33 SQ.FT.

KEY PLAN

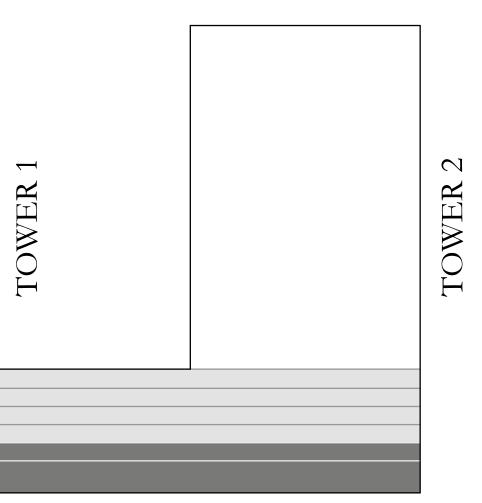
01 02 TOWER 1 TOWER 2 Ν

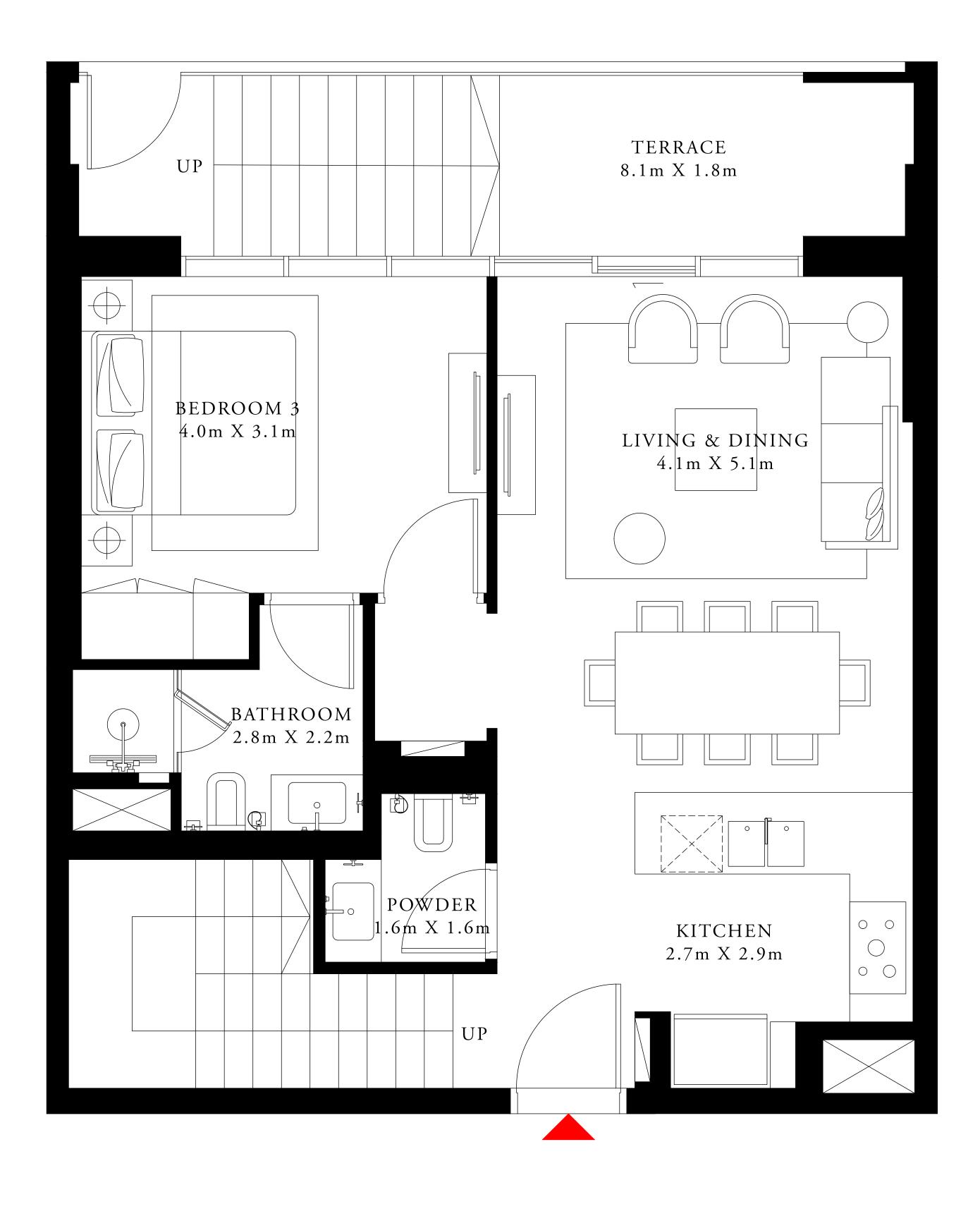
FLOOR PLAN 1. All dimensions are in imperial and metric, and measured from finish to finish excluding construction tolerances. 2. All materials, dimensions, and drawings are approximate only. 3. Information is subject to change without notice, at developer's absolute discretion. 4. Actual area may vary from the stated area. 5. Drawings not to scale. 6. All images used are for illustrative purposes only and do not represent the actual size, features, specifications, fittings, and furnishings. 7. The developer reserves the right to make revisions / alterations, at it's absolute discretion, without any liability whatsoever.

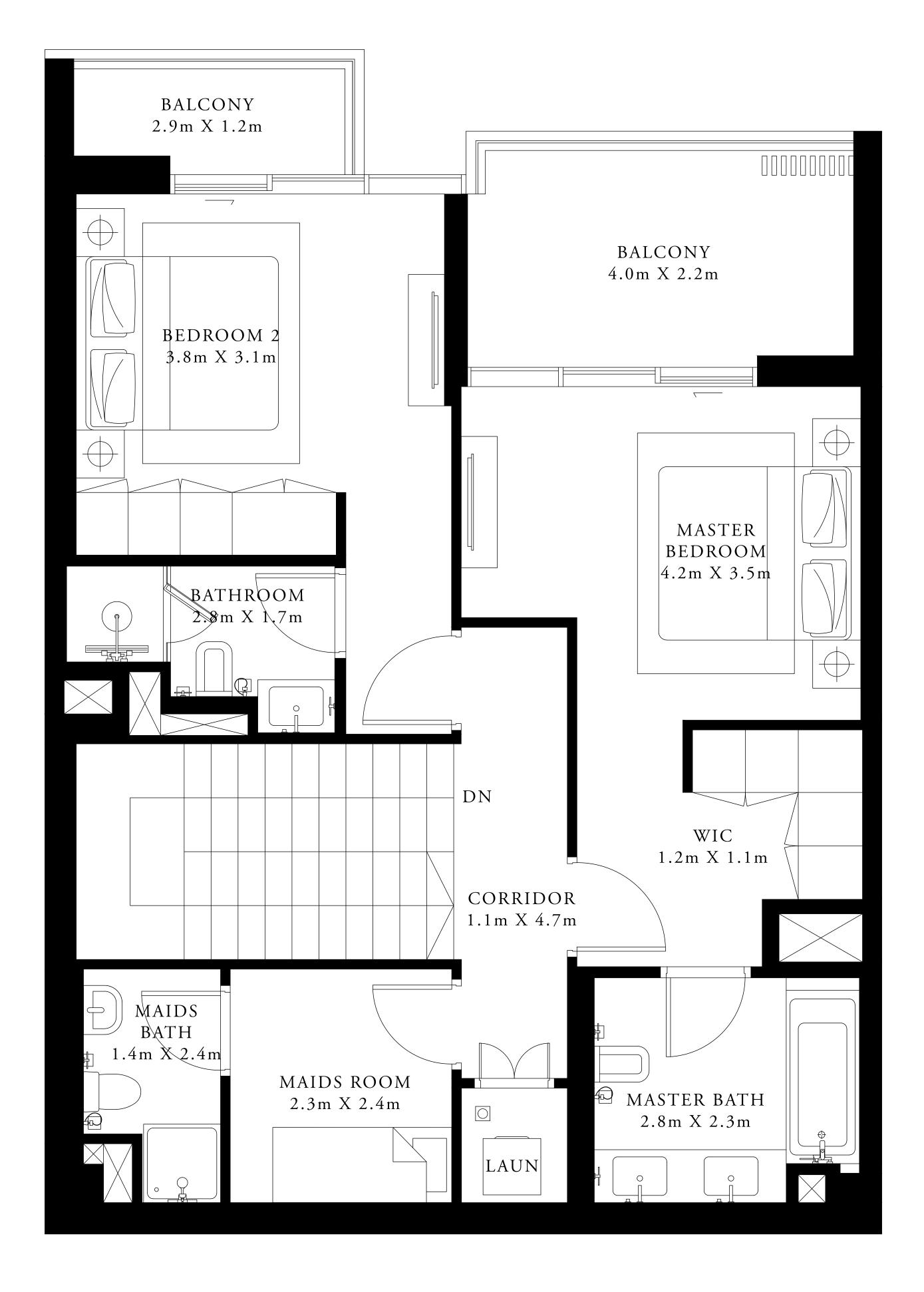
151.17 SQ.M.

29.65 SQ.M.

180.82 SQ.M.







LOWER LEVEL

UPPER LEVEL



BEACH ISLE

VILLAS

3 BEDROOM VILLA 3A

GROUND LEVEL

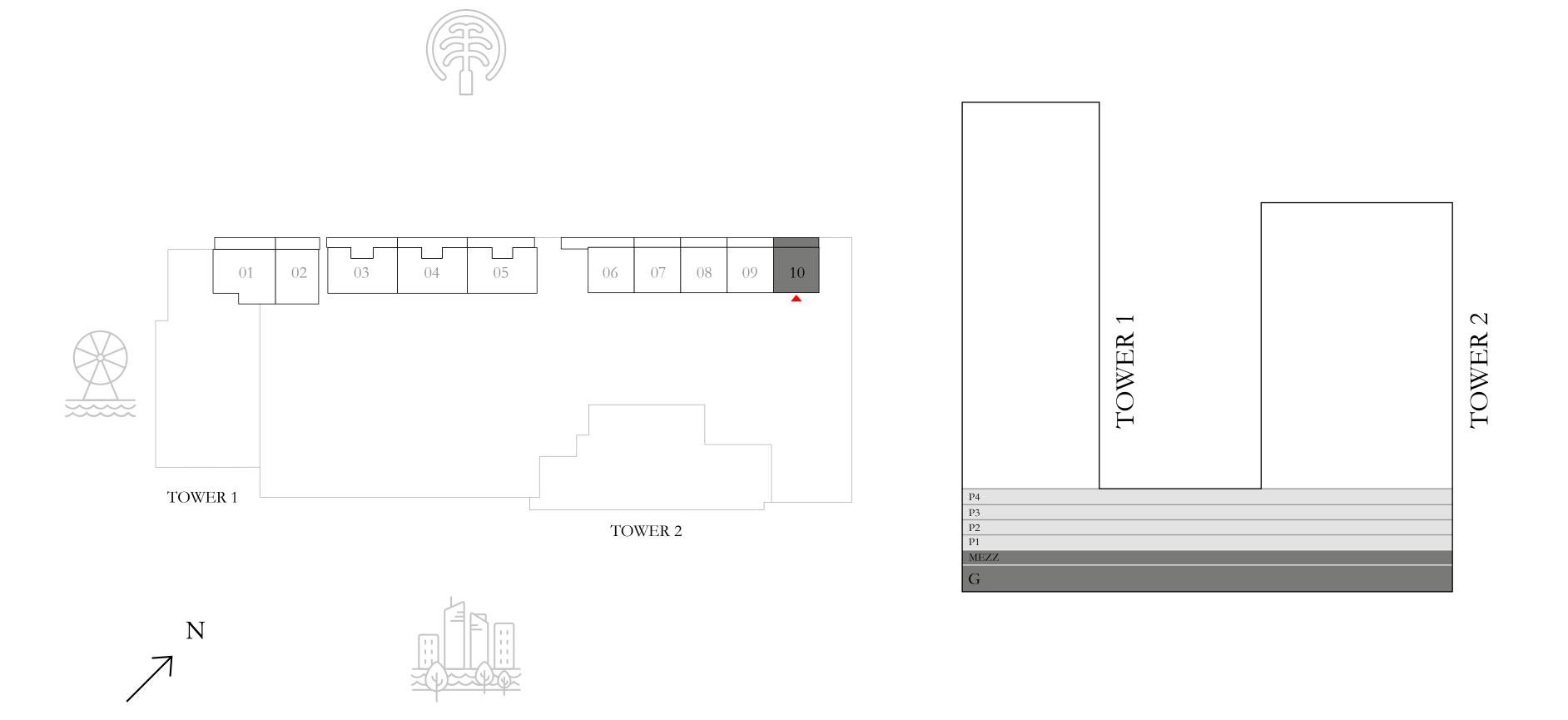
UNIT G10

1592.20 SQ.FT. SUITE AREA TERRACE / BALCONY 315.27 SQ.FT. AREA

TOTAL AREA

1907.47 SQ.FT.

KEY PLAN

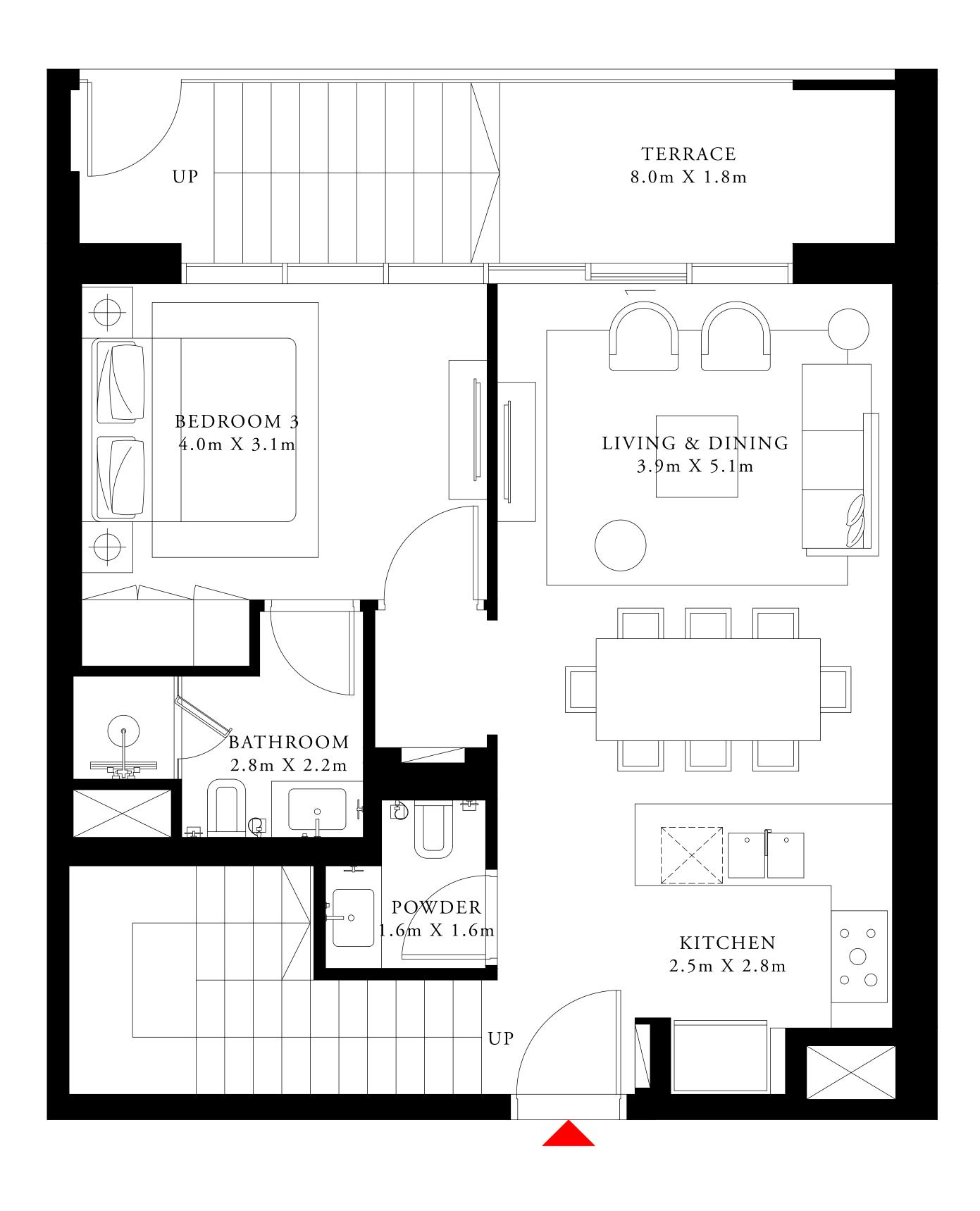


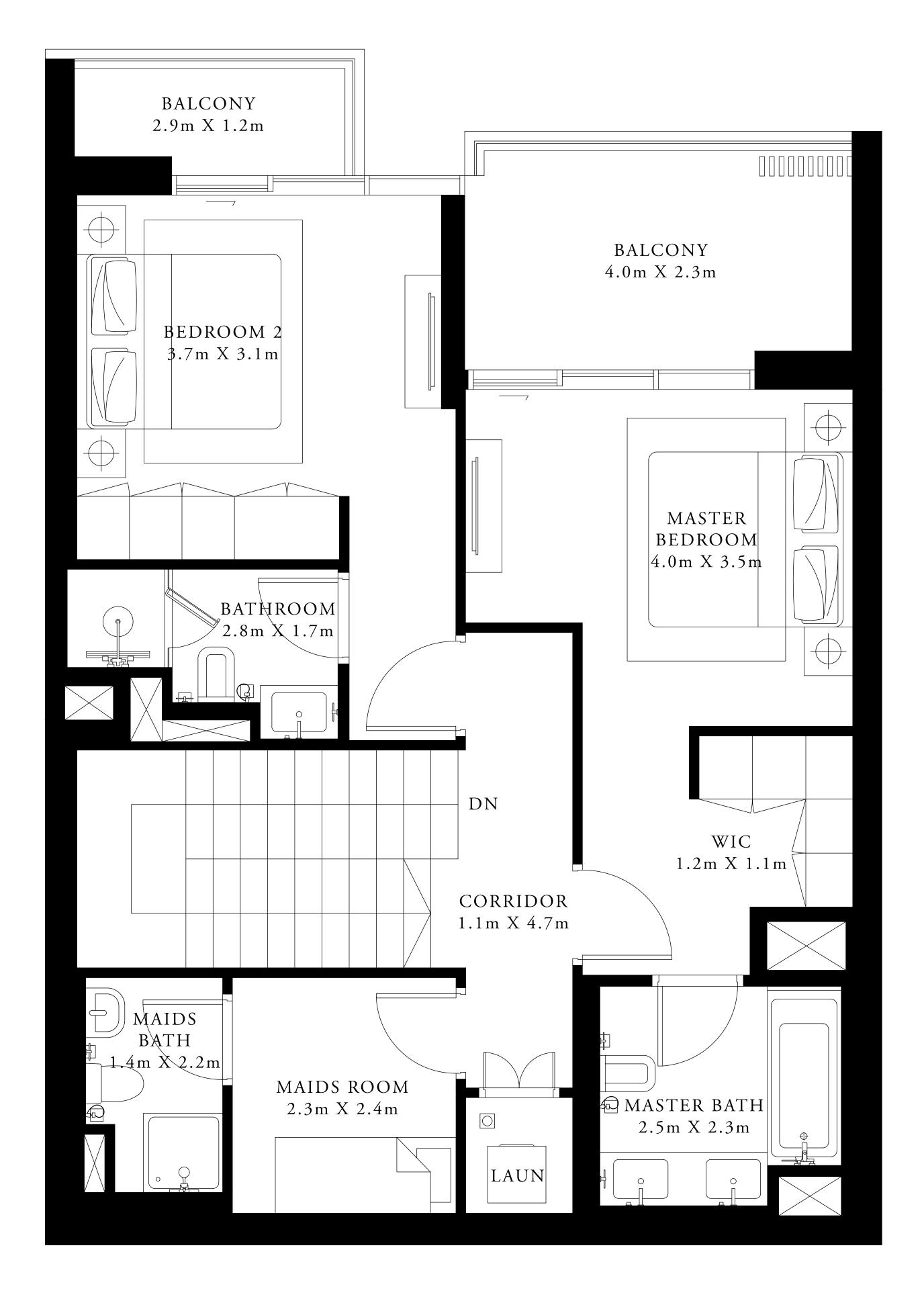
FLOOR PLAN 1. All dimensions are in imperial and metric, and measured from finish to finish excluding construction tolerances. 2. All materials, dimensions, and drawings are approximate only. 3. Information is subject to change without notice, at developer's absolute discretion. 4. Actual area may vary from the stated area. 5. Drawings not to scale. 6. All images used are for illustrative purposes only and do not represent the actual size, features, specifications, fittings, and furnishings. 7. The developer reserves the right to make revisions / alterations, at it's absolute discretion, without any liability whatsoever.

147.92 SQ.M.

29.29 SQ.M.

177.21 SQ.M.





LOWER LEVEL

UPPER LEVEL

